الجمهورية الجزائرية الديمقراطية الشعبية

وزارة التعليم العالي و البحث العلمي

Université Ferhat Abbas Sétif 1

Faculté des Sciences de la Nature et de la Vie



جامعة فرحات عباس سطيف1 كلية علوم الطبيعة و الحياة

Department of agronomic sciences

N°:...../SNV/2021

THESIS

Presented by

BELKASMI Farida

For the fulfillment of the requirements for the degree of

DOCTORATE OF SCIENCE

Special filed: Animal production

TOPIC

Modeling of reproduction, growth and productivity performances of sheep farming in the semi-arid region of Algeria : *Case study of "Yehia Ben Aichouche farm"*

Presented publically in June 17,2021

Jury

President	MEBARKIYA A	MCA, Univ FA, Sétif 1
Supervisor	MADANI T	Pr, Univ FA, Sétif 1
Examiners	DJENIDI R	Pr, Univ Bordj Bou Arreridj
	SLIMANI A	Pr, Univ El Taref
	KADI S.A	Pr, Univ Mouloud Maameri, Tizi Ouzou
Guest	GOETSCH A	Pr, Univ Langston-Oklahoma, USA

2020-2021

ACKNOWLEDGEMENTS

To my supervisor,

Mr MADANI Toufik

Professor at UFA-Setif

Laboratory for the Valorization of Natural Biological Resources (L.V.R.B.N.) Who had give me the honor and the pleasure of accepting the direction of this thesis. For his time, his availability and his advice. May he find here the expression of my sincere thanks

To Mr. MEBARKIA Ammar

Professor at UFA Setif To have accepted the presidency of the thesis jury Respectful tributes

To the entire thesis jury :

Mr DJENIDI Reda

Professor at Med El Bachir El Ibrahimi University, BBA Mr. SLIMANI Ali,

Professor at the University of Taref

Mr. KADI Si Ammar

Professor at Mouloud Maameri University, Tizi Ouzou to have accepted to examine this work

Warm thanks

To GOETSCH Arthur

professor at Langston University, Oklahoma-USA To have accepted the invitation

To MOUFFOK Charafedine,

for his guidance and his invaluable help, I hope that he finds here the expression of my gratitude.

To my dear friend and brother SEMARA Lounis

To BAALI Faiza

I would also like to thank the director of the pilot farm "Yehia Ben Aichouche" and all the staff for their kindness and their help.

May all those who assisted me in carrying out this work find here the expression of my gratitude

I dedicate this work to my mother

CONTENTS

List of abbreviations	i
List of figures	i
List of tables	ii
INTRODUCTION	1
REVIEW OF LITTERATURE	
Chapter 1. Sheep production in Algeria	
1.1. Current context of the sheep industry	
I.2. Problems encountered by the sector	. (
Chapter 2. Production performances of the Ouled Djellal breed and analysis of	
their variability	
2.1. Reproductive performances	8
2.1.1. Factors affecting reproductive performances	:
A. The season	1
B. The physiological status	
C. The nutritional or body condition	(
D. The breed	. (
E. The age of ewes	
2.2. Growth performances	1
2.2.1. Weight and average daily gain	. 1
2.2.2. Lambs mortality rate	1
2.2.3. Factors affecting lambs' growth	1
A. The season	. 1
B. Body condition	. 1
C. The race	. 1
D. Age and parity	1
E. Maternel behaviour	1
F. Birth weight	1
G. Litter size	. 1
H. Sexe	. 1
2.3. Ewes milk performances (Colostrum)	1

2.3.1. Definition and importance of colostrum	
2.3.2. Colostrum' composition	
A. Nutriments	
1. Protein	
2. Fat	
3.Carbohydrate	
B. Vitamins, minerals and oligo elements	
C. Components with immunological role	
1. Immunoglobulins (Ig)	
2. Cells	
D. Other components of colostrum	
2.3.3. Factors of variation in colostrum quality	
2.3.3.1. Intrinsic Factors	
A. Species and race	19
B. Age and parity of mothers	
C. Body condition of ewes	21
D. Sanitary statue of ewes	
E. Birth weight	
F. Sex	
G. Litter size	
2.3.3.2. Extrinsic factors	
H. Time of colostrum intake	23
I. The season	
2.3.4. Effect of colostrum on growth performances	
A. Effect colostrum' quality on growth (poids et GMQ)	
B. Effect colostrum' quality on mortality rate	
Chapter 3: Sheep production and climate change	
3.1. General informtaion	
3.2. Effects of global warming on livestock	
3.3. Strategies for adapting to climate chang	
3.4. Possible solutions to the constraints of the sector	
3.5. Importance and reliability	
3.6. Body condition monitoring for better sheep performance	

3.6.1. Reproduction	29
3.6.2. Growth	30
4. The problem	31

PRACTICAL PART

Chapter 1: Live weight and lipomobilization dynamics: impact on birth weight of Ouled Djellal lambs breed

Abstract	32
1. INTRODUCTION	33
2. MATERIAL AND METHODS	34
2. 1. Experimental Design	34
2.2. Statistical Analysis	34
3. RESULTS AND DISCUSSION	35
3.1. Body condition dynamic and live weight of ewes	35
3.2. Factors affecting body condition dynamic	36
3.2.1. Effect of Season on body condition dynamic	37
3.2.2. Effect of Parity and age of ewes on body condition dynamic	38
3.2.3. Effect of Sex and litter size of the offspring on body condition dynamic	39
3.3. Relationship between body condition dynamic, live weight of ewe and their lambs born weight.	40
4. CONCLUSION	44
References	44
Chapter 2 : : Effect of the mobilization of body reserves of ewes on their	
reproductive performances and on the growth of lambs in a low-input breeding	
system in the semi-arid region of Algeria	
Abstract	50
1. INTRODUCTION	51
2. MATERIAL AND METHODS	51
3. RESULTATS AND DISCUSSION	52
3.1. Profile of body condition evolution of ewes	52
3.2. Effect of body condition on reproductive performance	53
3.3. Effect of body condition on individual fertility	54
3.4. Effect of body condition on growth performance	56
4. CONCLUSION	59

REFERENCES	
Chapter 3 : Application of dynamic models for the growth modeling of Oueld	
Djellal lambs: analysis of some variation factors	
Abstract	
1.INTRODUCTION	
2. MATERIAL AND METHODS	
2.1. Animal material	
2.2. The tested growth models	•
2.3. Evaluation of models' goodness of fit	
3. RESULTS	
3.1. General shape of the growth curve of Ouled Djellal lambs	
3.2. Estimated parameters of five growth models by sex of lambs	
3.3. Variability of parameters according to factors relating to lambs, ewes and	
environment	
3.3.1. Effect of lambs' birth weight	
3.3.2. Effect of body condition of ewes at parturition	
3.3.3. Effect of lambs' birth Season	
3.4. Evaluation of goodness of fit of used models	•
3.5. Comparison of models	•
4. DISCUSSION	
5. CONCLUSION	
REFRENCES	
Chapter 4: Biochemical, physical and immunological properties of Ouled Djella	ıl
ewes' colostrum: variation factors and plunged effect on the growth and viabili	ţy
of lambs	
Abstract	
1. INTRODUCTION	
2. MATERIAL AND METHODS	
2.1. Description of the study region	••
2.2. Animals and experimental treatments	
2.3. Colostrums collection and analysis	
2.3.1. Biochemical analysis	
2.3.2. Physicochemical analysis	

2.3.3. Immunological analysis	87
2.4. Statistical analysis	88
3. RESULTS AND DISCUSSION	88
3.1. Properties of Ouled Djellal ewes' Colostrum	88
3.2. Factors affecting Ouled Djellal colostrums' quality	93
3.2.1. Animal factors affecting Ouled Djellal colostrum' quality	93
3.2.2. Environmental Factors affecting Ouled Djellal colostrum' quality	99
3.3. Effect of colostrum quality on lambs performances	101
3.3.1. Colostrum Quality	101
3.3.2. Colostrum quality effect on growth and mortality	103
4. CONCLUSION	106
REFERENCES	108
GENERAL CONCLUSION	117
REFERENCES OF LITTERATURE REVIEW	120

LIST OF ABREVIATIONS

ALB	Albumin
BBA	Bordj Bou Arreridj
BC	Body condition
BCS	Body condition score
BW	Birth weight
Ca	Calcium
CN AnGR	Commission nationale: animal genetic resources
d	difference
DM	Dry matter
F	Female
FAOSTAT	Food and Agriculture Organization of the United Nations
FSH	Folliculo-stimuling Hormone
g	gram
g/d	Gram per day
GGT	Gamma glutamyl-transférase
GH	Growth hormon
Glu	Glucose
GnRH	Gonadotrophines releasing Hormone
GREDAAL	Groupe de recherches et d'études pour le développement durable
h	hour
Ig G	Immunoglobulines G
Κ	Pottasium
Kg	Kilogram
kg/year/habitant	Kilogram per year par habitant
LBW	Lambs birth weight
LDH	Lactate dehydrogenase
LH	Luteinizing hormone
LSD	Least significant difference
LW	Live weight
m	meter
Μ	Male

MB	Maternal behaviour
min	minute
Mg	Magnesium
ng/mL	nanogram/milliliter
ng.mL-1	Nanogram/ mililitre -1
GLM	General Linear Model
Моу	Mean
μL	microliter
Nbre	Number
ONS	Office National of Statistics
Р	Phosphorus
р	Threshold signification
PAL	Phosphatase alcaline
SE	Standard Error
SD	Standard deviation
SPSS	Statistical package for social science
ТР	Total proteins
Trig	Triglycerides
IU	International Unit
IU/I	International Unit per liter
UNOTEC	Union Ovine Technique
\mathbf{X}^2	Test Khi scare
%	Percentage
°C	Degree Celsius
° D	Dornic

LISTE DES FIGURES

Figure 1.1 :	Trends of body condition score (BCS) according to Ouled Djellal ewes' live weight (ELW) from breeding period, early-gestation, mid-gestation, late- gestation to lambing. BCS (5 points scale; Russel <i>et al</i> 1969) are presented as mean± SE
Figure 1.2 :	Seasonal patterns of body condition (mean± SE) according to ewes' live weight (LW) from breeding period, early-gestation, mid-gestation, late-gestation to lambing. BCS (5 points scale of Russel <i>et al.</i> , 1969)
Figure 1.3 :	Effect of age (A) and parity (B) on Ouled Djellal ewes' body condition score (BCS) trends, according to ewes' live weight (LW) from breeding period, early-gestation, mid-gestation, late-gestation to lambing. Results are presented as mean± SE
Figure 1.4 :	Effect of sex (A) and litter size (B) of lambs of Ouled Djellal ewes' body condition score (BCS) trends, according to ewes' live weight (LW) from breeding period, early-gestation, mid-gestation, late-gestation to lambing. Results are presented as mean± SE
Figure 2.1 :	Patterns of body condition (BC:NEC) of ewes according to their individual fertility
Figure 2.2:	Evolution of weight according to body condition (BC) at lambing (A) and total body condition (BC) (B)
Figure 2.3 :	Evolution of average daily gain (ADG) by body condition (BC) at lambing (A) and total body condition (BC) (B)
Figure 3.1 :	Evolution of weight and average daily gain of lambs by sex
Figure 3.2:	Lambs weight evolution according to their birth season (A), birth weight (B) and the body condition of their mothers BCS) (C)
Figure 3.3:	Models residuals by lambs' birth weight (A), body condition score of ewes at lambing BCS (B) and birth season (C)

Figure 3.4:	Comparison of growth curves (A) and residuals (B) as predicted by Gampertz and Logistic model for Ouled Djellal lambs	78
Figure 4.1:	Effect of colostrum' quality on average weight and daily gain evolution of Ouled	
	Djellal lambs at birth, 10 and 30 days of age; results are presented per season	
	(Colostrum had a significant effect on lambs growth (weight and average daily	
	gain) at P<0.05 only in spring, in autumn p>0.05	105

LIST OF TABLES

Table 1 :	Growth performance of male and female Ouled Djellal lambs from birth to weaning according to some authors (weight in kg \pm standard deviation).	11
Table 1.1 :	Pearson's correlation coefficients among ewes' Body condition score	
	(BCS), ewes' live weight (LW) and lambs birth weight	
	(LBW)	41
Table1.2:	X2 Independence test between lambs birth weight (LBW) and ewe's	
	body weight (LW) for all data and across fixed factors	43
Table 2.1:	Average body condition scores (BCS) of ewes by physiological stages during a production cycle (±standard deviation SD, standard error SE)	52
Table 2.2 :	Effect of body condition (BC) of ewes at breeding on flock' reproductive performances and individual fertility of Ouled Djellal ewes	57
Table 2.3:	Effect of body condition (BC) of ewes at parturition on lamb growth (weight/ADG). (± Standard deviation SD)	61
Table 3.1 :	Distribution of lambs monitored according to certain criteria linked to the lamb, ewes or environment.	65
Table 3.2:	Models' parameters according to the sex of lambs (SE)	69
Table 3.3 :	Models' parameters according to lambs' birth weight of by sex (SE)	70
Table 3.4:	Models' parameters according to ewes' body condition score (BCS) by sex (SE)	72
Table 3.5:	Models' parameters according to season of birth by sex (SE)	73
Table 3.6:	Models' goodness of fit using coefficient of determination (R2),	
	residual mean squares (MSE), the root of MSE (RMSE), absolute	
	mean error (MAE) bias and information criterion (AIC) for nonlinear	
	curves describing Ouled Djellal lambs' growth (male and female)	75
Table 4.1:	Variation of biochemical, immunological and physico-chemical	
	properties of first day ewes' colostrum (ALP: Alkaline Phosphatase,	
	GGT : γ-Glutamyl Transferase, LDH : Lactate Dehydrogenase Trig :	

Triglycérides, **Glu**: Glucose, **Mg** Magnesium **Ca**: Calcium, **P**: Phosphorus, **TP**: total protein, **ALB**: albumin **DM** : Dry matter, **IgG** : Immunoglobulin G) in Ouled Djellal sheep breed. Results are presented as mean± SE.

89

- Variability of biochemical, immunological and physico-chemical **Table 4.4:** properties of colostrum (ALP: Alkaline Phosphatase, GGT: γ -Glutamyl Transferase, **LDH**: Lactate Dehydrogenase Trig : Triglycérides, Glu: Glucose, Mg Magnesium Ca: Calcium, P: Phosphorus, TP: Total Protein, ALB: Albumin, DM : Dry matter, **IgG** : Immunoglobulin G) in Ouled Djellal ewes' colostrums according en environnemental factors (season and time of milking) results are presented as mean± SE..... 100 **Table 4.5:** TWOSTEP classification of colostrum quality in Autumn 102 **Table 4.6**: TWOSTEP classification of colostrums quality in Spring..... 102 Effect of ewes' colostrum quality on lambs' growth, weight and **Table 4.7:**

ملخص:

يعتبر التكيف مع الظروف الغذائية الصعبة في المناطق شبه الجافة من الجزائر ذوأهمية خاصة لتحسين أداء القطعان وإنتاجية المزارع الحيوانية. الأهداف من در استنا هي : أو لا فهم و تقييم التباين في أداء التكاثر، النمو وأداء إنتاج الألبان لأغنام سلالة أو لاد جلال ، ثم تحديد الأنماط العامة و نماذج للتباين في حالة جسم النعاج لفهم العلاقات بين الآليات الفسيولوجية لإدارة احتياطيات الجسم (EC) وأداء الحيوان. أجريت دراستنا في مزرعة "يحيى بن عيشوش" وضمت 696 نعجة و 737 حمل من سلالة أو لاد جلال. تم تقييم أداء تكاثر النعاج ونمو الحملان حتى الفطام إضافة إلى نوعية اللبأ في كل حالة. تم قياس حالة احتياطيات الجسم (EC) أثناء التكاثر ، والحمل ، وفتر ات الرضاعة كما تم تحديد: الموسم ، العمر ، معدل إنجاب النعاج وكذا الجنس ، وزن الحملان عند الولادة ووضع الولادة كعوامل اختلاف. أتاحت نتائجنا تقدير أداء إنتاج الحيوانات وأظهرت أن حالة الجسم (EC) تؤثر بشكل كبير على الخصوبة و القابلية للالقاح النعاج ونمو الحملان مع تحديد قيم العتبة (EC) عند التناسل و 2.5 عند الولادة) لتحسين القدرات. تؤثر احتياطيات الجسم(EC) في وقت التناسل على الحالة البدنية للنعاج طوال دورة الإنتاج ، وبالتالي فهو مؤشر جيد لفهم آلية تعبئة الدهون لدى النعاج أظهرت نتائجنا أيضًا وجود صلة بين الوزن الحي للنعاج و احتياطيات الجسم (EC)، تجعل من الممكن التنبؤ بوزن الحملان عند الولادة. أظهرت نتائجنا أن النماذج Gompertz و Logistique تمثل بشكل أفضل منحنيات النمو لأغنام أولاد جلال بينما تم استبعاد نماذج Verhulst و Mitcherlich و Monomolecular يمكن تحسين حيوية ونمو الحملان عن طريق استهلاك اللبأ ، وقد قيمت در استنا الصفات البيوكيميائية والمناعية والفيزيوكيميائية لنعاج أولاد جلال. يحتوي لبأ غنم أولاد جلال على مستويات عالية من اللاكتوز والدهون والجلوبولين المناعي'G ' مقارنة بقائمة المراجع. تتأثر جودته بعمر النعاج ، و احتياطيات الجسم (EC) و الموسم. تؤثر جودة اللبأ بشكل كبير على نمو الحملان حتى عمر 30 يومًا ، ولكنها لا تؤثر على معدل الوفيات الذي يمكن تقليله وفقًا لنتائجنا ، عن طريق تناول الحملان اللبأ الأكثر ثراءً بعناصر الطاقة عوضا عن اللبأ الثري بالبروتينات . يتطلب تعزيز قطاع الأغنام في الجزائر حلولاً تتكيف مع أنظمة الإنتاج لدينا والتي تخضع بشكل متزايد لتأثيرات تغير المناخ . سيكون من الأفضل وضع مخطط اختيار وراثي للنعاج المرنة ذات القدرة على إدارة سلوك التغذية لمساعدتنا على تسييرا لإطعام بشكل ناجع من جهة، وضمان أفضل مستويات أداء و إنتاج مستدام من جهة أخرى.

الكلمات المفتاحية: التكيف، أولاد جلال، النعاج، الحملان، الأداء، التكاثر، النمو، اللبا، احتياطات الجسم

Résumé

L'adaptation des ovins aux conditions d'alimentation difficiles dans les régions semi-arides de l'Algérie revêt un intérêt particulier pour l'amélioration des performances des troupeaux et de la productivité des exploitations d'élevage. Les objectifs de notre étude sont: premièrement, de comprendre et d'évaluer la variabilité des performances de reproduction, de croissance et les performances laitières des ovins de race Oued Djellal, ensuite déterminer les schémas généraux et les modèles de variation de l'état corporel (EC) des brebis, pour enfin, comprendre les relations entre les mécanismes physiologiques de la gestion des réserves et les performances des animaux. Notre étude a été réalisée dans une ferme commerciale 'Yehia Ben Aichouche' en zone semi aride et a porté sur 696 brebis et 737 agneaux de race Ouled Djellal. Pour ces lots, les performances de reproduction des brebis et la croissance des agneaux jusqu'au sevrage ainsi que la qualité du colostrum ont été évaluées, l'EC a été mesuré pendant la reproduction, l'agnelage et la période de lactation. Nous avons déterminé: la saison, l'âge, la parité des brebis et le sexe, le poids à la naissance et le mode de naissance des agneaux comme facteurs de variation. Nos résultats ont permis d'estimer les performances de production des animaux et ont montré que l'EC agit significativement sur la fertilité et la fécondité des brebis et la croissance des agneaux avec la détermination de valeurs seuils (2.75 au moment de la lutte et 2.5 au moment de la mise bas) pour de meilleures performances. L'EC au moment de la lutte influence l'état d'embonpoint des brebis le long du cycle de production, et constitue donc un bon indicateur des mécanismes de la lipomobilisation des brebis. Nos résultats ont montré, également, une liaison entre le poids vif des mères et leurs EC, et qui permet de prédire le poids à la naissance des agneaux. Nos résultats obtenus ont indiqué que le modèle Gompertz et le modèle Logistique représentent mieux les courbes de croissance des agneaux Ouled Djellal alors que les modèles Verhulst, Mitcherlich et Monomoléculaire ont été exclus. La viabilité et la croissance des agneaux peuvent être améliorées en consommant du colostrum. Notre étude a évalué les qualités biochimiques, immunologiques et physico-chimiques du colostrum des brebis. Ce dernier présente des teneurs élevées en lactose, matière grasse et immunoglobuline G par rapport à la bibliographie. Sa qualité est affectée par l'âge des brebis leurs EC et la saison. La qualité du colostrum affecte significativement la croissance des agneaux jusqu'à 30 jours d'âge, mais n'influence pas le taux de mortalité qui peut être minimisé, selon nos résultats, par la consommation des agneaux d'un colostrum plus énergétique que protéique. Le renforcement de la filière ovine en Algérie nécessite des solutions adaptées à nos systèmes de production de plus en plus soumis aux effets des changements climatiques. Il serait judicieux de mettre un plan de sélection des brebis résilientes pour nous aider à mieux gérer la conduite alimentaire d'un côté, et à assurer de meilleures performances et des niveaux de production soutenus de l'autre.

Mots clés : Adaptation, Ouled Djellal, brebis, agneaux, performances, reproduction, croissance, colostrum, état corporel (EC).

Abstract

Adapting to the difficult feed conditions in semi-arid regions of Algeria has particular interest for improving animal performances and livestock breeding productivity. The objectives of our study are, first, to understand and assess the variability of reproduction, growth and dairy performances of Ouled Djellal sheep, then set up the general patterns and models of variation of ewes' body condition (BC), for finally, understand the relationship between physiological mechanisms of management of body reserves and animal performances. Our study was carried out in a commercial farm 'Yehia Ben Aichouche' in the semi-arid region, and involved 696 ewes and 737 lambs of Ouled Djellal sheep breeds. For these pens, the reproduction performances of the ewes and growth of lambs until weaning as well as colostrum quality were evaluated; (BC) was measured during reproduction, lambing, lactation periods. We determined: season, age, parity of ewes and sex, birth weight and little size of lambs as variation factors. Our results allowed us to estimate the animals' production performances and showed that the body condition (BC) affects significantly fertility and fecundity of ewes and growth of lambs with the determination of limit values (2.75 at breeding and 2.5 at lambing) for enhanced performances. Body condition (BC) at breeding influenced the nutritional status of ewes throughout the entire production cycle, and is therefore a good indicator of the lipomobilization mechanism of ewes. Achieved results also allowed us to find an association between ewes' live weight and theirs body condition score (BC), and makes possible to predict lambs' birth weight. Our results showed that Gompertz and Logistics models represented the best the growth curves of Ouled Djellal lambs, while the Verhulst, Mitcherlich and Monomolecular models were excluded. Viability and growth of lambs can be improved by consuming colostrum. Our study evaluated the biochemical, immunological and physicochemical qualities of Ouled Djellal ewes' colostrum, which had high levels of lactose, fat and immunoglobulin G compared to the bibliography. Its quality is affected by age of the ewes, theirs (BC) and season. The quality of colostrum significantly affected the growth of lambs up to 30 days of age, but didn't influenced the mortality rate which can be minimized, according to our results, by consuming of a more energetic colostrum than protein one. The strengthening of the sheep sector in Algeria requires adapted solutions to our production systems increasingly subject to climate changes effects. It would be preferable to set up a selecting program of resilient ewes to help us better manage feeding on one side and ensure the best performances and sustained production levels on the other.

Key words: Adaptation, Ouled Djellal, ewes, lambs, performance, reproduction, growth, colostrum, body condition (BC).

INTRODUCTION

Introduction

INTRODUCTION

Sheep farming systems in the semi-arid cereal-growing regions of Algeria are 'low input' agropastoral systems. They are based on the valorization of cereal crop co-products and on spontaneous annual vegetation of natural pastures and rangelands; sheep farming, together with the farming of other ruminants, are the only ones able to valorize all of this type of resources, which are available on a rather large territory, constituting 9% of the total surface of the country (FAO, 2015). Animal feeding in these systems is often poorly controlled, the amount of feed ingested is unknown and nutritional plans suffer from low resources (Boudebza et al., 2016); this induces weight losses affecting the performance of the animals and, subsequently, their productivity and farm profitability. However, despite these difficulties, animals manage to maintain acceptable and fairly constant production levels by showing exceptional adaptive capacities and exceptional reserve management mechanisms (Moula, 2018).

Adaptation to under nutrition in the case of our extensive livestock systems is of particular interest for the sustainability and development of production systems (**Blanc et al., 2006**), so its improvement implies increasing the efficiency of feed use and understanding the management mechanisms of animals under environmental constraints. However, ration quality and feed intake are often unknown. As an alternative, there are several techniques that can be tools to measure the nutritional status of animals, such as the measurement of the body condition (BC) or body condition scoring (BCS); it is an indirect method of measuring reserves, reliable and highly responsive (**Abdel-Mageed, 2011**), it is used to estimate the nutritional status of ewes (**Atti and Ben Hammouda, 2004**) and assess its change over time.

Several authors have shown that a good management of body reserves at different periods of the production cycle is a fundamental element for obtaining good performance (**Pryce et al., 2001**; **Oikonomou et al., 2008**; **Ólafsdóttir., 2012**; **Dawod et al., 2014**; **Corner-Thomas et al., 2015**; **Stefańska et al., 2016**; **Stadnik et al., 2017**; **Widiyono et al., 2020**). More specifically, in sheep, the measurement of BC is commonly used (**Morel et al., 2016**) considering its effect: on the reproductive performance of ewes (**Al-Sabbagh et al., 2016**; **Kenyon et al., 2004**a; **Caldeira et al., 2007** and **Oldham et al., 2011**), on their dairy performances (**Banchero et al., 2006**), on birth weight of newborns (**Sezenler et al., 2011**), lamb growth (**Kenyon et al., 2004b**), on viability (**Steinheim et al., 2008**), and even on ram performance (**Oujagir et al., 2011**). Combining BC with weight gains, at the time of breeding

(Staykova et al., 2013) or at other periods of the production cycle (Karakus and Atmaca, 2016) allows for a better indication of the nutritional status of animals.

BCS is also an indicator for animal health according to **Berry et al.** (2007); **Manzoor et al.** (2018) and allows for an assessment of the ability to cope with external stressors and survival in nutritionally restricted environments (Ollion et al., 2016).

In the context of the scarcity and variability of food resources as well as the difficult climatic conditions that characterize our sheep farming systems in semi-arid region, the modalities of accumulation of reserves and their mobilization in ewes are proving to be a determinant element of flock performance and productivity of livestock farms. The BC measurement tool would be recommended with the fundamental objective of establishing feeding strategies with practical recommendations based on limit scores related to each phase of the production cycle (**Gibon, 1981; Bocquier et al., 1988; Frutos, 1997 and Calavas et al., 1998**) to guarantee the sustainability of the production systems in question.

From this global context, our objectives are:

- To determine the global evolutions and the patterns of variation of the BC of Ouled Djellal sheep in the Algerian semi-arid region.

- To understand the mechanisms of its action on the reproductive, growth and dairy performances of animals.

- To study the sources of variability of the BCS of the animals.

Our intention is to initiate the production of knowledge on the characteristics of the most efficient BC management profiles of ewes in our current breeding systems. We seek to better understand the types of animals that best adapt to our difficult breeding conditions and also manage to produce acceptable performances to be able, later, to better valorize them through selection schemes that allow them to be integrated into the framework of more resilient production systems, adapted to the available resources and capable of improving the productivity of the breeding operations.

To meet these objectives, we had to set up long-term individual monitoring of animals, which was spread over the period of four production campaigns.

2

Introduction

The content of our research presented in the following document consists of two main parts:

The first part, which concerns the bibliographical review, is made up of three chapters concerning respectively: the general context of the sheep sector in Algeria, the performances of reproduction and growth of the Ouled Djellal breed, as well as the dairy performances (colostrum) of the ewes. This part relates to the determination of the retained parameters, followed by a description of their variation factors and, finally, the effect of the climatic reheating on the ovine breeding, and to finish, to present the general problematic of this work

The second part reviews the results obtained and the discussion; it is organized in four chapters. The first one concerns the study of the birth weight of Ouled Djellal lambs and the influence of live weight and lipo-mobilization of their mothers. In this chapter, we sought to identify the relationships between weight and body condition of ewes and then examine the hypothesis that the relationship between ewe weight, lipo-mobilization and lamb birth weight can help us determine when technical control interventions should be located to improve growth performance.

The second chapter deals with the effect of body reserves mobilization on ewe breeding and lambs growth performances in the 'low input' system of the Algerian semi-arid region; this part aims at studying the factors affecting the mobilization of body reserves and their impact on production performances, in order to finally draw practical recommendations on the threshold scores to be respected at each phase of a production cycle in order to optimize the productivity of breeds.

The third chapter proposes a dynamic modeling approach that aims to present a method of calibration of the growth of Ouled Djellal lambs through the evaluation of some common growth models, proposing their validation by analyzing the results obtained in a commercial farm in a semi-arid zone.

The fourth chapter concerns the dairy performance of Ouled Djellal ewes, more precisely, the performance of colostrum, a product largely involved in the determination of the survival and growth of lambs. This chapter seeks to identify, for the first time, the biochemical, immunological and physico-chemical quality of colostrum of Ouled Djellal ewes; it has double objectives, first to study its variability according to some fixed factors, and second to study its effect on the growth and mortality of lambs. The development of this knowledge can

be useful to improve the growth and minimize the mortality rates of lambs, with a better control of the productivity of the farms thereafter.

The work is finalized by a conclusion presenting a synthesis of all the results obtained and recommendations on the research and development plan.

REVIEW OF LITERATURE

Chapter1. Sheep production in Algeria

1.1. Current context of the sheep industry

Sheep in Algeria is the most responded livestock species, with a total of 28.4 million heads (FAOSTAT, 2019), endowed with a high genetic variability with nine identified native breeds (*Ouled-Djellal, D'man, Hamra, Rembi, Taâdmit, Sidaoun, Tazegzawt, Berber and Barbarine*) to which are added several other local populations that remain unknown (Laoun *et al.*, 2015). This species shows a strong capacity to adapt to our harsh environmental conditions (Gaouar, 2015) based on resilience, prolificacy and high production potential (Djaout *et al.*, 2017). The main regions of sheep farming are: the steppe which hosts more than 80% of the sheep flock (Yabrir *et al.*, 2015, Habdaoui and Senoussi, 2016) and the high cereal plains. Sheep is also installed in mountainous regions and even in oasis.

The "Ouled Djellal" is the most dominant sheep breed in Algeria, constituting 63% of the national flock according to **Boucif** *et al.* (2007); Lafri *et al.* (2014). The preference that farmers give to this breed is related to its conformation and its strong production performance (**Belabdi** *et al.*, 2019), it has the reputation of being the most productive meat breed in Algeria (Harkat *et al.*, 2015).

In addition to its socio-economic contribution and its ritual, cultural and religious place among the population, the most important role of sheep farming in Algeria remains its contribution to the development of food resources in poor and difficult areas to produce the meat most appreciated by consumers. Sheep is the major source of red meat, providing more than 50% of national production (**Kardjadj and Luka, 2016**), which represents 10 to 15% of the agricultural gross domestic product (**Moula, 2018**).

Sheep farms in Algeria are mostly extensive; the feed is based on pasture, fallow land and stubble with a supplementation often variable according to several parameters (region, flock size, orientation of the farm ...). According to **Chemmam** *et al* (2009), the nutritional values of pastures are characterized by a great seasonal variation, linked in turn to the variability of the climate that characterizes the arid zone according to **Aidoud** (1997), which affects the abundance and distribution of pastoral species.

1.2. Problems encountered by the sector

In Algeria, sheep farming is the first pillar of red meat production (**Mebirouk-Boudechiche** *et al.*, **2014**). However, the production does not meet the needs of the population in red meat and the authorities resort to imports to meet the needs of the market, especially in periods of high demand (Ramadhan and religious holidays). Algeria imports each year almost 40,000 tons of frozen meat (**Chikhi and Bencherif, 2016**), fresh meat, in addition to live animals mainly cattle (**ONS, 2014**); the imported frozen meat comes mainly from Brazil, India and Sudan. However, sheep meat remains an expensive food for about 70% of the population (**Chikhi and Benchrif, 2016**) with an average consumption of only 10.5 to 12 kg/year/inhabitant (**Alary and Boutonnet, 2006**).

The development of sheep production in Algeria does not find its full development, comparing it to the sheep sectors of neighboring countries and countries of the Mediterranean basin (**Zoubeidi** *et al.*, **2016**). This antithetical situation indicates that the sheep sector in Algeria is facing difficulties on several levels (health, genetic, logistical and organizational), according to **Moula (2018**). The origin of the situation comes from a set of constraints including:

- Poor control of feeding and breeding practices due to the abundance of traditional livestock management.
- The close link between sheep production and climate: the dominant extensive management style is strongly linked to climatic conditions (rainfall), which affect sales prices and production costs and (periodically) influence investment decisions and management methods for feeding systems (Alary and Boutonnet, 2006).
- The instability of food and live animal prices (**Hadbaoui and Senoussi, 2016**), which undergo very remarkable variations with little intervention from the authorities.
- The lack of slaughter and meat marketing infrastructure (Sadoud, 2017).
- The low level of supervision of the sector and the disengagement of the state, which gives more interest to the cattle-milk sector to the detriment of the sheep sector characterized by an inadequate professional organization (**Zoubeidi** *et al.*, **2016**).
- The structuring of the offer according to the socio-religious events, but also the emergence of the large surfaces with the development of a new type of retail sale (Alary and Boutonnet, 2006).

In spite of the multiplicity and the variability of the problems which led to the critical situation of the sheep sector in Algeria, we estimate that a deep work of analysis and diagnosis of this one is necessary.

In meat sheep farming, the profitability of livestock operations is essentially based on the efficiency of reproduction and the speed of growth of lambs, hence the interest of the following chapter.

Chapter2. Production performances of the Ouled Djellal breed and analysis of their variability

2.1. Reproductive performances

Reproduction is one of the main elements of productivity on sheep farms, and is assessed on three parameters. First, the ability of ewes to be pregnant and produce lambs, which is fertility, second the reproductive capacity of the ewes/flock or fecundity, and the ability to produce a high number of offspring, which is prolificacy.

The reproductive management of sheep flocks in Algeria is characterized by a no controlled breeding, an early age at breeding and a non-seasonal distribution of lambing (Gani and Niar, 2020) due to a continuous sexual activity almost throughout the year in Ouled Djellal ewes noted by Niar *et al.* (2001) in the West, Benyounes and Lamarni (2013a) in the North and Adnane *et al.* (2018) in the Center of the country. What is explained according to these authors by the low sensitivity of local breeds to photoperiod, they considered it as a useful ability for a better management of livestock. This is generalized even in very difficult climatic conditions according to the results of Gani and Niar (2019) who recorded in Ouled Djellal ewes raised in southern Algeria an ability to reproduce throughout the year.

Several studies have focused on the evaluation of reproductive performances and their variations in local sheep breeds, indicating an important potential of the latter. All studies agree that the Ouled Djellal breed has good reproductive performances in pastoral systems: **Dekhili (2002)** (fecundity 107% and prolificacy 108%), **Benyounes** *et al.* (2013a) (98.9% fertility, 102% fecundity, 108% prolificacy), **Gani and Niar (2020)** (91.69% fertility, 110.51% prolificacy and 14.35% mortality rate) and **Makhlouf et** *al.* (2020) (78% fertility, 92% fecundity and 117% prolificacy).

2.1.1. Factors affecting reproductive performances

Variability in reproductive performances can be caused by several factors.

A. The season

This is one of the factors that have the most impact, especially in the presence of extensive breeding conditions. Fertility is maximum during the breeding season and decreases during the short period of seasonal estrus (**Dekhili, 2010**); the season also affects the

fecundity rate (Lamrani *et al.*, 2008; Safsaf and Thlidjane, 2010) and prolificity (Beckers, 2003 and Dekhilli, 2010) in sheep. The best fecundity rates are obtained during spring breeding with a rate of 87% compared to autumn breeding 78.57% (Belkasmi, 2012), because in general, climatic changes affect the metabolism of animals (Deghnouche *et al.*, 2011), but also the food resources; Skipor *et al.* (2012) indicates that the concentrations of gonadotropic hormones (FSH, LH) are significantly higher during short days.

B. The physiological status

As well as seasonal anoestrus, postpartum anoestrus indicates the importance of considering the physiological state of the ewes for good reproductive performances. Postpartum anoestrus is due to the action of prolactin, which allows the maintenance of lactation and blocks the secretion of gonadal-pituitary hormones and thus the resumption of reproductive cycles (Lucien *et al.*, 2005), its intensity is closely related to the ewes' overweight status (Benyounes *et al.*, 2013a).

C. The nutritional or body condition

The nutritional status or BC of ewes affects reproductive performances by influencing ovarian activity and the duration of seasonal anoestrus, which influences fertility (**Benyounes** *and* **Lamrani, 2013b**). As BCS at breeding increases, fertility and prolificacy improve according to **Taherti and Kaidi** (2016). The authors had shown that ewes with BCS at lambing greater or equal to 3 achieved fertility rates of 100% and prolificacy of 130%, compared to 76% and 100% respectively for those with BCS less than 3.

D. The race

Several authors (**Ricordeau** *et al.*, 1976; **Rege** *et al.*, 2000; **Gaskins** *et al.*, 2005) have shown that breed has a significant effect on reproductive performances, with differences found between purebred and crossbred ewes.

E. The age of ewes

Theriez *et al* (1971); Forrest and Bichard (1974); Fahmy (1990); Notter (2000); Zoukekang (2007); Gardner *et al* (2007); Webb *et al* (2010); Aliyari *et al* (2012) have shown an improvement in reproductive performances with age to peak at 5-6 and at 7 years of age, and then decline beyond that.

Dekhili (2004) had shown the effect of age on the performances of the Ouled Djellal ewe, he explained that adult ewes take up the ovarian activity more easily than young ewes because

of a better management of body conditions. **Belkasmi (2012)** indicated that in the Ouled Djellal breed, the fecundity rate increases progressively until the age of 4 years and then decreases slowly as the animals get older; a superiority was also recorded in multiparous (96.5%, 121%, 125%) compared to primiparous (86.6%, 85%, 100%) in relation to the rate of fertility, fecundity and prolificacy respectively.

2.2. Growth performances

2.2.1. Weight and average daily gain

Growth performances are usually established in observation devices or individual control protocols. Weights of animals are taken at different times (0, 10, 20 and 30 days, and then every month until weaning). The average daily gain (ADG) is calculated from the weight and indicates the average growth rate expressed in g/d for given periods. Growth performances allows, notably, the identification, control and optimization of herd performances, it allows, according to **Jean- Charles (2015)**, to know the genetic values of the herds and to conduct selection programs thereafter.

The Ouled Djellal breed has very suitable performances according to **Zidane** *et al.* (2015). Several authors have contributed to study the growth performance of lambs in Algeria; the results, for the Ouled Djellal breed, are illustrated in the following table.

References	Weight at birth (kg)		Weight at 30 days (kg)		Weight at 60 days (kg)		Weight at 90 days (kg)	
	М	F	М	F	М	F	М	F
Bousbaa and Lachi (1992)	4.09	3.74	9.55	8.78	13.95	12.67	-	
Dekhili and Mahnane (2004)	3.73±0.73		9.70±0.77		13±0.45		17.80±0.42	
Daghnouche <i>et al</i> (2011)	4.19		6.04	8.44			18.	30
Bendiab and Dekhili (2012)	3.85	3.70	9.38	8.90	16.32	15.65	20.42	19.83
Belkasmi (2012)	3.68±0.98		8.24±1.72		12.76±3.71		16.91±4.69	
Boubekeur (2014)	2.72	2.63	7.6	6 .84	-	-	18.1	15.56
Chemmam <i>et al.</i> (2014)	4.6±0.83	4.4±0.8	11.01±2.4	10.31±1.9	-	-	20.5±4.8	18.6±3.4
Boussena <i>et al.</i> (2013)	4. 87±0.29		7.86±0.37		14.11±0.6		22.07±0.94	
Djellal <i>et al</i> (2015)	5.54±0.11		9.89±0.40		15.5±0.48		20.02±0.59	
Merghem <i>et al</i> (2018)	3.51		9.24		12.91		16.10	
Baa <i>et al .</i> (2020)	4.27	4.06	9.74	9.39	20.7	20.6	25.2	24.9

Table 1: Growth performance of male and female Ouled Djellal lambs from birth to weaning according to some authors (weight in $kg \pm standard$ deviation)

2.2.2. Lamb mortality rate

The mortality rate is considered as one of the determining factors of the productivity of flocks, it is equal to the number of dead lambs on the total number of born lambs. This rate must be less than 10% according to **Dudouet** (**2003**). For the Ouled Djellal breed it is 14.75% according to **Benyounes** *et al.* (**2013 b**) and 23.5% according to **Douh** *et al.* (**2019**).

According to **Boubekeur et al (2019)**, mortality between birth and weaning was estimated at 10.3% with a high concentration of losses during the first 10 days of age. The effect of season was highlighted as mortality was significantly higher in summer (13.3%) compared to spring (9.4%), autumn (7.8%) and winter (8%).

2.2.3. Factors affecting lambs' growth

Several factors can cause variation in lambs' growth performances:

A. The season

The change of season creates variability in the availability and nutritional characteristics of pastures.

- *Autumn lambing* allows ewes to arrive in better condition at lambing despite losses during lactation. The period of reserve bill coincides with the high supply of pasture resources on spring pasture and grain harvest residues. Similarly, finishing lambs on grass can be beneficial for their growth after weaning.

- *Spring lambing* allows ewes to produce lambs with a higher weaning weight. However, the lambs are put to grass at the end of the grazing period, which can be restrictive for their growth (**Chemmam** *et al.*, 2009).

Season significantly influences lambs' birth weight (Boubekeur *et al.*, 2019). Dekhili and Mahnane (2004) noted that Ouled Djellal lambs born during the summer and autumn seasons are heavier than lambs born during other seasons. Djellal *et al.* (2015) added that lambs born in autumn tend to have higher birth weights than those born in spring. However, spring-born lambs show faster growth; this is due to the ability of Ouled Djellal' breed to compensate for stunted growth, if the animals are under favorable rearing conditions.

B. Body condition

The effect of ewes' BC on the growth performances of their lambs has been shown by Aliyari *et al.* (2012); Jalilain and Moeini (2013). They report high birth weight of lambs from ewes with BCS equal to 3 at breeding period. According to Zoukekang (2007); Boudebza (2015) ewes that are fatter in mid- and late-gestation give heavier lambs at birth.

Results of Cholet (2017) indicate that the leanest ewes had complications at parturition and gave birth to lambs that were significantly less heavy, less active at 5 minutes of life, and less independent at suckling. Very thin ewes at lambing produced significantly less milk than ewes in better condition.

C. The race

The breed influences the growth performances of lambs (**El Fadili, 2002**). In 2004 **El Fadili** shows, further, that the breed of the rams affects fattening performance and carcass characteristics and affects very significantly lambs growth up to 90 days of age. **Chikhi and**

Boujenane (2005) showed that the use of rams of pure breeds allows producing lambs with good quality of slaughter and improving sheep meat production.

These variations between breeds are mainly due to factors related to the genetic variability between them and the difference between the regions they occupy.

D. Age and parity

In Ouled Djellal breed, **Dekhili and Mahnane (2004)** showed the significant effect of age and parity of ewes on birth weight and weaning weight of lambs. According to the authors, lambs from adult and multiparous ewes are heavier (+0.8 kg and +3.2 kg respectively at birth and at weaning) than lambs from hogget and primiparous ewes. Similarly, **Karfel** *et al* (2005) found that birth weights at 30 days, 90 days and 135 days were influenced by the age; lambs from adult ewes are heavier than those from young ewes. According to **Chniter** *et al.* (2014) lambs born to 1-2 year old ewes had the poorest growth performances (p<0.05) compared to lambs born to older ewes (>2years), the best performances were observed in ewes aged of 6 years, after that a decrease was observed.

The low birth weight of lambs from young ewes is mainly due to the fact that the ewes are still growing during gestation and must share nutrients between their own needs and those of the fetus (**Inyangala** *et al.*, **1992**).

E. Maternal behavior

According to the work of **Johnson and Everitt** (**2001**), a massive release of hormones occurs in ewes at the end of gestation and during parturition, these hormones result in the establishment of maternal behavior (MB).

The MB develops from a mutual bond between mother and young under the influence of hormonal and peripheral somato-sensory stimulation (Nowak and Poindron, 2016) during late gestation and during distension of the cervix and vagina during parturition (Xavier and Anthony, 2014). However, the predominant sensory modalities vary between species. According to Allouche *et al.* (2011) the majority of Ouled Djellal ewes (75%) show a good or average MB overall, the risk of mortality related to maternal behavior is 4 times higher for lambs of primiparous females than for lambs of multiparous females (Lecrivain and Ganeau, 1988).

Madani *et al* (2013) also showed that MB has a significant effect on lamb mortality at 10 days (p<0.05), 30 days and weaning (p<0.01) and an increase in growth is observed

at 10 days and 30 days in lambs from ewes with good and average MB compared to other lambs, the latter have less chance to suckle and a delayed ingestion of colostrum (**Xavier and Anthony, 2014**), which can sometimes be fatal.

F. Birth weight

This is an important parameter that has a considerable effect on subsequent lamb growth. Its variation is due to the genotype of the lamb, the quality of diet of the mothers in' late gestation or to the increase of prolificacy (**Khaldi, 1973**; **Villete and Thierez, 1981** and **Ben Kirane** *et al.*, **1990**).

Several studies have evaluated the birth weights of Ouled Djellal lambs, (Madani, 1987; Bousbaa and Lachi, 1992; Dekhili and Mahnane, 2004; Dehimi, 2005; Bendiab and Dekhili, 2012 and Boussena *et al.*, 2013), the average weight of lambs varies from 3 to 4.5 kg according to authors.

Heavy lambs at birth will have better growth, according to **Belaid** (**1986**), they have more strength and become less exhausted in search of suckling. These lambs have better weight and ADG development profiles compared to lean lambs at birth from birth to weaning (**Belkasmi**, **2012**). **Dekhili** (**2003**) mentioned that birth weight has a highly significant effect (p<0.001) on weaning rate which increases proportionally with birth weight.

G. Litter size

Lamb growth varies considerably with litter size. Single born lambs have a higher birth weight compared to double born lambs, this difference is due to the competition phenomenon of doubles during fetal life and during the suckling period (Fraysse and Guitard, 1992). Bendiab and Dekhili (2012) reported that litter size has a significant effect on Ouled Djellal lambs' growth; single born lambs are heavier than doubles at different ages, the average weights of single lambs are 4.04 kg at birth, 10.02 kg at 30 days, 14.07 kg at 60 days, and 17.5 kg at 90 days, against, 3.5 kg at birth, 8.24 kg at 30 days, 11.7 kg at 60 days and 14.82 kg at 90 days for the doubles. According to Merdef and Madani (2015) single born lambs have a slight weight superiority (0.87 kg) compared to double born lambs; this is due to the compensatory growth effect. Ewes with multiple births produce more milk, but the surplus quantity is not sufficient to compensate for the increased needs. This lower growth rate of multiple lambs is reduced when the lambs approach 90 days of age, which is explained by compensatory growth during the post-weaning period (Analla *et al.*, 1997).

H. Sex

Lamb growth varies by sex (**Theriez** *et al.*, **1991**), with the superiority of males over females explained by sex-linked genes, conformational differences (neck muscles, head bones, overall

skeleton), and in particular the gradual advancement of the digestive organs of males (Bendiab and Dekhili, 2012).

The sex of newborns has a highly significant effect (p<0.001) on the recorded weights of Ouled Djellal lambs according to **Dekhili (2003)**. **Boubekeur** *et al* (**2014**) had also noticed that males are heavier than females; they weigh on average 2.72 kg at birth, 7.6 kg at 30 days and 18.1 kg at 90 days, while females weigh respectively 2.63kg, 6.84 kg and 15.56 kg. For the ADG, the superiority was 27g between 10 and 30 days, 40g between 30 and 90 days and 190g in males compared to females.

2.3. Ewe's milk performance (Colostrum)

2.3.1. Definition and importance of colostrum

Colostrum is a thick, viscous, yellow, nutrient-rich fluid (Uruakpa *et al.*, 2002) on which newborns depend immediately after birth (Ahmad *et al.*, 2000). Colostrum plays an important role in immunity, thermoregulation and stimulation of gastrointestinal tract function and development (Davis and Drackley, 1998; Blum and Hammon, 2000; Rooke and Bland, 2002; Le Dividich *et al.*, 2005; Keskin *et al.*, 2007). Some authors have even shown its influence on future lamb performance such as Sawyer *et al.* (1977); McGuire *et al.* (1983); Bekele *et al.* (1992); Ahmad *et al.* (2000); Christley *et al.* (2003); Seo *et al.* (2018). In addition, colostrum has remarkable musculoskeletal repair and growth capabilities (Uruakpa, 2002).

Colostrum is defined as milk produced within 36 hours postpartum by **Pakkanen and Aalto** (1997) or within 48 hours postpartum by **Playford** *et al* (2000). Extracted by suckling or milking, it must be provided in sufficient quantity and quality within the first few hours of life otherwise the newborn is at risk of failing passive immune transfer resulting in increased morbidity and mortality (Jacques, 2012). Inadequate intake affects the mortality rate even until weaning according to Nuntapaitoon *et al.* (2020). Because of this, several researchers have suggested standards to minimize these risks; for cattle, McGuirk and Collins (2004) recommended a minimum of 3 to 4 liters of colostrum consumption. Chigerwe *et al* (2008) added that a limit of 150g to 200g of IgG within 2 hours of birth is essential, but Zwierzchowski *et al* (2020) limited the minimum IgG level to 50g/l. For sheep, Bentley (2018) suggested that colostrum intake for lambs should be about 10% of their body weight.

Low colostrum intake results an insufficient level of immunity, which will increase susceptibility to digestive and respiratory tract infections according to **Donovan** *et al.* (1998),

and delayed colostrum feeding will result in lower plasma levels of total protein, globulin up to 30 days of age and growth factors up to 7 days of age (**Zanker, 2001**).

Mortality or poor growth causes significant economic losses to farms and significantly reduces profitability (**Raboisson** *et al.*, **2016**).

2.3.2. Colostrum' composition

Colostrum is a very complex food, rich in nutrients (proteins, peptides, carbohydrates, lipids, vitamins and minerals) as well as many biologically active substances such as components with an immunological role (Leukocytes, Immunoglobulins A, D, E, G, M and Cytokines) growth factors (Growth Hormone GH, Insulin and Insulinlike Growth Factors IGF-I, Epidermalgrowth Factor EGF, Transforming Growth Factor TGF A, TGF B) and non-specific antimicrobial factors (Lysozyme, Lactoferrin and Lactoperoxidase) (Foley and Otterby, 1978; Lavoie *et al.*, 1989; Kehoe *et al.*, 2007; Główka *et al.*, 2019).

Colostrum is essentially characterized by the rapid evolution of its composition, especially proteins, lipids, minerals and vitamins, which decrease in concentration over time and finally settle below the milk standards.

In general, **Kracmar** *et al.* (2005) found that colostrum contains large amounts of dry matter (DM). The DM level decreases from 20-25% to 18-20% during the first 24 hours (**Klobasa** *et al.*, 1987) due to a drop in protein concentrations. However, this does not affect energy, which remains relatively constant on the first postpartum day (Seerley *et al.*, 1978; Coffey *et al.*, 1982; Noblet and Etienne, 1986; Migdal, 1991; Newcomb *et al.*, 1991; Le Dividich *et al.*, 1994b).

A. Nutrients

1. Protein

The proteins in colostrum are mainly represented by immunoglobulins (45%), casein (34%) and albumin (6%) (Foley and Otterby, 1978). This richness in proteins lowers the pH to 6.4 and gives colostrum a high buffering capacity (Quigley *et al.*, 2000). Other proteins have been identified in colostrum, such as opioid peptides, which are believed to increase the bond between the newborn and the mother. Bombesin, which has a trophic effect on the intestine and stimulates gastrin secretion, and neurotensin, which also has a trophic effect on the intestine intestine, are also found in colostrum. These proteins had a role in regulation of new born metabolism (Maillard, 2006).

According to the bibliography the protein content in colostrum is 6% to 20% (**Dubreuil** *et al.*, 2005; Goran, 2010; Alves *et al.*, 2015; Kumar *et al.*, 2017; Kesseler *et al.*, 2019). The large discrepancy is primarily related to the time of intake (Le Dividich *et al.*, 1994a). However, differences have been noted between races.

2. Fat

Fat provides the primary source of energy for the newborn. Fat concentration in colostrum is higher than that of milk according to **Kehoe** *et al.* (2007); Morrill *et al.* (2012). In sheep, several authors have determined the colostrum' fat content including Alves *et al.* (2015) (7.43%), Ahmadi *et al.* (2016) (8.21%), Kumar *et al.* (2017) (7.70% and 7.10% for Mapura and Marwari sheep breeds, respectively), and Kesseler *et al.* (2019) (7.44%, 6.93%, 6.47%, 8.05%, 4.04%, 4.74% 11.24%, 10.42% for Merino land, Valais black nose, grey horn moor, Swiss Charolais, Lacaune, Eastern Freissan milk, German black-headed sheep and Swiss Mortain black brown sheep breed respectively). The average triglyceride content is 0.50 g/l according to Ndoutamia *and* Ganda (2005). For cows Abd El-fattah *et al* (2012) had recorded a fat rate of 8.04% in Holstein which decreases to 3.9% after 5 days.

3. Carbohydrate

Carbohydrate is an important component of colostrum, primarily lactose (Kehoe *et al.*, 2007). It is the main component of colostrum and milk and plays an important role in thermoregulation (Morell *et al.*, 1995). Lactose content in colostrum can serve as a good predictor of growth parameters in young according to Szyndler-Nędza *et al.* (2020). Lactose content in ovine colostrum was found to be 2.7% according to Mangin (2002), 4.11% according to Alves *et al.* (2015), 3.23% according to Ahmadi *et al.* (2016), 2% according to Zarei *et al.* (2017), 4.30% according to Kumar *et al.* (2017), and 2.79% according to Belanche *et al.* (2019) and this was found in 24-hour colostrum. A lower concentration was noticed in cattle and goats (Kesseler *et al.*, 2019).

Concerning glucose, its dosage is less common than lactose; its concentration according to **Brugère** *et al.* (2002) has been estimated at 0.42 - 0.76 g/l.

B. Vitamins, minerals and oligo elements

In colostrum, vitamin levels, including β -carotene and fat-soluble vitamins (A, D, and E) are five to ten times higher than in milk (**Kincaid and Cronrath, 1992**). Work by **Foley and Otterby** (1978) and **Kehoe and colleagues** (2007) report high concentrations of some vitamins in colostrum, such as thiamine, riboflavin, and niacin as well as folic acid, and cyanocobalamin.

Minerals are divided into major elements (calcium, phosphorus, potassium, sodium, magnesium and sulfur) and oligo-elements, such as zinc, manganese, copper, selenium, cobalt and iodine. In colostrum, minerals are two to five times more concentrated than in milk (Mathieu, 1985).

According to **Kráčmar** *et al.* (2005) colostral concentrations of magnesium (Mg), calcium (Ca), and phosphorus (P) increase after parturition and then gradually decrease afterwards (Goran *et al.*, 2010).

C. Components with immunological role

1. Immunoglobulins (Ig)

IgG represents the major part of colostral proteins and confers to neonates not only local immunity against gastrointestinal pathogens (Serieys, 1993; Contrepois, 1996) but also systemic immunity against septicemic and infectious agents (Gartioux, 2003). The IgG level represents 90% of colostral immunoglobulins (Levieux, 1984) but after 72 hours IgG decreases at the expense of IgA (Klobasa *et al.*, 1987). Ovine colostrum is richer in IgG compared to bovine and goats' colostrum (Caja *et al.*, 2006; Furman-Fratczak *et al.*, 2011; Zwierzchowski, 2020), in addition, its concentration is known to vary even between sheep breeds (Dwyer and Morgan, 2006; Alves *et al.*, 2015; Hernandez- Castellano *et al.*, 2016), they are between 40 and 120g/l according to Al Sabagh *et al.* (1995); Tabatabaei *et al.* (2013); Alves *et al.* (2015); Kessler *et al.* (2019).

2. Cells

Colostrum contains many living cells, mainly leukocytes including macrophages (40% to 50%), B and T lymphocytes (23%), neutrophils (38%) (**Reber** *et al.*, 2008; Maillard and Guin, 2013) and secretory epithelial cells. The role of colostral living cells in the immune defense of the newborn would likely be passive (**Rainard and Riollet**, 2006).

D. Other components of colostrum

1. Enzymes

Colostrum is more concentrated in enzymes than milk. The high concentrations of enzymes in colostrum may be related to higher liver activity in the face of high metabolic demands (**Hoedemaker** *et al.*, **2004**) of parturition and early lactation.

2. Hormones and cytokines

Colostrum is rich in prolactin (152 ng.mL-1), progesterone (2.6 ng.mL-1) and estrogens, cortisol (4.4 ng.mL-1) and thyroxine. It also contains insulin (4.02-34.4 ng.mL-1) and insulin-

like growth factors (IGF-I: 100-2000 ng.mL-1), in concentrations 100 times higher than in serum (**Levieux, 1999; Gauthier** *et al.*, **2006**). Other cytokines have been identified (e.g. Transforming Growth Factor: TGF: TGF A= 10-50 ng.mL-1 ; TGF B= 150-1150 ng.mL-1) (Serieys *et al.*, **1993 ; Maillard, 2006 ; Gauthier** *et al.*, **2006**).

2.3.3. Factors of variation in colostrum quality

In ruminants, colostrum composition changes quite rapidly over time. The quality of colostrum is influenced by several factors such as the volume of colostrum produced, breed/species, age of the mother, number of parities, health status, weight and sex of the newborn, mode of birth, season...etc.

A number of factors that may affect colostrum quality have been identified and classified into intrinsic and extrinsic factors.

2.3.3.1. Intrinsic factors

A. Species and race

A large variability in colostrum composition between species has been found (Hadji Panayiotou, 1995). Ewe colostrum contains more total solids, crude protein, fat, and lactose than that of goat colostrum (Keskin *et al.*, 2007). Ahmadi *et al.* (2016) found different total lipid contents between sheep, cattle and goat colostrum, the highest content was found in ewes, less in cows, and the lowest content in goats. However, Abdou *et al.* (2012) found that cow colostrum is less rich in nutrients (lipid and lactose) than that of sow, ewe, and goat.

Kesseler (2019) showed the differences between the compositions in (fat, lactose, protein, IgG) between ovine and caprine colostrums marking the superiority of ovine colostrum quality. **Silim** *et al* (1990) linked these differences to the placental structure consisting of several layers, the number of which differs between species.

Differences in colostrum quality are found within the same species showing the important effect of breed on colostrum quality. Immunological quality differs between cattle breeds: 65.5g/l in Polish 'Holstein-Friesian' (Furman-Frątczak *et al.*, 2011), 35.8 g/l in 'prim' Holstein' (Zarei *et al.*, 2017) and 77.2 g/l in 'Swiss Holstein' (Zwierzchowski *et al.*, 2020).

According to Gulliksen *et al.* (2008); Zhang *et al.* (2009) and Kumar *et al.* (2017), breed significantly affects the chemical and immunological composition of ovine colostrum. Gilbert et *al.* (1988) found a large influence of breed on the immunological quality of

colostrum for 6 sheep breeds with IgG levels of 80, 64, 67, 72, and 69 g/l for Polypay, Rambouillet, Targhee, Columbia, Finnish Landrace, and Finn Crosses respectively.

The quality of colostrum also changes depending on the breed; **Patisson and Thomas** (2004) noted that lambs born to beef breeds may be at greater risk of hypothermia and infectious diseases than lambs born to dairy breeds, similarly in cattle. According to **Maillard** (2006) this appears to be related to the higher colostrum production in dairy breeds compared to suckler breeds. However, **Tyler** *et al* (1990) showed different colostrum qualities between dairy breeds.

Finally, rams are also a significant source of variation in colostrum, for colostral IgG concentrations. The heritability of total IgG mass produced by ewes is estimated to be 0.45 (Halliday *et al.*, 1978).

B. Age and parity of mothers

Age/parity affects colostrum in terms of quality and quantity. According to Logan (1978), age had a significant influence on colostrum production. He found that heifers produced less colostrum than cows. Levieux (1984) added that primiparous cows produce 30% less colostrum than multiparous cows.

Colostrum quality in cattle improves with the number of parities according to **Turini** *et al.* (2020), multiparous cows have better IgG concentrations than primiparous ones (Kessler *et al.*, 2020). In contrast, in ewes, **Gilbert** *et al.* (1988) showed that age affects colostrum quality, but higher concentrations were found in primiparous cows. The same was true for **Beyer** *et al* (2007) for the effect of parity on colostrum quality.

In studying the variability of colostrum quality with age, several authors have focused on immunological quality. **Halliday et al (1978)** had found that young (1 year old) and old (>6 years old) ewes produced significantly less colostral IgG than ewes aged 2-5 years, same for **Tabatabaei et al (2013)**, **Higaki et al (2013); Chniter et al (2016); Torres-Rovira et al (2017)** who found a significant effect of age/parity on the immunological quality of colostrum. However, primiparous females showed the highest IgG values for Bakhtiyari, Lacaune, Awassi and D'man ewes respectively.

Higaki *et al.* (2013) had explained that the higher colostral IgG concentration in colostrum of primiparous ewes (Awassi) could be due to the production of lower colostrum volume. However **Vilette** *et al* (1981), who had shown the independence between the immunological

quality of colostrum and the age of the ewes, had added that the colostral IgG concentration decreases faster in the 12 hours postpartum in older ewes.

In relation to the other constituents of colostrum, Zarei *et al.* (2017), observed the decrease of mineral concentrations with the increase of the number of parities. Pesántez-Pacheco (2019) had noted a decrease in glucose concentration in Lacaune sheep with age. For enzymes, Belkasmi *et al.* (2019), found that the highest levels of LDH and GGT were observed in ewes less than two years and more than six years of age, in contrast PAL content decreased with age. However, Alves *et al.* (2015); Karakus and Atmac (2016) found no effect of age on sheep and goat colostrum quality respectively. According to Craig *et al.* (2019) age also does not affect the change in colostrum quality of IgG, total protein, lactose, fat and net energy during lactation. However, their concentrations in colostrum decrease early in primiparous (after the first week) compared to multiparous (third week).

C. Body condition of the ewes

In pastoral livestock systems, feeding becomes a limiting factor of productivity, especially around parturition, and the nutritional status of the animals has a significant effect on colostrum production (**Bocquier and Caja**, 2001; **Devillers** *et al.*, 2005).

Underfeeding, according to Mellor (1987); Mahan (1990) and Vonnahme and Lemley. (2011), can alter udder development and therefore dairy performances. According to Swanson *et al.* (2008), colostrum weight and volume are decreased in underfed (60%) or overfed (140%) ewes compared to ewes fed 100% of their requirements. Furthermore, Aktas *et al* (2011) noted that cows with a BCS of 2.81 ± 0.05 are less likely to develop metabolic disorders such as hypoglycemia, hypocalcemia and ketosis in the postpartum period than cows with a BCS of 2.29 ± 0.04 .

According to **Banchero** *et al* (2006), underfed ewes during the last third of gestation accumulate less colostral IgG (168 ± 48 g/l) than properly fed ewes (451 ± 103 g/l). However, for **Mellor** (1987), diet shows no effect on colostrum quantity, they add that correct refeeding of ewes during the last 5 days of gestation restores mammary functions to the same level as for well-fed ewes throughout gestation. Al Sabbagh *et al* (1995) also noted no effect of ewes' BC at lambing on the concentration of IgG in colostrum.

Colostrum quality (total protein, albumin, lipids and enzymes) is affected by the nutritional status of the animal. For Vihan and Rai (1983); Weaver *et al.* (2000); Lamraoui *et al.*

(2016) and Belkasmi *et al.* (2019), colostrum quality is better in lean compared to fat, the opposite results were observed by Pires *et al.* (2013).

Busato *et al* (2002) noted that the higher is the BCS the better is the metabolite status. BCS had an impact on serum levels of glucose (**Đuričić** *et al.*, 2017), triglycerides, cholesterol, and low- density lipoprotein (LDL) (**Mouffok** *et al.*, 2011; Jalilian *et al.*, 2013; **Đuričić** *et al.*, 2017 and **Pesántez-Pacheco** *et al.*, 2019). The increase in triglycerides, cholesterol and LDL in lean ewes is an indicator of high mobilization of body reserves (**Chillard** *et al.*, 1998). This confirms the better quality of colostrum in lean compared to fat.

D. Sanitary statue of ewes

Poor maternal health affects the quantity and quality of colostrum produced (Stephan *et al.*, 1990, Veissier *et al.*, 1999). In case of mastitis, females produce significantly less colostrum (Christley *et al.*, 2003) and less IgG (Dardillat *et al.*, 1978). Zhao and Lacasse (2008) showed that poor colostrum secretion in quantity and quality is a result of poor health conditions in the prepartum period.

E. Birth weight of lambs

Birth weight is the first parameter to be assessed in newborns, as it has great importance in evaluating growth performance and survival of lambs (Hatcher *et al.*, 2009, Ptá^{*}cek *et al.*, 2017). Conneely *et al.* (2013) reported higher colostrum yields as a function of newborn weight, also lambs that are too light have reduced growth performance and poor survival ability due to, according to Theriez (1991), their high susceptibility to infections and low ingestion levels (Cabello and Levieux, 1981). On the other hand, Morris *et al* (2000) pointed out a negative influence of too high birth weight.

Birth weight had no detectable effect on colostral IgG according to **Cabrera** *et al.* (2012), **Kassler** *et al.* (2020). Whereas **Campion** *et al.* (2019) found that colostrum volume and IgG yield in the first 18 hours postpartum were influenced by lamb birth weight.

The relationship between birth weight and colostrum intake was explained by **Ferrari** *et al.* (2014), who showed that light piglets depended more on colostrum than heavy piglets, they consumed more to ensure the same performance as heavy ones.

F. Sex

For Muggli *et al.* (1984) and Perino *et al.* (1995), sex is not a significant source of variation in serum IgG concentration; but Odde (1988) found significantly higher serum IgG levels in female calves than in male calves and no significant difference in serum IgM levels between the two sexes. Similarly in sheep, male lambs have a poorer 24-hour survival rate (Maxa et al., 2009).

G. Litter size

Litter size is also a significant factor of variation on colostrum produced. Mellor *et al.* (1986); Gallo and Davies (1987) reported the effect of litter size on the amount of colostrum produced; ewes giving birth to multiples produced a greater volume of colostrum than ewes giving birth to singles. Gilbert *et al* (1988); Al Sabagh *et al* (1995); Higaki *et al* (2013); Kessler (2019) observed the increase in IgG levels with litter size, thus colostrum quality increases with litter size. However, no significant difference in colostrum volume was observed between double and triple litters (Shubber *et al.*, 1979; Villette and Levieux, 1981; Thomas *et al.*, 1988). However, the number of parturition had no effect on colostral IgG concentration in ewes according to Romero *et al.* (2013) and Alves *et al.* (2015).

2.3.3.1. Extrinsic factors

H. Time of colostrum intake

The quality of colostrum changes considerably with time, at 72 hours the milk contains only 5% to 10% colostrum and 1% to 2% at day 7 (Levieux, 1999). Drinking rapidity the colostrum after parturition is essential to guarantee the necessary elements for the newborns. IgG concentration decreases very rapidly after parturition, to very low values reached between 24 and 72 hours postpartum (Górová *et al.*, 2011). Furthermore, IgG uptake by the newborn is maximal in the first 6 hours of life, and then decreases very quickly to almost zero after 36 hours of delivery (Staley and Bush, 1985; Besser, 1993).

I. The season

Climate has a direct effect on animal performance **West (2003)** including milk performance. **Kruse (1970)** (for cattle) and **Ruiz** *et al.* (2015) (for goats) observed a non-significant effect of season on colostrum quantity, concentration and total Ig mass produced. On the other hand, **Morin** *et al* (2001) had observed in cows a significant influence of month of birth on colostrum density; in 2010 Morin *et al* had added that photoperiod has no effect on colostral IgG concentration and volume of colostrum produced.

It was found that the lower contents of total protein, albumin, fat, lactose (Nardone *et al.*, 1997) and IgG (Zarei *et al.*, 2017) in bovine colostrum were recorded in summer despite the low seasonality of cattle.

For sheep, **Torres-Rovira** *et al.* (2017) had noticed that lambing season did not have a significant effect on colostrum quality of dairy ewes. The intensive management of the flocks is probably the explanation for these results.

2.3.4. Effect of colostrum on growth performance

The first hours of postnatal life are the most critical moments for newborns (Quesnel *et al.*, **2012**). Colostrum allows, because of its richness in energy, immunoglobulins, growth factors...etc, to ensure the functioning of the gastrointestinal tract, the reinforcement of the immune system and thermoregulation (Serieys, 1993; Buhler*et al.*, 1998; Blum and Hammon, 2000; Xu *et al.*, 2002; Le Dividich *et al.*, 2005) which leads to a good start of growth and a better viability

A. Effect of colostrum quality on growth (weight and ADG)

Morell *et al* (1995) and Blum *et al* (1997) have indicated that inadequate colostrum intake may contribute to higher incidences of newborns, particularly infectious diseases.

Mirand *et al* (**1990**) state that adequate colostrum intake stimulates intestinal activity for better retention of the energetic, protein and immunological composites of colostrum. According to **Morell** *et al* (**1995**), lipids and lactose in colostrum help maintain the body temperature of neonates during their first days of life. Otherwise, a high quality of IgG can be useful against various diseases that can partially reduce mortality.

Berge *et al* (2009) showed a positive correlation between colostrum intake and growth. As colostrum intake increased, weight increased with a long-term effect until weaning (P<0.001). Colostrum quality can be used as a marker of growth of animals (Szyndler-Nędza *et al.*, 2020).

B. Effect of colostrum quality on mortality rate

The first hours after birth are the most critical moments in the life of newborns (**Quesnel** *et al.*, **2012**); their survivals depend on the amount of colostrum absorbed and its quality. A negative correlation (at P <0.001) was found between colostrum consumption and mortality by **Declerck (2016)**.

Colostrum intake is important for the survival of newborns (**Ferrari** *et al.*, **2014**). Good IgG levels are necessary to resist common diseases, **Arsenopoulos** *et al.* (**2017**) had shown that colostrum limits the development of *Cryptosporidium spp*; a pathogen that cause neonatal diarrhea in calves. **Tabatabaei** *et al.* (**2013**), had also found that mortality rate was lower in lambs born to ewes with higher IgG levels in their colostrum

Berge *et al* (2009) found no effect of colostrum on mortality rates, however, they did noticed that diarrhea in calves was associated with low serum IgG levels. Colostrum supplementation according to the same author can reduce diarrheal disease and the amount of antimicrobial treatment required.

Both colostrum intake and birth weight are essential for survival and growth.

Chapter3: Sheep production and climate change

3.1 General information

All developing countries depend on rainfall and natural factors in agriculture (**Tubiello**, **2012**). Sheep production systems practiced in Algeria are globally extensive and their level of productivity is low compared to intensive systems (**Ameur** *et al.*, **2020**).

Added to its conditions is global warming; a global phenomenon that leads to droughts, floods and depletion of natural resources (**Sejian, 2011**). According to **Feleke** *et al.* (**2016**) food scarcity, heat stress, and lack of water and rangeland lead to significant economic losses in crops and livestock, making climate one of the main factors limiting production efficiency.

3.2 Effects of global warming on livestock

The effects of global warming on livestock production are most closely related to changes in temperature and precipitation (**Hanson** *et al.*, **1993**). Agro-ecosystems are becoming hotter and drier and the dry period has been steadily increasing over the past decades (**Solymosi** *et al.*, **2010**). The greatest victims of these conditions would therefore be ruminants, given their dependence on pasture.

Temperature increase is one of the major effects of global warming; it seems to have the most impact on the production and reproductive potential of livestock and is one of the main recent concerns of researchers such as **Fournel** *et al.* (2017) who had found its non-negligible effect. According to their results, the increase in temperature reduces the performance of animals and increases morbidity and mortality rates. This is due according to **Allen** *et al* (2013); **Habeeb** *et al* (2018) to its effect on food intake, hormonal concentration (cortisol, thyroid gland activity), body temperature and physiological thermoregulation (sweating, panting), maintenance requirements, reproductive efficiency and metabolic processes, animal behavior and finally on disease incidences. On the other hand, the lack of water/rainfall and rangeland causes nutritional deficiencies and can exacerbate the impact of high temperatures on the animals.

Climate change affects the reproductive performance of animals; it decreases fetal growth (Collier *et al.*, 1982) and alters follicular dynamics (Wolfenson *et al.*, 1995) and consequently reduced conception rates (Morton, 2007) and even causes abortions (Vasconcelos *et al.*, 1997).

Global warming, mainly heat stress, significantly affects animal growth, wool and meat production (Janicot et al., 2015) due to decreased feed intake and milk yield of dams,

hyperthermia also affects animal weight (**Padodara and Jacob, 2013**) and weakens digestibility due to plant lignification. In conclusion, climate change results in low herd productivity (**Gernand** *et al.*, **2019**). In addition, climate change leads to several vector-borne diseases in sheep by compromising the immune status of the animals.

Cattle are more sensitive to climate change and water stress compared to sheep and goats (Silanikove, 2000). Sheep have excellent insulating ability (Degen and Shkolnik, 1978) and the ability to maintain their appetite during harsh conditions (Silanikove, 1992).

3.3. Strategies for adapting to climate change

The fragility of sheep production systems in the face of negative environmental impacts poses a major challenge for the development of the sector. Several researchers around the world have proposed strategies for adapting to climate change, including

- The provision of a shaded shelter, is suggested by Silanikove (2000),
- Detection of heat events in pasture with sensors on animals (Shahriar et al., 2016),
- An application of environmental control through controlled stall systems with the goal of providing an appropriate microclimate for optimal production (Fournel *et al.*, 2017),
- The development of thermo-tolerant breeds using biomarkers, and nutritional interventions to help the animal maintain production under adverse environmental conditions (Sejian, 2017).

With the extensive farming conditions that characterize our farms, and the low use of inputs, knowledge of the management of animal body reserves and their effect on the ability to adapt seems to be the ultimate strategy in the face of change. This is increasingly the essential lever for controlling and improving the productivity of livestock farms and the efficiency of production.

3.4. Possible solutions to the constraints of the sector

- Monitoring of body condition to select the most suitable animals
- Ewes can be selected and bred for body weight change to be more tolerant of uncertain feed supply
- Selection should be made for high production under anticipated climate change scenarios

The strong dependence of sheep on natural resources and rain-fed agriculture places them in the front line of climatic risks. The effect of the season on the Algerian semi-arid region adds an alternation of periods of food abundance and deficiency during the year, which leads the animal to build up body reserves in favorable periods (spring and early summer) to mobilize them in periods of scarcity (late summer, autumn and winter). In this context, the knowledge of the modalities of variability in the management of body reserves shows its importance.

Animals, in the face of harsh conditions, activate several adaptive mechanisms to maintain homeostasis through a range of behavioral, physiological (MohanKumar *et al.*, 2012), neuroendocrine, cellular, and molecular responses (Asarian *et al.*, 2012; Tsigos *et al.*, 2016). Body reserve management is also linked to genetic factors (homeotic genes) (Smith and McNamara, 1990). The total amount of fat and its distribution within the body differs by breed according to Ronchi and Nardone. (2003); Nürnberg *et al.* (1998).

The solution following harsh environmental conditions according to **Borg** *et al.* (2009), **Rauw** *et al.* (2010); **Rosé** *et al.* (2013); **Macé** *et al.* (2019a) is to raise animals that are more resilient to feed variations with better abilities to manage their body reserves between periods of poor and good nutrients.

The results of **Fogarty** *et al.* (2009) suggest that the feed requirements of ewes could be reduced by selection. While maintaining good productivity levels **Hayes** *et al.* (2009). Rose *et al.* (2013) revealed that body reserve gain and loss are two genetically distinct traits and that loss is less heritable than reserve gain.

The evaluation of the capacity of females to mobilize and reconstitute their reserves is done by evaluating the BCS of these animals at different periods of the production cycle (**Dedieux** *et al.*, **1989**) according to the **Russel** *et al.* scale (**1969**). Its use will allow adjusting the nutritional status of the animals at key moments (reproduction, milk production, lamb survival and productivity) for optimal productivity.

3.5. Importance and reliability

There are several reasons for the high consideration of reserve mobilization in the study of sheep performance in low-input systems

Martin-Rosset (2008) indicates that the practice of BC makes it possible to adjust individual and herd feeding, particularly during key periods of the production cycle. The evaluation of BCS is a reliable, easy to use and inexpensive practice for the evaluation of an animal's energy and fat reserves, and it is particularly well adapted to the conditions of farm work (Dedieux *et al.*, 1989).

Compared to other methods, BCS is as credible as urea diffusion space and deuterated water, allowing for a very comparable estimation of body lipid **Schmidely** *et al.* (1995). It thus provides results consistent with the results of lumbar ultrasound, and morphometry (Cellard, 2018).

BCS is often associated with weighing (Cam *et al.*, 2010; Aliyari *et al.*, 2012), they are the most commonly used methods to assess the feeding behavior of a herd (Smaali and Boukazoula, 2019)

3.6. Body condition monitoring for better sheep performance

According to **Bauman and Currie** (**1980**) changes in body reserves during a production cycle are characterized by a strong accumulation during the breeding period and gestation followed by a strong mobilization at lambing and at lactation. This is the origin of the energy deficit at the very beginning of lactation (**Froment, 2007**).

BC has a double effect on performance: a static effect at key moments of the production cycle and a dynamic effect resulting from the evolution of the nutritional status of the animals. Several studies have shown the importance of BC intake for better reproductive and growth performances:

3.6.1. Reproduction

Improving reproductive performances is the most effective way to optimize ewe productivity. BC affects reproductive efficiency in ewes according to **Suriyasathaporn** *et al.* (1998); **Madani** *et al.* (2009); **Aktaş** *et al.* (2015). Fertility and prolificacy are sensitive to variations in feed availability before and after breeding (Boukhliq, 2002; Dudouet, 2003; Scaramuzzi *et al.*, 2006). The better is the BC the better it improves reproductive performances (Chaturverdi *et al.*, 2006; Vatankhan *et al.*, 2012).

In the Ouled Djellal breed, **Abbas** *et al.* (2004) had shown a constraining effect of low BC scores of ewes on fertility and prolificacy rates. The link between the body conditions of ewes at the time of breeding and their reproductive performances was highlighted by **Taherti and Kaidi** (2016), who noticed that the best fertility and prolificacy rates were obtained at a BCS greater than or equal to 3. Ewe' BC, moreover, shows an effect on the duration of sexual activity and seasonal anestrus (**Benyounes and Lamrani, 2013a**).

Improving nutritional status before or around breeding had increased the reproductive performances by improving ovulation rate (Lassoued *et al.*, 2004; Forcada *and* Abecia, 2006; Ghasemi- Panahi *et al.*, 2016). Critical body weight and body fat influence the the

hypothalamic-pituitary-gonadal axis activity via the leptin signaling pathway, and subsequent reproductive performances of animals (**Saleem** *et al.*, **2015; Zarkawi and Al-Daker, 2018**).

3.6.2. Growth

According to Madani *et al.* (2009); Aktaş *et al.* (2015) BCS affects lamb survival. Chemmam *et al.* (2014); Smaali and Boukazoula (2019) showed the significant effect of BCS on lambs' growth at birth and weaning. They showed better growth in lambs from dams with better body conditions (BCS above 2.5). Good management of ewe' BC can result in better weight productivity given its significant impact on weaning weight (Saul *et al.*, 2011). According to the author, lambs born from ewes with BCS=2.3 reached only 32% of mature live weight at weaning while lambs from ewes with BCS=3 reached 51% of mature weight at weaning.

Its effect on growth can be explained on the one hand by the relationship between the nutritional status of the ewes and milk production; in late gestation, undernourished ewes have low glucose and prolactin concentrations which induce lower colostrum and milk volumes, respectively (**Banchero** *et al.*, 2006). On the other hand, underfeeding is correlated with a decrease in udder weight and performance (**Mellor**, 1987) and overfeeding also has adverse effects on mammary development (**Tucker**, 1981).

The problem

4. The problem

Sheep farming systems in Algeria are mostly of the traditional extensive type (**Dekhili, 2010**), they refer little to inputs despite the low resources. On the other hand, the animals are endowed with great qualities of adaptation to available food resources and the nature of the environment (**Moula, 2018**).

The adaptation of ewes to these constraints while remaining productive leads us to note the importance of investigating the variants that make them manage to mobilize their body reserves better at critical moments of the production cycle, as well as the mechanisms and sources of variability in the mobilization of the ewes' reserves, with the inclusion of BCS as a management tool and as a genetic selection parameter. BC is of great importance to optimize the performance of ewes.

From there, our work has its importance, it consists in the study of the zootechnical performances of the animals by testing models relating to the relation between the aptitudes of the mothers of local race to mobilize their body reserves and their impact on the performances of reproduction, growth and dairy performances in extensive sheep farming (low imput) to bring explanations and propose more tangible and practical solutions aiming the improvement of the productivity of sheep farms, to face the uncertain supplies and the fluctuations of the quality and the quantity of the food which characterize our breeding systems. The good management of reserves puts the ewe in the best food situation which will minimize reproductive disorders (infertility, mortality ...), improve the milk performance and subsequently the productivity of flocks.

The strong relationships between the BCS (static effect and its dynamics) along the cycle and the performance of sheep are highlighted, it is therefore necessary to acquire new knowledge on the modalities of management of body reserves of our ewes under the constraints of the environment and then identify the genetic traits affecting the efficiency of the use of body reserves of Ouled Djellal ewes.

Selection for robustness as described by (**Dumont** *et al.*, **2014**) is an effective adaptation strategy for current and future challenges imposed by climate change.

PRACTICAL PART

Chapter 1: Live weight and lipomobilization dynamics: impact on lambs' birth weight of Ouled Djellal breed

Abstract

The major factor affecting productivity of ewes in low input systems is nutritional status, which can be evaluated by body condition score (BCS) in its static and dynamic effect, as well as live weight (LW) as an additional indicator. The objectives of the study were to identify relationships between LW and BCS in Ouled Djellal ewes and to investigate the hypothesis that the relationship between ewes' weight at breeding and lipomobilization and lambs birth weight (LBW) can determine when interventions should occur to improve lambs growth performances and ewes' productivity. 286 ewes and 299 lambs were used. ewes' weight was evaluated during breeding period while BCS was estimated at breeding, in earlygestation, mid-gestation, late-gestation and at lambing. We tested effects of season, age and parity of ewes and sex and litter size of lambs. Results showed relationship between ewes' LW during breeding and trends of BCS. Lipomobilization was not affected (p>0.05) by LW, however superiority of heavier ewes alongside the whole production cycle was noticed. BCS and LBW were affected by season (p<0.05), age (p<0.001) and litter size (p<0.01). The best regular BCS profiles were observed in spring, in young and multiparious ewes and for ewes giving birth to females and singleton lambs. The correlation analysis showed that the LBW was related to the mothers' weight (p < 0.01) and their BCS recorded in early (p < 0.01), mid (p < 0.001), late gestation (p < 0.01), and at a lesser degree to the BCS at lambing (p < 0.05). Ewes' LW at breeding has significant consequences on their nutritional status until lambing. Our finding also demonstrate that ewes' LW and BCS in all the physiological phases can be considered as a reliable indicators of changes in LBW. Both indicators can be used as tools to improve prediction of lambs' birth weight and thus increase productivity in Ouled Djellal breed in low input production systems.

Key words: Body condition score (BCS), lambs birth weight, live weight, Ouled Djellal ewes

Résumé

Dans les systèmes agropastoraux Algériens, le principal facteur affectant la productivité des brebis est l'état nutritionnel qui peut être évalué par la note d'état corporel (BCS) dans son effet statique et dynamique ainsi que le poids vif (LW) des brebis comme indicateur supplémentaire. Les objectifs de l'étude étaient d'identifier les relations entre LW et le BCS chez les brebis Ouled Djellal et d'étudier l'hypothèse selon laquelle l'évaluation de la relation entre le poids des brebis au moment de la lutte, la lipomobilisation et le poids de naissance des agneaux (LBW) peut nous aider à déterminer quand les interventions doivent se produire pour améliorer les performances de croissance. 286 brebis et 299 agneaux ont été utilisés. le poids des brebis a été évalué pendant la période de reproduction tandis que le BCS a été estimé à la reproduction, au début de la gestation, à la mi-gestation, à la fin de la gestation et à l'agnelage. Nous avons testé les effets de la saison, de l'âge et de la parité des brebis, du sexe et de la taille de la portée des agneaux. Les résultats ont montré une relation entre le LW des brebis pendant la reproduction et le profil d'évolution du BCS. La lipomobilisation n'a pas été affectée (p> 0,05) par LW, cependant la supériorité des brebis plus lourdes tout au long du cycle de production a été notée. Le BCS et le LBW ont été affectés par la saison (p <0,05), l'âge (p <0,001) et la taille de la portée (p <0,01). Les meilleurs profils d'état corporel régulier

ont été observés au printemps, chez les brebis jeunes et multipares et chez les brebis donnant naissance à des femelles et à des naissances simples. L'analyse de corrélation a montré que le LBW était lié au poids des mères (p < 0,01) et à leur BCS enregistré en début (p < 0,01), en milieu (p < 0,001), en fin de gestation (p < 0,01) et à un moindre degré au BCS à l'agnelage (p < 0,05). Le poids des brebis à la reproduction a des conséquences sur l'état nutritionnel des brebis jusqu'à l'agnelage. Nos résultats montrent aussi que le poids vif des brebis et le BCS des brebis à toutes les périodes physiologiques peuvent être considérés comme des indicateurs fiables des changements des poids des agneaux à la naissance. Cela incite à l'utilisation des deux indicateurs comme outils pour améliorer la prédiction du poids des agneaux à la naissance et augmenter la productivité de la race Ouled Djellal.

Mots clés: Note d'état corporel (BCS), poids à la naissance des agneaux, poids vif, brebis Ouled Djellal

1. INTRODUCTION

In semi arid region of Algeria, where rainfall did not exceed 400 mm/year, pastoral and agricultural resources are mostly valorised by sheep breeding, mainly indigenous sheep breed, as Ouled Djellal breed in Algeria (**Madani** *et al.*, **2013**). Despite the use of low input breeding systems, flocks productivity is suitable (**Zidane** *et al.*, **2015**) mostly because of ewes adaptation to feed resources scarcity and variability under harsh conditions of production (**Gaouar** *et al.*, **2017**).

In order to manage commercial breeds, BCS (static or at a particular time, and dynamics or reflecting change) seems to be a reliable method to help manage flocks (Sezenler *et al.*, 2011). BCS and its association with weight can indicate nutritional status and adaptation of ewes (Demirel *et al.*, 2004 and Ptáček *et al.*, 2017(a)). The relationship between LW and BCS of ewes in different physiological periods was studied by several authors, like Staykova *et al.*, 2013 at mating, early pregnancy and early lactation and Al- Sabbagh., 2009, Köycü *et al.*, 2008, Gaias., 2012, Karakus and Atmaca, 2016, at lambing.

It is important to have information about BCS in all the physiological periods and its relationship with ewes' weight in order to determine the best feeding programs and supplement deficient diets to enhance production parameters (Sezenler *et al.*, 2011). Among basic production parameters, lambs' weights at birth have been shown to be related to ewes' BCS and LW (Oldham *et al.*, 2011, karakus and Atmaca, 2016, Roca fraga 2018; De *et al.*, 2018). It is also related to mortality (Sušić *et al.*, 2005, Kanyon *et al.*, 2006; Steinheim *et al.*, 2008), growth until weaning (Kenyon *et al.*, 2004, Mathias-Davis *et al.*, 2013, Ptáček *et al.*, 2017a) and it can even affect ewes' reproduction (Mukasa-Mugerwa and Ezaz, 1992), thus it can impact flock productivity. Ptáček *et al.*, 2017(a) have indicated that birth weight is

the first indicator that can be used in early life selection, with heavier lambs being more viable and growing faster than light weight lambs.

The aim of this study was to evaluate the relationship between body weight of Ouled Djellal ewes and lipomobilization during the production cycle and investigate its effect on birth weight of lambs, in order to determine which changes could be carried out in management practices to increase birth weight of lambs for improved flock productivity in pastoral management system.

2. MATERIAL AND METHODS

2.1. Experimental design

Our study was carried out at a commercial farm in the semi arid region of Algeria. The farm is located at longitude 5.117°, latitude 36.033° and altitude 918m above sea level. The experiment involved 286 pregnant ewes aged from 1 to 7 years old. All animals were raised under the same conditions in low input management conditions; feeding system was mainly based on the grazing of pastoral resources in addition to a complement in sheepfold made of straw, hay and crushed barley during the breeding period. BCS was measured, based on the method of **Russel et al., 1969** (a scoring is done on a scale of 0 to 5), by palpation of fat and muscles deposition over and around the vertebrae in the loin region during two lambing seasons (spring and autumn). A BCS of 0-1 is assigned to cachectic state animal and so on until a BCS of 5 assigned to overweight animals (too fat).

The data set consisted of 1446 records of BCS estimated at breeding, during gestation at early, mid and late gestation periods and at lambing. Because natural breeding was conducted, BCS was determined monthly and was assigned retroactively to lambing physiological state. Ewe' body weight was carried out during the breeding period. After lambing, sex, litter size and lamb birth weight were immediately recorded. Weights of lambs and ewes were evaluated with an electronic scale sensitive to100 g.

2.2. Statistical analysis

The SPSS (Statistical Package for Social Sciences) version 23 was used for statistical analysis and to produce graphs. All data are expressed as mean \pm standard error (SE). The GLM repeated measures procedures was performed to evaluate the variability of BCS profiles according to season, ewes conditions (body weight at breeding, age and parity) and lambs

variables (sex, litter size). Correlations of BCS and LW of ewes at mating with their lambs' birth weight were determined by the Pearson test. The independence test (Khi2) was used to investigate relationship between lambs birth weight and ewe's body live weight across fixed factors.

3. RESULTS AND DISCUSSION

3.1. Body condition dynamic and live weight of ewes

The analysis showed that during the production cycle whatever the ewes' LW range their BCS alter significantly, (p<0.002), although the weight showed no influence (p> 0.05) on the BCS trends. BCS dynamics during breeding, gestation and lambing according to weight of ewes is shown in figure 1.1.

Our results agreed with **Benchohra and Amara**, (2016) findings for Rembi ewes and **Yilmaz** *et al.*, 2011 in Kivircik sheep. Furthermore, body condition was noticed as a good indicator of changes in body weight in Kivircik, Sakiz and Gokceada indigenous sheep breeds according to Sezenler *et al.*, 2011.

Our findings confirmed that across different ewes' LW ranges, lipomobilization take almost similar profiles (**Benchohra and Amara, 2016**). Indeed, lightweight ewes registered reduced body condition at breeding (2.6 points) which increased after that in early gestation. The body condition decreased later during mid and late gestation and reached its minimum at lambing (2.0 points). However, moderate and moderately heavy ewes started with moderate BCS at breeding (2.8 points) and reached the maximum at early gestation with two different levels; two profiles have been noticed; moderate ewes registered a steady constant decrease and reached, at lambing, the same level as lightweight ewes. Heavy moderate ewes, however, recorded less fluctuation, maintaining a stable nutritional status around 3 points from midgestation to lambing.

The BCS increase from breeding to early gestation was the result of flushing. The constant decrease of body condition during mid and late pregnancy was a consequence of growing needs of gestation overlapping with a feed restriction period. The minimum BCS value was reached at lambing, consequence of the increasing level of nutritional demand of ewes (**Nicol and Brookes., 2007**). Also **Russel** *et al.*, **1968** had mentioned that in late pregnancy lipomobilization increased considerably at lambing; they observed a contribution of the subcutaneous fat in the four first months, followed by scale bone fat in the last month.

We noticed that from breeding to lambing lightweight ewes revealed less decline in BCS as seen in moderate and moderate heavy ewes, which agreed with **Benchohra and Amara, 2016** findings; lightweight ewes probably overcome feed restriction by their light digestive tract (**Caldeira and Portugal, 2012**) and skeleton weight (**Vatankhah** *et al.*, **2012**) when compared to the heavier ewes.

Our results can be compared to **Köycü** *et al*, (2008) for Karacabey Merino, **Gaias** (2012) for Sarda ewes and **Staykova** *et al*, (2013) for Caucasian ewes, who reported correlation between BCS and ewes' LW in different periods of a production cycle. Unlike **Al- Sabbagh** (2009) who found a lower correlation in Border Leicester Merino ewes; also **Karakus and Atmaca** (2016) suggested that BCS is not a reliable estimator of live weight for Norduz ewes.

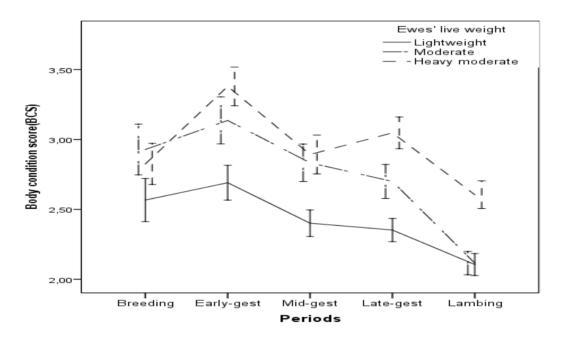


Figure 1.1: Trends of body condition score (BCS) according to Ouled Djellal ewes' live weight (ELW) from breeding period, early-gestation, mid-gestation, late-gestation to lambing. BCS (5 points scale; Russel et al., 1969) are presented as mean± SE.

3.2. Factors affecting body condition dynamic

Pattern of body reserves mobilization was significantly affected by breeding season (p<0.05), age of ewes (p<0.01) and number of lambs born (p<0.01).

3.2.1. Effect of Season on body condition dynamic

Effect of season on body condition dynamic was presented in figure 1.2. For spring breeding, the overall curve is maintained with two different levels, low, around 2.5 points for lightweight ewes, and relatively high (> 3 points) for the others. However, in the autumn breeding, lightweight and moderate weight ewes recorded a significant decrease of BCS from breeding to parturition, losing more than 1/3 of their body condition. However, heavy-moderate ewes showed a relatively fluctuating profile with peaks at early and late gestation (3 points) and a minimum BCS at mid-gestation and parturition (2.5 points).

Effect of season on BCS trends is more perceived for different LW ranges in autumn when feed resources were limited, and the effect was more pronounced in moderate weight ewes.

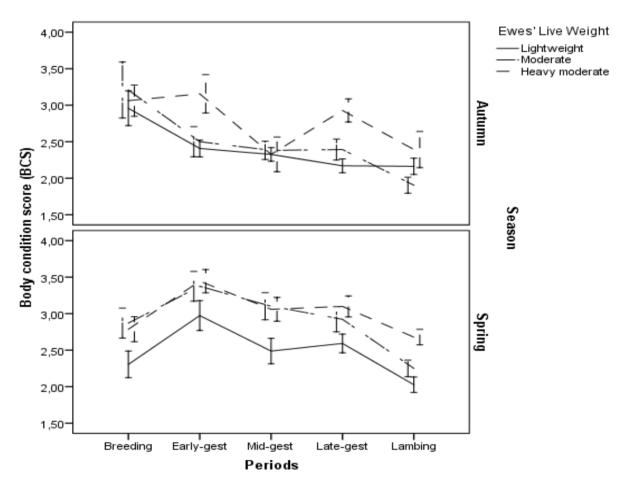


Figure 1.2: Seasonal patterns of body condition (mean± SE) according to ewes' live weight (LW) from breeding period, early-gestation, mid-gestation, late-gestation to lambing. BCS (5 points scale of Russel et al., 1969).

3.2.2. Effect of Parity and age of ewes on body condition dynamic

Only age affected significantly BCS dynamic at p<0.01, however BCS pattern according to parity reveal similar concluding results. The trends profiles observed according to ewes' LW were illustrated in figure 1.3.

Indeed, the most regular trends regarding age and parity were observed in young and multiparous ewes respectively. For both factors, the maximum values of BCS were recorded in early gestation; they reached around 3.5 points, although the minimum values were observed at lambing (2 points).

According to age, young ewes expressed the less diverge profiles, adult ewes in otherwise had the most constant ones. For multiparous ewes, a significant difference between BCS profiles is observed, light weight ewes showed a BCS stability throughout the gestation period, which have been maintained around 2 points, however moderate and heavy moderate females presented similar profiles until mid-gestation; then, a marked reduction in BCS is observed in moderate ewes when compared to heavy moderate females. Heavier ewes, in yearling and primiparous, showed an inconsistent profile when compared to moderate and lightweight ewes, with a marked individual variability.

Our results can be compared to Le Frileux *et al.*, 1995 findings, who revealed in goats that adipose tissues in lumbar region reduced with age. Unlike to Aktas and Dogan, 2014 who found that LW of young ewes was significantly lower than older ones in Akkaraman sheep.

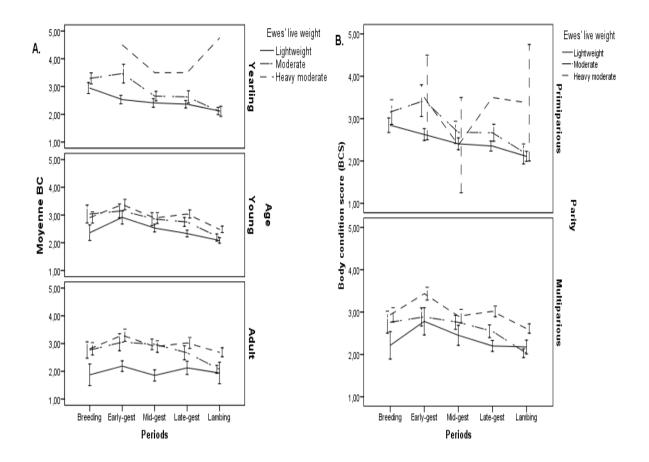
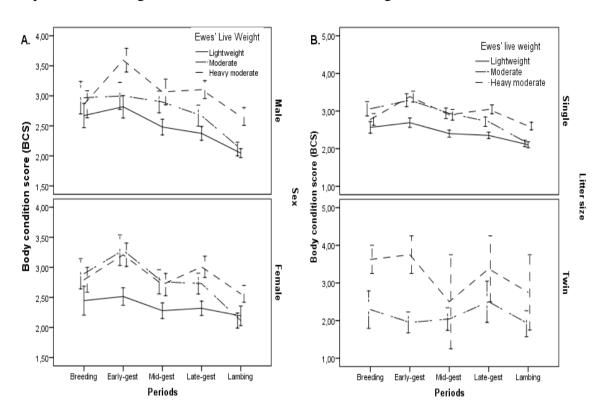


Figure 1.3: Effect of age (A) and parity (B) on Ouled Djellal ewes' body condition score (BCS) trends, according to ewes' live weight (LW) from breeding period, early-gestation, mid-gestation, late-gestation to lambing. Results are presented as mean± SE.

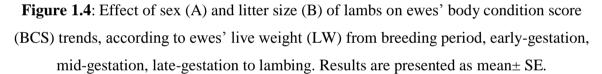
3.2.3. Effect of Sex and litter size of the offspring on body condition dynamic

Sex had no significant effect on BCS trending however; BCS maximum was always observed at the early gestation and the lowest at parturition whatever the litter sex. Pregnant ewes with male had relatively higher body condition at breeding time and had mobilized more reserves during gestation. Male lambing ewes' had a higher lipomobilization levels in moderate and heavy moderate versus lightweight ewes. This can be explained by the superiority of males' birth weight comparing to females, generating higher foetal growth needs and consequently more lipomobilization of mothers' body reserves (**Gardner** *et al.*, **2007**).

Different profiles of BCS related to litter size were observed (p<0.01); twins came only from females with moderate or heavy moderate weight. Thus, trends of BCS were more regular for ewes pregnant with single when compared to BCS of ewes with twins, which expressed higher variability of BCS between pregnancy periods and lambing. **Mollina, 1991**, also observed a superiority of BCS of ewes having single birth comparing to ewes with twin birth.



BCS pattern according to sex and litter size are showed in figure 1.4.



3.3. Relationship between body condition dynamic, live weight of ewe and their lambs born weight

Our results (table 1.2) revealed significant relationships between BCS, LW of ewes and their lambs' born weight, at the different takes, except for BCS at breeding period, which is comparable to results of **Corner-Thomas** *et al.*, **2014**. Lambs birth weight was correlated to mother's weight (p < 0.01) and BCS recorded in early (p < 0.01), mid (p < 0.001), late gestation (p < 0.01) but to a lesser degree to the BCS at lambing (p < 0.05). This positive correlation indicated that the weight of the lambs increased with the increase of the mothers' weight and their BCS during the different pregnancy periods.

Ewes' LW at breeding characterizes their body condition scoring at breeding (p<0.05) and during the gestation period. This outcome is markedly greater from mid gestation to parturition (p < 0.001). Ptá^{*}cek *et al.*, 2017(b) also founded that live weight at mating improve the LBW in Suffolk ewes. In goats each kg of LW added 0.054 kg to litter weight at birth (Constantinou, 1989).

The strong relationship related ewes' BCS and LW to LBW have been explained by **Godfrey** and **Barker (2000)**, and **Wu** *et al.* (2006) who found that foetal development during gestation is governed by nutritional status of their mother; **Neville** *et al.*, 2010, also stated that under nutrition throughout gestation can affect foetal growth and alter lambs' skeletal size.

Our findings confirm **Corner-Thomas** *et al.*, **2014; Fraga Roca** *et al.*, **2018** and **De** *et al.*, **2018** results, with regard to the importance of late-pregnancy BCS to attain optimum lambs born weight; but, concerning the effect of early and mid gestation on lambs weight we found contrasting conclusions. According to **Mellor**, **1983** and **Addah** *et al.*, **2012**, most of foetal growth demands (70 to 85%) were occurred in the late gestation. So higher BCS in late gestation allow suitable fulfilling of foetal growth needs (Kenyon *et al.*, **2014**), furthermore it induced high growth potential (**De** *et al.*, **2018**)

Early and mid-gestation BCS had high impact on lambs birth weight at p < 0.01 and p < 0.001 respectively. The highest correlation was observed between mid gestation BCS and LBW; our finding confirm **MacGovern** *et al*, (2015) results, who explained that mid-gestation is the most critical period within witch foetal organ growth can be affected. It can be related also to the ewes' placental development (Gootwine *et al.*, 2007), which reach his maximum size at this period.

Kenyon *et al.*, **2007** also found that in mid to late pregnancy under-nutrition had reduced foetal growth and lambs birth weight. There was a positive and linear effect of body condition of the ewe on the body weight of their lambs (**Malik** *et al.*, **2013**). Ewes with less lipomobilization during their gestation produced more efficient lambs (**Dwyer**, **2003**).

		LBW	ELW	BCS mating	BCS at at early-gestation	BCS at Mid-gestation	BCS at Late-gestation	BCS lambing	at
	r		0,248	0,137	0,232	0,256	0,180	0,143	
LBW	р		0,002	0,066	0,001	0,000	0,006	0,020	
ELW	r	0,248		0,217	0,258	0,273	0,355	0,333	
	р	0,002		0,016	0,001	0,000	0,000	0,000)

 Table 1.2:Pearson's correlation coefficients among ewes' Body condition score (BCS), ewes' live

 weight (LW) and lambs birth weight (LBW)

The corrélation is significant at 0.05 level (bilatéral).

The γ^2 independence test showed, in table 1.3, a relationship between lambs birth weight and mothers weight at breeding (p <0.001). Lightweight ewes often gave light lambs (64%) and almost not heavy lambs (2%). However, moderate or heavy lambs are respectively more likely to be born from moderate (40% and 14%) and heavy moderate weight ewes (58% and 21%). This observation is not general; it is related to lambing season, sex of lamb, type of lambing, age and parity of mothers. Indeed, weight of ewes affected weight of lambs only in autumn (p <0.01), where the weight of the lamb at birth increased with the weight of the mothers. By contrast, lambs born in spring are rarely heavy (<5%) whatever the weight of their mothers. Males are often born with a moderate weight (43% to 52%) independently to the mothers' weight (p > 0.05). However, the weight of female lambs is highly dependent on the weight of their mothers (p < 0.001). Lightweight ewes gave light female lambs (82%) and never heavy ones (0%). Thus, the percentage of light female lambs decreased with the increase of their mothers' weight (82% to 15%) and vice versa (0% to 19%). Because twin births are often small and weight-reduced, the weight of lambs and their mothers were not associated (p> 0.05). However, if birth type is singleton the mothers' weight affected significantly the weight of their lambs (p<0.001). Lightweight ewes gave birth to lambs that were fairly light (64%) and those with heavy moderate weight produced moderate (59%) or heavy (22%) lambs. According to the age of the mothers, the yearling ewes mostly gave light lambs and the adults provided moderate lambs. Nevertheless, young ewes often gave light lambs if they were lightweight or moderate weight (61% to 46%) or heavy lambs (15% to 23%) if they were moderate or heavy moderate respectively. Parity did not affect the relationship between the weights of the lambs and their mothers' (p > 0.05). Lambs are often light or moderate in primiparous (50% to 60%) and moderate in multiparous ewes (> 50%).

			Lambs	Lambs Birth Weight (LBW)		
			Lightweight	Moderate	Heavy	p
		Lightweight	63,6%	34,1%	2,3%	
	All	moderate	45,5%	40,0%	14,5%	0,001
		Heavy moderate	21,1%	57,9%	21,1%	
Lambing season		Lightweight	60,0%	35,0%	5,0%	
	Autumn	moderate	41,2%	38,2%	20,6%	0.002
s se		Heavy moderate	11,9%	61,9%	26,2%	
jing		Lightweight	66,7%	33,3%	0,0%	
amt	Spring	moderate	52,4%	42,9%	4,8%	0.537
Ľ	1 0	Heavy moderate	42,9%	50,0%	7,1%	
		Lightweight	51,9%	44,4%	3,7%	
X	Male	moderate	39,3%	42,9%	17,9%	0.134
Š		Heavy moderate	24,1%	51,7%	24,1%	
Lambs Sex		Lightweight	82,4%	17,6%	0,0%	
La	Female	moderate	51,9%	37,0%	11,1%	0.001
		Heavy moderate	14,8%	66,7%	18,5%	
		Lightweight	63,6%	34,1%	2,3%	
e	One	moderate	42,9%	42,9%	14,3%	0.001
· siz		Heavy moderate	18,5%	59,3%	22,2%	
Litter size		Lightweight	0,0%	0,0%	0,0%	
E	Twin	moderate	66,7%	16,7%	16,7%	0.587
		Heavy moderate	50,0%	50,0%	0,0%	
		Lightweight	68,4%	31,6%	0,0%	
	Yearling	moderate	85,7%	14,3%	0,0%	0.202
		Heavy moderate	0,0%	100,0%	0,0%	
Ewes Age		Lightweight	61,1%	38,9%	0,0%	
es .	Young	moderate	46,2%	38,5%	15,4%	0.047
Εw		Heavy moderate	22,6%	54,8%	22,6%	
		Lightweight	80,0%	20,0%	0,0%	
	adults	moderate	33,3%	47,6%	19,0%	0.154
		Heavy moderate	22,7%	63,6%	13,6%	
		Lightweight	61,9%	33,3%	4,8%	
Ewes parity	Primiparous		66,7%	33,3%	0,0%	0.084
		Heavy moderate	0,0%	50,0%	50,0%	
		Lightweight	50,0%	50,0%	0,0%	
ы́	Multiparous		40,0%	42,9%	17,1%	0.314
		Heavy moderate	25,6%	51,2%	23,3%	

Table 1.3: Khi2 Independence test between lambs birth weight (LBW) and ewe's body weight (LW) for all data and across fixed factors

Significant at 1%: p<0.01, significant at 5%: p<0.05, not significant: p>0.05.

The seasonal effect on lambs' birth weight can be linked to both direct seasonal effect on foetal growth, possibly mediated through variations in melatonin levels and indirect seasonal effect on gestation length (Gootwine and Rozov, 2006)

Female's birth weight is mostly affected by ewes' LW; this may be explained by the genetic background (Gootwine *et al.*, 2007). Lambs' birth weight born to yearling are often lower

than those born to mature ewes, similarly to **Corner** *et al.*, **2013** and **Abd-allah**, **2013** findings, who explained that mature ewes has larger placenta size which will reflect on lambs weight at birth. A positive relationship between ewes' LW and litter size was also observed by **Constantinou**, **1989**; he revealed that each kg of body weight added 0.013 more litter size at birth. In addition of the studied factors, significant affect of LW on lambs' birth weight can be explained by placental size which increases with age, parity and with twins over singles (**Dwyer** *et al.*, **2016**).

4. CONCLUSION

Our findings revealed a strong relationship between LW and BCS in Ouled Djellal ewes; heavier ewes at breeding showed similar trend of BCS as the moderate heavy and the light ewes with higher BCS along the production cycle.

A general prediction of lambs' weight at birth can be made of the trade-off between BCS and LW. However, our study did not ignore the significant interference of season, age and parity of ewes, sex and litter size of lambs in the development of the lambs' birth weight. The highest birth weight comes from young, multiparious ewes and single litter size; furthermore seasonal increases of lambs' born weight in autumn coincide with seasonal decline of natural resources availability.

Results of the present study provide important and practical implications of ewes' measure of weight at breeding and body condition score dynamics till post lambing to improve management of ewes and increase lamb birth weight and consequently productive traits.

REFERENCES

- Abd-Allah, M. (2013). Effects of parity and nutrition plane during late pregnancy on metabolic responses, colostrum production and lamb output of Rahmani ewes. *Egyptian J Anim Prod*, 50(3), 132-142.
- Addah, W., Karikari, P. K., & Baah, J. (2012). Under nutrition in the ewe: foeto-placental adaptation, and modulation of lamb birth weight: a review. *Livestock Research for Rural Developpement.*, 24, 161. <u>http://www.lrrd.org/lrrd24/9/adda24161.htm</u>
- Al-Sabbagh, T. (2009). Colostral immunoglobulin as affected by nutritional status in Border Licester Merino ewes deliver at Kuwait. *Global Veterinaria*, *3*(4), 281-285.

- Aktaş, A. H., & Doğan, Ş. (2014). Effect of live weight and age of Akkaraman ewes at mating on multiple birth rate, growth traits, and survival rate of lambs. *Turkish Journal of Veterinary and Animal Sciences*, 38(2), 176-182.
 <u>http://journals.tubitak.gov.tr/veterinary/</u>
- Benchohra, M., & Amara, K. (2016). Relationships between live weight and body condition in heavy and light rembi ewes under common feeding conditions. American-Eurasian J. Agric. & Environ. Sci., v. 16, n.10, p. 1623-1628.
- Caldeira, R. M., & Portugal, A. V. (2007). Relationship of body composition and fat partition with body condition score in Serra da Estrela ewes. *Asian-Australasian journal of Animal Sciences*, 20(7), 1108-1114. <u>https://doi.org/10.5713/ajas.2007.1108</u>
- Constantinou, A. (1989). Genetic and environmental relationships of body weight, milk yield and litter size in Damascus goats. *Small Ruminant Research*, 2(2), 163-174. https://doi.org/10.1016/0921-4488(89)90041-2
- Corner, R. A., Mulvaney, F. J., Morris, S. T., West, D. M., Morel, P. C. H., & Kenyon, P. R. (2013). A comparison of the reproductive performance of ewe lambs and mature ewes. *Small Ruminant Research*, *114*(1), 126-133. https://doi.org/10.1016/j.smallrumres.2013.05.018
- Corner-Thomas, R. A., Hickson, R. E., Morris, S. T., & Kenyon, P. R. (2014). The influences of live weight and body condition score of ewe lambs from breeding to lambing on the live weight of their singleton lambs to weaning. *Small Ruminant Research*, 119(1-3), 16-21. <u>https://doi.org/10.1016/j.smallrumres.2014.01.008</u>
- De, K., Swarnkar, C. P., Prince, L. L. L., & Ali, S. F. (2019). Interrelationship between late gestational ewe factor and early life lamb factors in semi-arid tropical region. *Tropical Animal Health And Production*, 51(1), 249-255. <u>https://doi.org/10.1007/s11250-018-1653-0</u>
- Demirel, M., Kurbal, Ö. F., Aygün, T., Erdogan, S., Bakici, Y., Yilmaz, A., & Ülker, H. (2004). Effects of Different Feeding Levels During Mating Period on the Reproductive. *Journal of Biological Sciences*, 4(3), 283-287.
- Dwyer, C. M. (2003). Behavioural development in the neonatal lamb: effect of maternal and birth-related factors. *Theriogenology*, *59*(3-4), 1027-1050. https://doi.org/10.1016/S0093-691X(02)01137-8.

- Dwyer, C. M., Conington, J., Corbiere, F., Holmøy, I. H., Muri, K., Nowak, R., ... & Gautier, J. M. (2016). Invited review: Improving neonatal survival in small ruminants: science into practice. *Animal*, 10(3), 449-459. <u>https://doi.org/10.1017/S1751731115001974</u>
- Gaias, G. (2013). Body condition score and body composition of Sarda dairy ewes. PhD thesis, Universita Degli Studi Di Sassari, Sassari, Italy, 138.
- Gaouar, S. B. S., Lafri, M., Djaout, A., El-Bouyahiaoui, R., Bouri, A., Bouchatal, A., Maftah,
 A., Ciani, E., & Da Silva, A. B. (2017). Genome-wide analysis highlights genetic dilution in Algerian sheep. *Heredity*, 118(3), 293-301.
- Gardner, D. S., Buttery, P. J., Daniel, Z., & Symonds, M. E. (2007). Factors affecting birth weight in sheep: maternal environment. *Reproduction*, *133*(1), 297-307. https://doi.org/10.1530/REP-06-0042
- Godfrey, K. M., & Barker, D. J. (2000). Fetal nutrition and adult disease. *The American Journal Of Clinical Nutrition*, 71(5), 1344S-1352.
- Gootwine, E., & Rozov, A. (2006). Seasonal effects on birth weight of lambs born to prolific ewes maintained under intensive management. *Livestock science*, *105*(1-3), 277-283.
- Gootwine, E., Spencer, T. E., & Bazer, F. W. (2007). Litter-size-dependent intrauterine growth restriction in sheep. *Animal*, 1(4), 547-564.
- Karakus, F., & Atmaca, M. (2016). The effect of ewe body condition at lambing on growth of lambs and colostral specific gravity. *Archives Animal Breeding*, 59, 107-112. <u>https://doi.org/10.5194/aab-59-107-2016</u>.
- Kenyon, P. R., Morel, P. C. H., & Morris, S. T. (2004). Effect of liveweight and condition score of ewes at mating, and shearing mid-pregnancy, on birthweights and growth rates of twin lambs to weaning. *New Zealand Veterinary Journal*, 52(3), 145-149.
- Kenyon, P. R., Revell, D. K., & Morris, S. T. (2006). Mid-pregnancy shearing can increase birthweight and survival to weaning of multiple-born lambs under commercial conditions. *Australian Journal of Experimental Agriculture*, 46(7), 821-825. <u>https://doi.org/10.1071/EA05329</u>
- Kenyon, P. R., Stafford, K. J., Jenkinson, C. M. C., Morris, S. T., & West, D. M. (2007). The body composition and metabolic status of twin-and triplet-bearing ewes and their fetuses in late pregnancy. *Livestock Science*, 107(2-3), 103-112.

- Kenyon, P. R., Maloney, S. K., & Blache, D. (2014). Review of sheep body condition score in relation to production characteristics. *New Zealand Journal of Agricultural Research*, 57(1), 38-64. http://dx.doi.org/10.1080/00288233.2013.857698
- Köycü, E., Sezenler, T., Özder, M., & Karadağ, O. (2008). The relationship between body weight and body condition score in Karacabey merino ewes. Tekirdag Zir. Fak. Derg, *Journal of Tekirdag Agricultural Faculty*, 5(1), 61-65. http://hdl.handle.net/20.500.11776/1400
- Le Frileux, Y., Pommaret, A., Hervieu, J., Morand-Fehr, P., Brousseau, J. Y., Coutineau, H., Dunord, M., Dupont, J.P., Grimault, Y., Broqua, B., & Vanquackebeke, E. (1995).
 Analyse de profils de l'état corporel des chèvres conduites dans différents systèmes d'alimentation. *Options Méditerranéennes*, 27, 151-160.
- Madani, T., Allouche, L., Saffidine, N., Belkasmi, F., & Semara, L. (2013). Maternal and neonatal behaviors of Ouled Djellal sheep breed and their effects on production parameters. *Small Ruminant Research*, 114(1), 46-50. https://doi.org/10.1016/j.smallrumres.2013.06.003
- McGovern, F. M., Campion, F. P., Lott, S., & Boland, T. M. (2015). Altering ewe nutrition in late gestation: I. The impact on pre-and postpartum ewe performance. *Journal of Animal Science*, 93(10), 4860-4872. <u>https://doi.org/10.2527/jas.2015-9019</u>
- Malik, R. C., Al-Khozam, N. M., & Abbas, S. A. (2013). Crossbreeding for Intensive Lamb Production: Reproduction, lamb survival and growth. Asian-Australian *Journal of Animal Science*, 13, 210-213.
- Mathias-Davis, H. C., Shackell, G. H., Greer, G. J., Bryant, A. I., & Everett-Hincks, J. M. (2013). Ewe body condition score and the effect on lamb growth rate. *Proceedings of the New Zealand Society of Animal Production*, 73, 131-135.
- Mellor, D. J. (1983). Nutritional and placental determinants of foetal growth rate in sheep and consequences for the newborn lamb. *British Veterinary Journal*, *139*(4), 307-324.
- Molina, A., Gallego, L., Plaza, M., & Gómez, C. (1991). The evolution of body condition score of Manchega breed ewes according to lambing season and birth type, and its effect on lamb growth. *Options Mediterraneennes. Serie A: Seminaires Mediterraneens* (CIHEAM), 13(1991), 77-84

- Mukasa-Mugerwa, E., & Ezaz, Z. (1992). Relationship of testicular growth and size to age, body weight and onset of puberty in Menz ram lambs. *Theriogenology*, 38(5), 979-988. https://doi.org/10.1016/0093-691X(92)90172-N.
- Neville, T. L., Caton, J. S., Hammer, C. J., Reed, J. J., Luther, J. S., Taylor, J. B., ... & Vonnahme, K. A. (2010). Ovine offspring growth and diet digestibility are influenced by maternal selenium supplementation and nutritional intake during pregnancy despite a common postnatal diet. *Journal of Animal Science*, 88(11), 3645-3656. https://doi.org/10.2527/jas.2009-2666
- Nicol, A. M., & Brookes, I. M. (2007). The metabolisable energy requirements of grazing livestock. *Pasture and supplements for grazing animals*, *14*, 151-172.
- Oldham, C. M., Thompson, A. N., Ferguson, M. B., Gordon, D. J., Kearney, G. A., & Paganoni, B. L. (2011). The birthweight and survival of Merino lambs can be predicted from the profile of liveweight change of their mothers during pregnancy. *Animal Production Science*, 51(9), 776-783.
- Ptácek, M., Duchácek, J., Stádník, L., Hakl, J., & Fantová, M. (2017 a). Analysis of multivariate relations among birth weight, survivability traits, growth performance, and some important factors in Suffolk lambs. *Archives Animal Breeding*, 60(2), 43-50. https://doi.org/10.5194/aab-60-43-2017
- Ptáček, M., Ducháček, J., Stádník, L., & Fantová, M. (2017 b). Effects of age and nutritional status at mating on the reproductive and productive traits in Suffolk sheep kept under permanent outdoor management system. *Czech Journal of Animal Science*, 62(5), 211-218.
- Roca Fraga, F. J., Lagisz, M., Nakagawa, S., Lopez-Villalobos, N., Blair, H. T., & Kenyon, P.
 R. (2018). Meta-analysis of lamb birth weight as influenced by pregnancy nutrition of multiparous ewes. *Journal of animal science*, *96*(5), 1962-1977.
- Russel, A. J. F., Gunn, R. G., & Doney, J. M. (1968). Components of weight loss in pregnant hill ewes during winter. *Animal Science*, 10(1), 43-51. https://doi.org/10.1017/S0003356100025927
- Russel, A. J. F., Doney, J. M., & Gunn, R. G. (1969). Subjective assessment of body fat in live sheep. *The Journal of Agricultural Science*, 72(3), 451-454.

- Sezenler, T., Özder, M., Yildirir, M., Ceyhan, A., & Yüksel, M. A. (2011). The relationship between body weight and body condition score in some indigenous sheep breeds in Turkey. The *Journal of Anim and Plant Sciences*, 21(3), 443-447.
- Staykova, G., Penchev, P., & Stancheva, N. (2013). Interrelationship between body condition score at different physiological statuses and some economic traits in the Caucasian sheep breed. *Bulgarian Journal of Agricultural Science*, 19(5), 1105-1111.
- Steinheim, G., Eikje, L. S., Klemetsdal, G., & Ådn⊘ y, T. (2008). Effect of birth weight, gender and litter characteristics on summer mortality in lambs of Norwegian breeds. Acta Agriculturae Scand Section A, 58(1), 45-50. 10.1080/09064700802066471
- Sušić, V., Pavić, V., Mioč, B., Štoković, I., & Ekert Kabalin, A. (2005). Seasonal variations in lamb birth weight and mortality. *Veterinarski arhiv*, *75*(5), 375-381.
- Vatankhah, M., Talebi, M. A., & Zamani, F. (2012). Relationship between ewe body condition score (BCS) at mating and reproductive and productive traits in Lori-Bakhtiari sheep. *Small Ruminant Research*, 106(2-3), 105-109.
- Wu, G., Bazer, F. W., Wallace, J. M., & Spencer, T. E. (2006). Board-invited review: intrauterine growth retardation: implications for the animal sciences. *Journal of Animal Science*, 84(9), 2316-2337. <u>https://doi.org/10.2527/jas.2006-156</u>
- Yilmaz, M., Altin, T., Karaca, O., Cemal, I., Bardakcioglu, H. E., Yilmaz, O., & Taskin, T. (2011). Effect of body condition score at mating on the reproductive performance of Kivircik sheep under an extensive production system. *Tropical Animal Health and Production*, 43(8), 1555-1560.
- Zidane, A., Niar, A., & Ababou, A. (2015). Effect of some factors on lamb's growth performances of the Algerian Ouled Djellal breed. *Livestockok Research for Rural Development*, 27(126). <u>http://www.lrrd.org/lrrd27/7/zida27126.html</u>.

Chapter 2: Effect of the mobilization of body reserves of ewes on their reproductive performances and on the growth of lambs in a low-input breeding system in the semi-arid region of Algeria

Abstract

Our study aims to investigate factors affecting body reserve mobilization and their impact on ewes' reproduction and lambs' growth performances, raised in low input production systems. We monitored eight measurements of body condition score (BCS) of 200 ewes during reproduction, lambing, lactating periods and lambs growth till weaning. The body condition score (BCS) of ewes increased after flushing and the best condition was found in the first third of gestation, the lowest coinciding with lambing. (BCS) of ewes changes very significantly with age, parity and litter size in favor of ewes aged from 2 to 4 years, multiparous and ewes with singleton. The BCS at breeding influences the reproduction parameters, it showed a significant effect on fertility (P <0.01) and fecundity (P <0.05). The best performance was observed in ewes with a BCS between 2 and 2.75, while at BCS <2 fertility and fecundity were moderate. Growth performances were also affected by the nutritional status of their mothers. BCS at lambing affected at p <0.000 lambs' birth weight. We also found that the more ewes are in good condition, the better is the weight of their offspring, until weaning. Understanding the effect of the factors that govern the variability of the performance of ewes reared in low input production systems will allow better control of their productivity and efficiency.

Keys worlds: Body condition score, ewes' reproduction, lambs' growth, low input system

Résumé

Notre étude vise à étudier les facteurs affectant la mobilisation des réserves corporelles et leur impact sur la reproduction des brebis et les performances de croissance des agneaux, élevés dans des systèmes de production à faibles intrants. Nous avons réalisé huit mesures du score de condition corporelle de 200 brebis pendant la reproduction, l'agnelage, les périodes de lactation et la croissance des agneaux jusqu'au sevrage. La note d'état corporel (NEC) des brebis augmente après flushing et le meilleur état était repéré au premier tiers de gestation, le plus bas coïncide avec le moment d'agnelage. La NEC des brebis évolue très significativement avec l'âge, la parité et la taille de la portée au profit des brebis âgées de 2 à 4 ans, les multipares et les brebis ayant des agneaux simples. La NEC au moment de la lutte avait influencé les paramètres de reproduction, elle a montré un effet significatif sur la fertilité (P <0,01) et la fécondité (P <0,05). Les meilleures performances ont été observées chez les brebis avec une NEC comprise entre 2 et 2,75, tandis qu'à NEC <2 la fertilité et la fécondité étaient modérées. Les performances de croissance également étaient affectés par le l'état nutritionnel de leurs mères, La NEC a l'agnelage agit à p<0.000 sur le poids à la naissance. On a constaté également que plus la brebis en meilleure état d'embonpoint plus les poids de leurs descendances est meilleure et cela jusqu'au sevrage. Comprendre l'effet des facteurs qui

régissent la variabilité des performances des brebis élevées en systèmes de production à faibles intrants va permettre de mieux maitriser leur productivité et efficience.

Mots clés: Notes d'état corporel, reproduction des brebis, croissance des agneaux, système low input

1. INTRODUCTION

Sheep farming systems in semi-arid regions of Algeria are agro-pastoral systems exploiting the resources of the farm (low input), characterized by a seasonal, variable and poorly synchronized supply of fodder with the dynamics of sheep needs; the available pastoral resources are partly based on spontaneous annual vegetation of natural pastures (**Boudebza** *et al.*, **2016**) generating low animal productivity (**Bencherif**, **2011**). In this case, the modalities of accumulation and mobilization of reserves in ewes are a determining element of flock performance and consequently of the sustainability of production systems.

Body condition scoring (BCS) is an indirect method of measuring body condition and is used to study the evolution of body reserves along a production cycle. This measure, recommended by several authors such as **Gibon (1981)**, **Frutos (1997)**, **Calavas** *et al.* (1998) and **Zoukekang (2007)**, appears to be a diagnostic tool for feeding systems and, according to **Bocquier et** *al.*

BCS is also a proxy for animal health according to **Berry** *et al.*(2007) and according to **Ollion** *et al.*(2016) assesses the ability to cope with external stressors and survive in restricted nutritional environments.

In this context, our study aims to determine the general evolution during the production cycle of the BC of ewes and the factors of its variation in the Ouled Djellal breed on the one hand, and on the other hand, to show its effect on the reproductive performance and the growth performance of lambs in a pastoral system of a farm located in the semi-arid region of Algeria.

2. MATERIALS AND METHODS

A group of 200 ewes was the subject of this study; all the animals received the same feed ration: pasture on the rangelands plus a supplementation in the sheepfold with straw, hay and crushed barley. The group was subjected to body condition scoring (BCS) according to **Russel** *et al.* (1969) scale, from 0 to 5, during one production cycle. Eight measurements of body condition were taken during breeding (2), at parturition (1) and then at each month until weaning, which was done at 5 months (5). Ewes were classified according to their BCS into

three classes (<2, 2-2.75, \geq 3) for the study of reproductive performance, and into different classes (<1.75, 1.75-2, >2) for the study of growth performance. Scores were assigned to the nearest 0.25 units, by the same technician.

The evolution body condition' profiles and lamb growth parameters, weight and average daily gain (ADG) were performed using the general linear model (GLM) with repeated measures. The study of the effect of BCS on fertility was performed by the « Khi2 » independence test, its effect on individual fertility, fecundity and prolificacy was performed with the GLM. The LSD (least significant difference) test was used to compare the means. The significance level was set at p<0.05.

The application of the analyses on the body condition required the classification of the data, for that an automatic classification method TWOSTEP was conducted and led to a better determination of homogeneous groups. The data from the experiment were processed using the Statistical Package for Social Sciences (SPSS) version 23.

3. RESULTS AND DISCUSSION

3.1. Profile of body condition evolution of ewes

The evolution of the average BCS of ewes during a production cycle is summarized in Table 2.1.

Table 2.1. Average body condition scores (BCS) of ewes by physiological stages during a production cycle (±standard deviation SD, standard error SE).

Physiological stage	Ν	Average	SD	SE	
Before flushing (BCS1)	200	2,09	,58	,04	
At breeding (BCS 2)	200	2,53	,73	,05	
At parturition (BCS 3)	191	1,75	,50	,04	
^{1st} month of lactation (BCS 4)	191	1,87	,57	,04	
^{2nd} month of lactation (BCS 5)	191	1,82	,53	,04	
^{3rd} month of lactation (BCS 6)	187	1,80	,51	,04	
^{4th} month of lactation (BCS 7)	187	1,77	,50	,04	
Weaning (BCS 8)	187	1,83	,57	,04	

N: total number of ewes

The pattern of evolution of the ewes' BCS is characterized by an increase before and during breeding, between BCS1 and BCS2 (2.09 ± 0.918 to 2.53 ± 0.925), then a significant drop was identified at the time of parturition (1.75 ± 0.797). This was followed by a slight increase (1.87 ± 0.880) during the first month of lactation, followed by a slight relapse in BCS until weaning (1.83 ± 0.851).

From our results, it can be seen that the evolution of BCS varies according to the physiological stage; in accordance with the results of **Le Frilleux** *et al.* (1995), who also observed that the best state of fatness takes place after flushing, while the lowest coincides with the time of lambing, which according to the author corresponds to the most critical moment of the production cycle (Meredef and Madani, 2015).

3.2. Effect of body condition on reproductive performance

The effect of body condition at breeding on reproductive performance is shown in Table 2.2.

Table 2.2. Effect of body condition (BC) of ewes, at breeding, on herd' reproductive performances and individual fertility of Ouled Djellal ewes.

			BCS Classes	Percentage	Signification
			< 2	85,70%	
		Fertility	2-2,75	95%	P <0.01
			>2,75	100%	
S			< 2	37%	
ance	Herd	Fecundity	2-2,75	52%	P<0,001
orm			>2,75	109%	
perf			< 2	136%	
ive		Prolificacy	2-2,75	125%	NS
oduct			>2,75	119%	
Reproductive performances			Classes	BCS	Signification
			Early fertile	2,48 ±0,7	
	Individual	Fertility	Average fertility	$2,74 \pm 0,68$	P <0.05
			Lately fertile	$2,\!28 \pm 0,\!7$	

NS: not significant *p*<0.001: highly significant, *p*<0.01: highly significant, *p*<0.05:significant.

Our results show a significant effect of BCS at breeding on fertility and fecundity at P<0.01 and P<0.001 respectively, however, it showed no significant effect on prolificacy; the best rates were observed in ewes with BCS greater than 2.75. A lesser effect of BCS was observed on individual fertility at P<0.05 in favor of ewes with a BCS mean of 2.48 ±0.7.

Our results are consistent with those of **Pryce and Coffey (2001)** who found a strong relationship between BCS and reproductive parameters in cows. In ewes also fertility increases with BCS increasing (**Bocquier** *et al.*,**1993 and Zoukekang, 2007** and **Yelmaz, 2011b**). Same for fertility; **Yelmaz et** *al.*(**2011a**) and **Yelmaz et** *al.*(**2011b**) noticed that better EC at the time of breeding leads to better fertility in goats and ewes respectively.

From our results, the best performance is obtained at BCS greater than 2.75, and then decreases sharply when it's less than 2. **Ducker and Boyd (1977); Forcada** *et al.*(1992) observed better fertility in females with BCS greater than 3 at mating than in those with BCS less than 2. **Castonguay (2006)** also showed that better fertility is obtained at BCS greater than or equal to 2.5, and it is lower in those with lesser body conditions.

Good body conditions at breeding results in better fertility and fecundity rates. This is explained by **Moeini** *et al.* (2014) who found the significant effect of BCS on FSH concentration in goats; **Webb** *et al.*(2004) also showed that good BCS is necessary to maintain cyclicity, optimize oocyte quality and embryo survival.

3.3. Effect of body condition on individual fertility

The effect of variation in body condition (dynamic effect) of ewes between physiological stages is as important as its static effect (**Le Frilleux** *et al.*, **1995**), for this reason the evolutionary profiles of BCS according to individual fertility were studied and three profiles were obtained (figure 2.1).



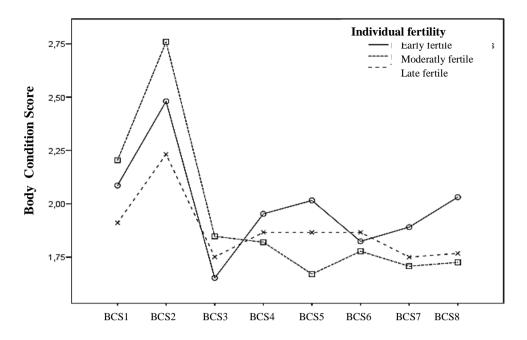


Figure 2.1. Patterns of body condition (B) of ewes according to their individual fertility

- (i) The profile of early fertile ewes (64) includes ewes with average BCS at the time of breeding. Compared to the other groups, these ewes give more priority to reproduction and mobilize more body reserves until they reach a minimum BCS (1.5) at the time of parturition. However, they have the ability to reconstruct their reserves more quickly '*Best recovery*'.
- (ii) The moderately fertile ewes (82) are those that are fat at the time of breeding (BCS above 2.75) and keep superiority until the first month postpartum. This group mobilizes more their body reserves for lactation than for reproduction, with however an average fertility although they keep a stable BCS (1.75) after lambing. In fact, they ensure an important accumulation of reserves from the 3rd month of lactation.
- (iii) Ewes that are lean at the time of breeding (38) have late individual fertility. These ewes have the least fluctuating profile, reflecting a management characterized by maintaining body reserves in a more constant range, such as ewes in the first group '*same driven mecanism*', they accumulate rapidly after parturition but with a priority given to survival.

It can be seen that it is not the ewes with the best BCS that have the best individual fertility, but those that come up well during critical periods with an average overweight condition at breeding. This can be confirmed by **Lacerda** *et al.* (2018) who found a negative impact of the size increasing of Nelore ewes on their reproductive performances, and **De** *et al.* (2019) who

showed that ewes with BCS more than 4 tend to be sterile. From our results, we also find that, body condition at breeding is a good indicator not only of fertility but also of the mechanism of mobilization of body reserves during the production cycle.

3.4. Effect of body condition on growth performance

The effect of BCS at parturition (BCS3) as well as the effect of total ewe score (from a global classification of different takes) was tested on lamb growth. The static effect of BCS 3 on lamb weights and ADG from birth to weaning is shown in Table 2.3.

BCS3 acts at p<0.000 on birth weight, however, its effect on ADG is limited to that of 10 days and 30 days (p<0.05). We also found that as the BCS of the ewes increases the weights and ADG of their offspring are better in accordance with the results of **Kenyon (2012)**, however for his case, the effect of BCS did not show significance.

Table 2.3: Effect of body condition (BC) of ewes at parturition on lamb growth(weight/ADG). (± Standard deviation SD)

	BCS	Weight (kg)	Р	ADG (g)	Р		
		$Avg \pm SD$		$Avg \pm SD$			
	Very Lean	3.37±1.01					
0 day	Lean	3.82±0.86	<0.000	_	_		
	Moderate	4.10±0.78					
	Very Lean	5.20±1.55		173.37±93.15			
10 days	lean	5.81±1.49	<0.000	199.23±101.34	0.09		
	Moderate	6.52±1.12	-	233.23±78.03			
	Very Lean	7.40±2.34		110.83±60.37			
30 days	Lean	8.27±2.32	<0.000	122.91±68.87	<0.05		
	Moderate	9.73±2.21	-	160.16±77.03			
	Very Lean	11.45±3.35		134.03±55.46			
60 days	Meager	12.77±3.58	<0.000	149.93±69.11	>0.05		
	Moderate	15.01±3.61	-	176.13±78.52			
	Very Lean	15.39±4.37		128.77±75.76			
90 days	Lean	16.77±4.44	<0.000	127.46±57.41	>0.05		
	Moderate	19.49±4.35	-	149.46±58.58			
	Very Lean	18.28±4.71		89.79±63.02			
120 days	Lean	19.58±5.00	<0.001	89.58±56.34	>0.05		
	Moderate	22.33±4.64	-	94.62±45.78			
	Very Lean	20.66±5.35		79.37±43.78			
Weaning	Lean	21.82±5.44	<0.000	74.67±71.63	>0.05		
	Moderate	25.17±5.09		94.52±53.11			

p > 0.05: not significant, p < 0.001: highly significant, p < 0.01: highly significant, p < 0.05: significant.

The study of the effect of BCS3 as well as overall BCS on weight and ADG evolution profiles and results are shown in figures 2.2 and 2.3 respectively.

Chapter 2. Effect of mobilization of body reserves of ewes on production performances

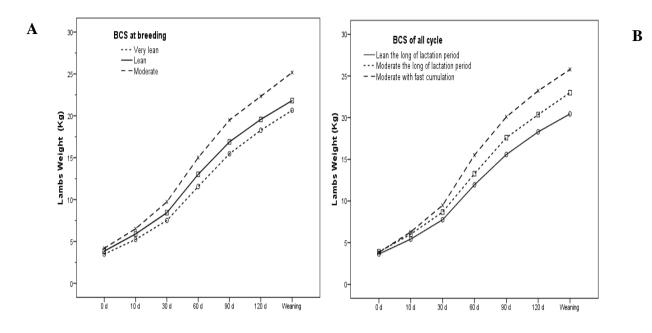


Figure 2.2.Evolution of weight according to body condition (BC) at lambing (A) and total body condition (BC) (B)

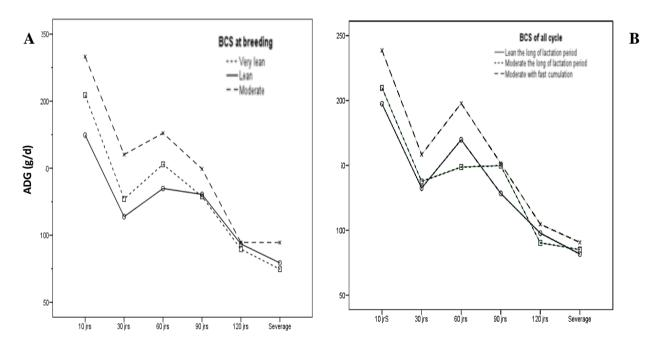


Figure 2.3: Evolution of average daily gain (ADG) by body condition (BC) at lambing (A) and total body condition (BC) (B)

Average weights and daily gain are related to body condition through milk production (**Molina** *et al.*, **1991**). In lambs from lean and very lean ewes, given the decrease in milk production of the dams, the weight and ADG curves are lower than those of lambs from ewes with average BC. This is confirmed by **Erdem** *et al.* (2015) who had found that BCS ≤ 3 is

ideal for higher milk production. Good body condition at lambing was also recommended by **De** *et al.* (2018) to produce lambs with higher birth weight and growth potential. **Corner Thomas** *et al.* (2014) also found that ewes with a BCS greater than 2.0 resulted in higher live weight of lambs at weaning.

The growth trend profiles (weight/ADG) show that the better is the BCS of their mothers, the higher the trend in their evolution. It was also noticed that the BCS at the time of lambing affects growth in the same way as the average BCS which includes all the catches made during the whole production cycle. This shows the importance of body condition at lambing and its effect on growth that can be generalized over the whole period. Some authors had noted the positive effect of BCS of the ewe at the time of breeding on the birth and weaning weight of her offspring. Atti *et al.* 1995; Malik *et al.* 2000). Moeini *et al.* (2014) had recommended a BCS of 3.0 at the time of mating to optimize the profitability of Merghoz goats and their kids.

4. CONCLUSION

Our results show the importance of body condition and its significant effect on flock fecundity, fertility and individual ewe fertility. A BCS of 2.75 at breeding is recommended for better reproductive performances. Thus, BCS at parturition affects the weight of lambs at birth and at each intake until weaning.

Furthermore, our study shows that the mechanisms of body reserve management can be explained by the priorities of the three vital functions (reproduction, lactation and survival), which can vary from ewe to ewe. The general pattern of BCS evolution showed ewes that give more priority to reproduction and others to lactation and lamb survival

In order to control and improve the performance of ewe reproduction and lamb growth, the use of the BC tool will allow establishing feeding strategies and practical recommendations based on threshold scores related to each phase of the cycle. This leads to the usefulness of better understanding the strategies or mechanisms of body reserves management for a better management of flocks according to the objectives of the breeding farms. Knowing the sources of variability in the mobilization of ewe reserves will allow us to identify the most efficient ewes; those that adapt to the breeding conditions and give better reproductive and growth performances.

REFERENCES

- Atti, N., &Abdennabi, L. (1995). Body condition and performance of the Barbarine sheep breed. *Opt. Med*, 6, 75-80.
- Bencherif, S. (2011). Pastoral *livestock* and cereal farming in the Algerian steppe Evolution and development possibilities. PhD thesis, *Institut des Sciences et Industries du Vivant et de l'Environnement, (Agro ParisTech),* 294.
- Berry, D. P., Lee, J. M., Macdonald, K. A., Stafford, K., Matthews, L., & Roche, J. R. (2007). Associations among body condition score, body weight, somatic cell count, and clinical mastitis in seasonally calving dairy cattle. *Journal of Dairy Science*, 90(2), 637-648.
- Bocquier F, Theriez M, PracheS and relurut A. 1988. Alimentation des bovins, ovins et caprins (R. Jarrige, ed.). *INRA publications*. Paris. 471.
- Bocquier, F., Kann, G., &Thimonier, J. (1993). Effects of body composition variations on the duration of the postpartum anovulatory period in milked ewes submitted to two different photoperiods. *Reproduction Nutrition Development*, *33*(4), 395-403.
- Boudebza, A., Abdeldjelil, M. C., Arzour, N., Benazzouz, H., &Bensegueni, A. (2016).
 Relationship between body condition score at different physiological stages and productive and reproductive performance in Ouled Djellal ewes. In *Mediterranean Options. SeriesA:Mediterranean Seminars*. CIHEAM-IAMZ, zaragoza (Spain)/FAO/INRA/CIRAD/Montpellier SubAgro/ICARDA/AGROPOLIS/CITA/INIA. 637-642.
- Calavas, D., Sulpice P., Lepetitcolin E., & Bugnard F. (1998). Fidelity appreciation of the practice method of notation the body condition of the ewes in a professional setting. *Vet Res.* 29 (2):129-138.
- Castonguay F. 2006. La reproduction chez les ovins. Université Laval: Québec, 154.
- Corner-Thomas, R. A., Ridler, A. L., Morris, S. T., & Kenyon, P. R. (2015). Ewe lamb live weight and body condition scores affect reproductive rates in commercial flocks. *New Zealand Journal of Agricultural Research*, 58(1), 26-34.

- De, K., Swarnkar, C. P., Prince, L. L., & Ali, S. F. (2019). Interrelationship between late gestational ewe factor and early life lamb factors in semi-arid tropical region. *Tropical animal health and production*, 51(1), 249-255.
- Ducker, M. J., & Boyd, J. S. (1977). The affect of body size and body condition on the ovulation rate of ewes. *Animal Science*, 24(3), 377-385.
- Erdem, H., Atasever, S., & Kul, E. (2015). Relationships of body condition score with milk yield and reproduction traits in Simmental cows. Review. 21: 231-234.
- Forcada, F., Abecia, J. A., & Sierra, I. (1992). Seasonal changes in estrus activity and ovulation rate in Rasa Aragonesa ewes maintained at two different body condition levels. *Small Ruminant Research*, 8(4), 313-324.
- Frutos, P., Mantecón, Á. R., & Giráldez, F. J. (1997). Relationship of body condition score and live weight with body composition in mature Churra ewes. Animal Sciences. 64:447-452.
- Gibon, A. (1981). Breeders' practices and breeding results in the central Pyrenees. Logic of herd management and possibilities of improvement. Thesis, National Agronomic Institute, Paris Grignon, France, 106.
- Kenyon, P. R., Hickson, R. E., Hutton, P. G., Morris, S. T., Stafford, K. J., & West, D. M. (2012). Effect of twin-bearing ewe body condition score and late pregnancy nutrition on lamb performance. *Animal Production Science*, 52(7), 483-490.
- Lacerda, V. V., Campos, G. S., Roso, V. M., Souza, F. R. P., Brauner, C. C., &Boligon, A. A. (2018). Effect of mature size and body condition of Nelore females on the reproductive performance. *Theriogenology*, 118, 27-33
- Le Frileux, Y., Pommaret, A., Hervieu, J., Morand-Fehr, P., Brousseau, J. Y., Coutineau, H., Dunord, M., Dupont, J. P., Grimault, Y., Broqua, B., &Vanquackebeke, E. (1995). Analysis of body condition profiles of goats kept under different feeding systems. *Options Méditerranéennes*, 27, 151-160.
- Malik, R. C., Al-Khozam, N. M., & Abbas, S. A. (2000). Crossbreeding for intensive lamb production: reproduction, lamb survival and growth. Asian Australasian Journal Of Animal Sciences, 13, 210-213.

- Meredef, A., &Madani, T. (2015). Body reserve dynamics of OuledDjellal sheep in semi-arid zone. *Livestock Research for Rural Development*, 27(4).
- Moeini, M. M., Kachuee, R., &Jalilian, M. T. (2014). The effect of body condition score and body weight of Merghoz goats on production and reproductive performance. *Journal. Animal. Poultry Sciences*, 3(3), 86-94.
- Molina, M. P., Sanna, A., Molle, G., Branca, A., Ruda, G., &Casu, S. (1991). Evolution of the body condition of Sardinian ewes during lactation and relationship with productivity under intensive rearing conditions. *Mediterranean Options*. 13, 97-102.
- Ollion, E., Ingrand, S., Delaby, L., Trommenschlager, J. M., Colette-Leurent, S., & Blanc, F. (2016). Assessing the diversity of trade-offs between life functions in early lactation dairy cows. *Livestock Science*, 183, 98-107.
- Pryce, J. E., Coffey, M. P., & Simm, G. (2001). The relationship between body condition score and reproductive performance. *Journal of Dairy Science*, *84*(6), 1508-1515
- Russell, A. J. F., Doney, J. M., & Gunn, R. G. (1969). Subjective assessment of body fat in live sheep. *The Journal of Agricultural Science*, 72(3), 451-454.
- Webb, R. P. C. G., Garnsworthy, P. C., Gong, J. G., & Armstrong, D. G. (2004). Control of follicular growth: local interactions and nutritional influences. *Journal of Animal Science*, 82 (13), 63-74.
- Yilmaz, M., Erdogan, G., Bardakcioglu, H. E., Taskİn, T., &Altin, T. (2011 a). Affect of BCS at mating on some reproductive performance of Saanen goat under raised semi intensive conditions. *Journal of Animal and Veterinary Advances*, 10(22), 2909-2912.
- Yilmaz, M., Altin, T., Karaca, O., Cemal, I., Bardakcioglu, H. E., Yilmaz, O., & Taskin, T. (2011b). Effect of body condition score at mating on the reproductive performance of Kivircik sheep under an extensive production system. *Tropical Animal Health and Production*, 43(8), 1555-1560.
- Zoukekang, E. D. (2007). Body condition of the ewe: relationships with reproductive performance and practical applications in a pastoral prealpine system. Dissertation. MasterProductions Animales en Régions Chaudes, Montpellier SupAgro (*Montpellier*), 140.

Chapter 3 : Application of dynamic models for the growth modeling of Oueld Djellal lambs: analysis of some variation factors

Résumé

La présente étude a été réalisée pour comparer des modèles mathématiques afin de décrire la courbe de croissance chez les agneaux Ouled Djellal. À cette fin, cinq modèles connus (Gompertz, Logistique, Verhulst, Mitcherlich et Monomolecular) ont été testés pour évaluer et calibrer les courbes de croissance de 214 agneaux Ouled Djellal maintenus dans une ferme commerciale dans la région semi-aride Algérienne. Les enregistrements relatifs aux contrôles de poids ont été recueillis, à la naissance, à 10 jours puis tous les mois jusqu'à l'âge de 5 mois. Nos résultats montrent les même profils d'évolution du poids chez les mâles et les femelles avec un niveau de croissance relativement plus élevé chez les mâles expliquant la modélisation par sexe. Gompertz et Logistique, étaient les meilleurs paramètres et ont été retenus pour la prédiction de la courbe de croissance des agneaux Ouled Djellal. Cependant, Verhulst, Mitcherlich et Monomoléculaire ont été exclus. En conclusion les modèles retenus peuvent être considéré comme outils de control et de prédiction du phénomène de croissance des agneaux Ouled Djellal permettant le suivi des taux de croissance et la planification des opérations de gestion.

Mots clés: Modélisation, courbe de croissance, Ouled Djellal, agneaux

Abstract

The present study was carried out to compare mathematical models in order to describe the growth curve of Ouled Djellal lambs. For this purpose, five commonly used models (Gompertz, Logistic, Verhulst, Mitcherlich and Monomolecular) were tested to evaluate and calibrate the growth curve of 214 Ouled Djellal lambs maintained at commercial farm in the semi aride region of Algeria. Records relating to weight controls were collected from birth to 10 days then every month until 5 months of age. Our results showed the same trend for males and females weight evolution curves with a relatively higher level of growth of males explaining the sex-wise modeling. Gompertz, and the Logistic models were the best fit growth models for to describe the evolution of growth all lambs, they provided the best parameters compared to other models and were retained for the prediction of the growth curve of Ouled Djellal lambs. However, Verhulst, Mitcherlich and Monomolecular were excluded. In conclusion, the selected models can be considered as tools for control and predicting of growth phenomenon of Ouled Djellal lambs, making possible monitoring growth rates and planning of management operations.

Key Words: Modeling, growth curves, Ouled Djellal, lambs

1. INTRODUCTION

In Algeria, sheep are the leading supplier of red meat (**Zouyed and Benmakhlouf, 2005**) however its production level is far to fit the population' requirements. Still, promoting the production and quality of meat comes through improving breeding conditions, animal welfare

and performances monitoring. Monitoring is a management tool most necessary either way animals are intended to breeding or fattening. It begins at an early age, more often from birth, by rigorous control mainly of their growth performances. The use of prediction models serves to quickly identify deficiencies and promote corrections and improvements of sheep breeding strategies (**Akbas** *et al.*, **1999; Bilgin** *et al.*, **2004**), It helps to draw a convenient feeding schedule to achieve fixed goals (**Dominguez-Viveros** *et al.*, **2019**).

Mathematical models nowadays occupy an important place in agricultural research. In animal production filed, notably animal growth, many models have been developed. **Brunner and Kühleitner, 2020** have identified approximately 32,000 papers related to the use for sheep growth modeling. Their degree of complexity and their level of integration of knowledge regarding physiological mechanisms vary according to their assigned objectives. However, taking biological processes at fines scales; hence at a low level of aggregation of the models; can constitute a source of uncertainty on used parameters values and affect consequently the operational trait of a model (**Hoch and Agabriel, 2004**). Simulation studies by **Goshu (2008)** indicate that the growth functions are flexible and match with data set, recommending that the choice of a model should be done in a prudent manner depending on the studied biological phenomenon.

Application of dynamic models to predict Oueld Djellal lambs' growth trends can give a theoretical support for decision makers for a best planning of feeding, vaccination, genetic selection or other interventions and help determine the optimum time for breeding, sale or slaughter lambs. It is in this perspective that this study was conducted, through a dynamic modeling approach, we aimed to propose and calibrate a set of models described in the literature by comparing them with the results obtained in a commercial farm in the semi arid region of Algeria.

2. MATERIAL AND METHODS

2.1. Animal Material

A total of 214 lambs, divided equally between males and females, were followed for 5 months of growth on farm. Weights at birth (P0), at 10days, at one, two, three, four and five months were taken and the growth rate was also calculated. Lambs monitored were classified according to three criteria; birth weight, body condition score (BCS) of their mothers at lambing and birth season. Indeed, the classification (table 3.1) showed that males were heavy

at birth while females are light or medium. However, male lambs are often offsprings of lean mothers at parturition compared to females, which were born to ewes with medium BCS. According to the season, we noticed the dominance of autumn births, which represent more than 80% regardless of sex.

Tableau 3.1. Distribution of lambs monitored according to certain criteria linked to the lamb, ewes or environment.

Factor	Modalities	Tota	1	Mal	e	Female		
T'actor	Wiodanties	Number	%	Number	%	Number	%	
Sex	Male	106	51.8	-	-	-	-	
SEX	Female	108	48.2	-	-	-	-	
Lambs birth	light	73	32.9	36	31.6	37	34.3	
weight	moderate	71	32.0	34	29.8	37	34.3	
weight	heavy	78	35.1	44	38.6	34	31.5	
	lean	98	44.1	55	48.2	43	39.8	
Ewes' BCS	average	91	41.0	42	36.8	49	45.4	
	Obese	33	14.9	17	14.9	16	14.8	
Birth saasan	Spring	30	13.4	15	12.9	15	13.9	
Birth season	Autumn	194	86.6	101	87.1	93	86.1	

2.2. The tested growth models

In our study, five known models were selected to model and calibrate lambs' growth, their equations are shown below. "Nonlinear regression" procedure of SPSS software was used for the parameter estimation. The number of iterations was not initially set; the calculation stops after the stability of all the parameters. Each model is represented by the parameter estimators as well as the standard error of the estimate from which the confidence level of the estimator can be determined.

Gompertz : $Weight = a * e^{(-b*e^{(-k*age)})}$

Logistic: $Weight = a * (1 + e^{(-k*Age)})^{(-m)}$

Verhulst: $Weight = \frac{a}{(1+b*e^{(-k*Age)})}$

Mitcherlich: $Weight = a - b * k^{Age}$

Monomolecular: $Weight = a * (1 - b * e^{(-k*Age)})$

2.3. Evaluation of models' goodness of fit

The models established are subjected to an evaluation by the following parameters:

- Efficiency: it is the equivalent of the coefficient of determination in linear regression

$$R^{2} = 1 - \frac{\sum_{i=1}^{n} (y_{i} - \hat{y}_{i})^{2}}{\sum_{i=1}^{n} (y_{i} - \overline{y}_{i})^{2}} = 1 - \frac{MSE}{Var(y)(N-1)/N}$$

- MSE: is the SCE relating to the size of the sample; it's the average of the quadratic deviations from the predicted values

$$MSE = \frac{1}{N} \sum_{i=1}^{n} (y_i - \hat{y}_i)^2$$

- RMSE: it is the square root of the MSE; it has the same unit as the actual value of the parameter.

$$RMSE = \sqrt{\frac{1}{N} \sum_{i=1}^{n} (y_i - \hat{y}_i)^2}$$

- MAE : it's the absolute mean error; it is less used compared to RMSE

$$MAE = \frac{1}{N} \sum_{i=1}^{n} |y_i - \hat{y}_i|$$

- The bias : is the square of the difference between the actual and predicted means

$$Bias^{2} = \left(\frac{1}{N}\sum y_{i} - \frac{1}{N}\sum \mathfrak{P}_{i}\right)^{2}$$

- Akaïke information critaria

$$AIC = n * log(MSE) + 2 * p$$

3. RESULTS

3.1. General shape of the growth curve of Ouled Djellal lambs

Lambs of Ouled Djellal breed have a birth weight of 3.7 ± 1.0 kg; with a significant difference of 100g observed between males and females. Similar results were reported in the same region by **Boukhalfa and Boukhames (2014)** and **Ben Hamouda (2012)** in Tunisia, for respectively, Oueld Djellal and Barbarine sheep breed. While **Boussena** *et al.* (2013) reported much higher birth weights (4.5 kg) for Ouled Djellal breed in Constantine region. At 3 months of age, lambs register 16.6 ± 4.8 kg and reach more than 21.9 ± 5.5 kg at 5 months of age. Analysis of trend of growth shows that the same pattern is observed in males and females with a relatively higher level for males. This finding is also reported by several authors (**Boukhalfa and Boukhames, 2014; Boussena** *et al.*, 2013; Laib and Yahi, 2008).

The average daily gain during the follow-up period is approximately 128.4 ± 79.3 g/day. The follow-up period can be divided into 3 phases; before 30 days, when growth was maximum with remarkable superiority of males. Between 30 and 90 days, a phase of stability and both sexes register average growth rates, while the difference within sex started after 60 days of age. After 90 days, the lambs reduce their growth to less than 100 g/day, the minimum is observed at weaning (figure 3.1). The same observations are noted in Constantine region by **Boussena** *et al.* (2013).

The effect of sex on lambs' weight pattern is remarkably observed for autumn births, lambs with moderate to heavy birth weight are generally coming from ewes with higher BCS (figure 3.2). The differences, in ultimate value, increased with age and represent less than 1 kg before the first month of age and 2 kg or more after the age of 3 months.

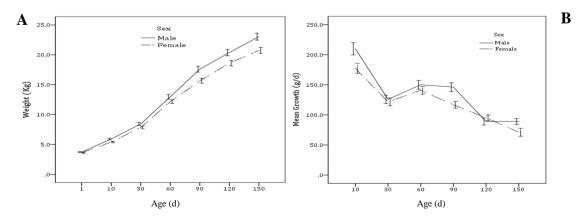


Figure 3.1. Evolution of weight (A) and average daily gain (B) of lambs by sex

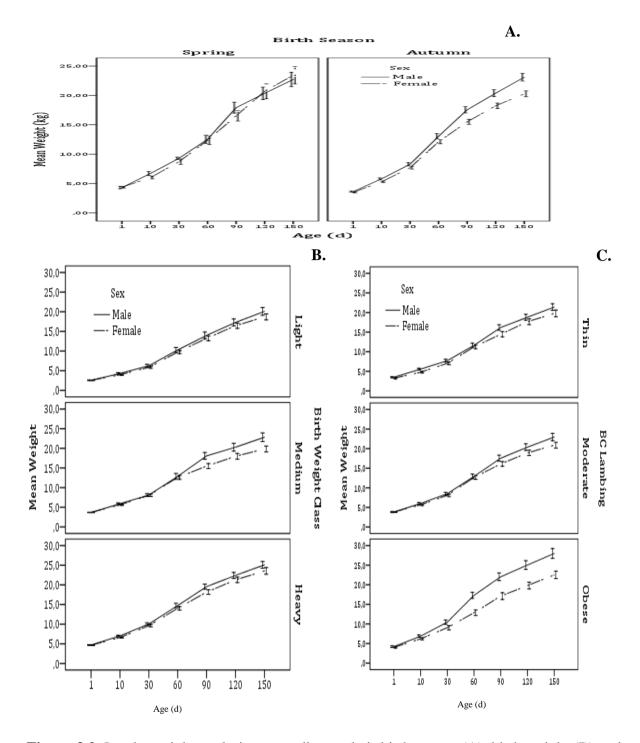


Figure 3.2. Lambs weight evolution according to their birth season (A), birth weight (B) and the body condition of their mothers (BCS) (C)

3.2. Estimated parameters of five growth models by sex of lambs

The parameters of the prediction of models according to lambs' sex are shown in table 3.2. Indeed, the asymptomatic values (a) are relatively greater for males for all different models. The gender-related weight differences vary from 2 to 3 kg. The estimation errors for the parameter also vary from 2% to 14% and are relatively small for females. However, the

results showed that the Verhulst, Logistic and Gompertz models present the lowest error rates for this parameter. Compared with real data, the Mitcherlich and Monomolecular models overestimate weaning weight.

The parameter describing the growth shape (b/m) has lower error rates, except for Mitcherlich's model, where we found a high error rate, while the other models recorded error rates less than 3%. The relative growth (k) is comparable between males and females. The differences are almost nonexistent. The error rates vary between 7% (Gompertz, Logistic and Verhulst) and 20% (Monomolecular). The first inflection point of the growth curve occurs around the age of 17 days for males and 24 days for females corresponding to a weight of 9 and 13 kg respectively. Regardless of the model, inflection point takes place later and is relatively higher in males compared to females.

	Sex	$a \pm SE$	$b/m \pm SE$	$K\pm SE$
Common to	Male	27,22(1,22)	1,90(0,055)	0,016(0,001)
Gompertz	Female	24,36(1,00)	1,84(0,05)	0,016(0,001)
Logistia	Male	25,79(0,94)	2,62(0,077)	0,020(0,001)
Logistic	Female	23,15(0,77)	2,57(0,07)	0,020(0,001)
Varbulat	Male	24,43(0,68)	4,56(0,26)	0,027(0,002)
Verhulst	Female	22,02(0,57)	4,29(0,23)	0,027(0,002)
Mitcherlich	Male	36,16(4,14)	32,64(3,99)	0,994(0,001)
WITCHEFTICH	Female	13,33(0,27)	33,47(17086)	0,290(148)
Monomoleculaire	Male	40,41(5,71)	0,91(0,011)	0,005(0,001)
wonomoleculaire	Female	34,76(4,19)	0,9(0,01)	0,005(0,001)

Table 3.2. Models' parameters according to the sex of lambs (SE)

3.3. Variability of parameters according to factors relating to lambs, ewes and environment

3.3.1. Effect of lambs' birth weight

The estimated parameters vary greatly according to the lambs' birth weight (Table 3.3). Indeed, the parameter (a) increases with the increase of the birth weight while the parameter (b/m) inversely decreases. The differences are equivalent to 3-4 kg for the parameter (a) and 0.45 to 0.60 points for the parameter (b/m). However, the parameter (k) is comparable between P0 classes for the same sex and model. According to the results shown in the table, the error rates decrease with weight at birth for parameters (a) and (b/m) by the equivalent of 2 to 6% for males and 0.5 to 3% for females. The Mitcherlich and Monomolecular models showed different trends with a large value of the parameter (a) and (b) recorded in light lambs, whose estimation error rates are very high and can reach levels of 60%.

	Sex	Birth weight	$a \pm SE$	$b/m \pm SE$	$k\pm SE$	
		Light	25,79(2,78)	2,19(0,115)	0,014(0,002)	
Gammarta	Male	Moderate Heavy	26,53(1,95) 29,16(1,59)	1,92(0,101) 1,76(0,065)	0,017(0,002) 0,016(0,002)	
Gompertz		Light	23,75(1,94)	2,16(0,091)	0,015(0,002)	
	Female	Moderate	22,01(1,15)	1,72(0,077)	0,018(0,002)	
		Heavy	27,59(1,56)	1,73(0,065)	0,016(0,002)	
		Light	23,98(2,05)	3,01(0,157)	0,018(0,002)	
	Male	Moderate	25,22(1,49)	2,65(0,141)	0,021(0,002)	
Logistic		Heavy	27,76(1,22)	2,42(0,09)	0,020(0,002)	
Logistic		Light	22,16(1,44)	2,97(0,126)	0,019(0,002)	
	Female	Moderate	21,17(0,91)	2,38(0,107)	0,023(0,002)	
		Heavy	26,25(1,20)	2,38(0,090)	0,020(0,002)	
		Light	22,02(1,35)	5,94(0,648)	0,026(0,003)	
	Male	Moderate	23,95(1,09)	4,67(0,491)	0,029(0,003)	
Verhulst		Heavy	26,53(0,93)	3,93(0,275)	0,027(0,002)	
v el nuist		Light	20,46(0,96)	5,80(0,513)	0,027(0,002)	
	Female	Moderate	20,44(0,72)	3,81(0,32)	0,029(0,003)	
		Heavy	25,11(0,91)	3,80(0,266)	0,026(0,002	
		Light	61,31(39,19)	58,78(38,96)	0,998(0,002)	
	Male	Moderate	38,36(8,65)	34,84(8,38)	0,995(0,002)	
Mitcherlich		Heavy	39,62(5,79)	35,00(5,59)	0,994(0,001)	
wittenernen		Light	33,47(7,39)	31,32(7,21)	0,995(0,002)	
	Female	Moderate	27,48(3,32)	23,90(3,14)	0,992(0,002)	
		Heavy	37,42(5,64)	32,90(5,42)	0,994(0,001)	
		Light	61,31(39,15)	0,959(0,023)	0,002(0,002)	
	Male	Moderate	38,36(8,65)	0,908(0,018)	0,005(0,002)	
Monomolecular		Heavy	39,62(5,79)	0,884(0,015)	0,006(0,001)	
		Light	51,74(22,85)	0,954(0,018)	0,003(0,002)	
	Female	Moderate	27,48(3,32)	0,870(0,015)	0,008(0,002)	
		Heavy	37,42(5,64)	0,879(0,016)	0,006(0,001)	

Tableau 3.3. Models' parameters according to lambs' birth weight of by sex (SE)

3.3.2. Effect of body condition of ewes at parturition

The BCS of ewes at parturition is a determinant element of variability of the estimated parameters (Table 3.4). For Gompertz, Logistic and Verhulst models, the asymptomatic value (a) increases with the increase of BCS. Its highest values are observed in lambs coming from obese ewes (regardless of sex). However, lambs of lean or medium ewes register comparable values. Thus, estimation errors are higher in males from lean ewes (6-7%) and females from obese ewes (7-8%). For the Mitcherlich and Monomolecular models, the trend of parameter (a) is controversial for males, as value decreases with BCS trend. For females, the maximum values were observed in lambs coming from lean and obese ewes. Estimation errors are high and vary from 12 to 22%.

The values (b/m) are comparable between the ewes' BCS modalities and sex of lambs. The differences are small and ranged from 0.03 to 0.20 points. The estimation errors are also low for the Gompertz, Logistic, Verhulst and Monomolecular models (2-5%) and higher for the Mitcherlich model (15-30%). The parameter (k) showed relatively high values in males from fat ewes and in females with average fattening. The relative estimation errors vary between 8 and 16% for all models.

	Sex	BCS	$a \pm SE$	$b/m \pm SE$	$k \pm SE$	
		Thin	26,12(1,99)	1,92(0,083)	0,015(0,002)	
	Male	Moderate	27,36(1,98)	1,88(0,085)	0,016(0,002)	
		Obese	30,47(1,58)	1,91(0,103)	0,020(0,002)	
Gompertz		Thin	23,92(1,84)	1,95(0,089)	0,015(0,002)	
	Female	Moderate	24,01(1,33)	1,79(0,073)	0,017(0,002)	
		Obese	26,76(2,30)	1,78(0,094)	0,015(0,002)	
		Thin	24,55(1,49)	2,64(0,113)	0,019(0,002)	
	Male	Moderate	25,89(1,51)	2,59(0,118)	0,020(0,002)	
T		Obese	29,40(1,28)	2,65(0,143)	0,024(0,002)	
Logistic		Thin	22,57(1,40)	2,68(0,122)	0,020(0,002)	
	Female	Moderate	22,92(1,03)	2,47(0,102)	0,021(0,002)	
		Obese	25,36(1,77)	2,45(0,129)	0,019(0,003)	
		Thin	23,05(1,06)	4,64(0,388)	0,026(0,002)	
	Male	Moderate	24,50(1,06)	4,64(0,393)	0,027(0,002)	
Varbalat		Obese	28,32(1,01)	4,68(0,498)	0,032(0,003)	
Verhulst		Thin	21,26(1,00)	4,75(0,427)	0,027(0,002)	
	Female	Moderate	21,95(0,79)	4,07(0,319)	0,028(0,002)	
		Obese	24,11(1,31)	3,99(0,394)	0,025(0,003)	
		Thin	42,75(11,86)	39,27(11,65)	0,996(0,002)	
	Male	Moderate	40,97(9,39)	37,20(9,15)	0,995(0,002)	
Mitcherlich		Obese	38,57(4,85)	34,69(4,59)	0,992(0,002)	
Mitchernich		Thin	38,11(10,22)	35,04(10,02)	0,996(0,002)	
	Female	Moderate	32,22(4,74)	28,57(4,55)	0,994(0,002)	
		Obese	38,05(9,31)	33,96(9,04)	0,995(0,002)	
		Thin	42,75(11,86)	0,919(0,019)	0,004(0,002)	
	Male	Moderate	40,97(9,39)	0,910(0,018)	0,005(0,002)	
Monomolecular		Obese	38,57(4,85)	0,899(0,015)	0,008(0,002)	
wonomolecular		Thin	38,36(10,41)	0,920(0,019)	0,004(0,002)	
	Female	Moderate	32,22(4,74)	0,887(0,015)	0,006(0,002)	
		Obese	38,05(9,31)	0,892(0,022)	0,005(0,002)	

Tableau 3.4. Models' parameters according to ewes' body condition score (BCS) by sex (SE)

3.3.3. Effect of lambs' birth Season

The effect of lambs' birth season on asymptomatic value (a) is significant in females (Table 3.5). However In males, the values obtained per season are comparable, or even equal. Also estimation errors are significant for spring models. Thus, the error rates vary from less than 9% for males to over 13% for females. For models developed for autumn births, error rates are comparable between sexes and are around 5%. The parameter (b/m), on the other hand, shows a different trend, the high values are observed for autumn births in males, but also in

spring births in females. The error rates thus established are important for models developed for spring births (5-10%), and more significant in females. The parameter (k) is relatively lower for spring births. Thus the differences observed are more noticed in females (5 to 6 points) than in males (1 to 3 points). The error rates are insignificant (<1%) for the Mitcherlich model, relatively low (5 to 10%) for the Gompertz, Logistic and Verhulst models and large (20 to 100%) for the Monomolecular model.

				1	
	Sex	Season	$a \pm SE$	$b/m \pm SE$	$k\pm SE$
	Male	Spring	27,55(2,76)	1,75(0,103)	0,015(0,003)
Gompertz	Male	Autumn	27,17(1,34)	1,93(0,063)	0,016(0,001)
Gompertz	Female	Spring	32,62(5,56)	1,95(0,143)	0,012(0,003)
	remate	Autumn	23,28(0,95)	1,84(0,055)	0,017(0,001)
	Male	Spring	25,99(2,08)	2,41(0,140)	0,019(0,003)
Logistic	Male	Autumn	25,77(1,03)	2,66(0,087)	0,021(0,002)
Logistic	Female	Spring	29,80(3,96)	2,65(0,178)	0,016(0,003)
	remaie	Autumn	22,22(0,74)	2,53(0,077)	0,021(0,001)
	Mala	Spring	24,67(1,52)	3,89(0,417)	0,025(0,003)
Verhulst	Male	Autumn	24,40(0,75)	4,68(0,303)	0,028(0,002)
v et nuist	Female	Spring	27,24(2,58)	4,54(0,547)	0,022(0,003)
	Female	Autumn	21,25(0,56)	4,28(0,249)	0,028(0,002)
	Male	Spring	39,96(11,89)	35,52(11,59)	0,995(0,002)
Mitcherlich	Male	Autumn	40,53(6,34)	36,99(6,18)	0,995(0,001)
	Female	Spring	67,76(54,15)	63,52(53,77)	0,998(0,002)
	remaie	Autumn	31,72(3,52)	28,38(3,39)	0,994(0,001)
	Male	Spring	39,96(11,90)	0,889(0,028)	0,005(0,002)
Monomolecular	wiale	Autumn	40,53(6,35)	0,913(0,012)	0,005(0,001)
	Female	Spring	85,17(94,26)	0,949(0,052)	0,002(0,002)
	гетае	Autumn	31,72(3,52)	0,895(0,010)	0,006(0,001)

Tableau 3.5. Models	' parameters according to se	eason of birth by sex (SE)
---------------------	------------------------------	----------------------------

3.4. Evaluation of goodness of fit of used models

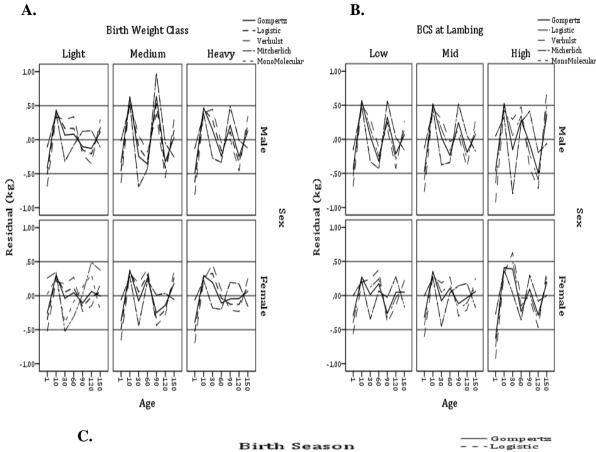
After calculating the parameters, the five models were subjected to several evaluation methods. Models thus established were evaluated using efficiency R^2 , MSE, RMSE, MEA, Bias², and AIC. A model is said to be good fit if it has high efficiency and low error components. Indeed, the recorded efficiency for our models exceeds 75%, with a maximum of 89%. According to sex, the efficiency values reported for females are higher and indicate a better prediction. However, birth weight significantly affects the evaluation of the models' goodness fit. The best prediction characterizes heavy lambs rather than medium and light ones, for both sexes. Goodness fit vary according to the BCS of ewes at parturition shows the superiority of male lambs coming from obese ewes, which recorded an efficiency equivalent to 89% for all the models studied (table 3.6).

In the other hand, the components of the residual are inversely proportional to efficiency. They are important (MSE> 10) for relatively low efficiencies (<80%). The results mentioned in the figure 3.3, showing that the Gompertz and Logistic models record lower residuals (\pm 0.5 kg in average), mainly in females. In males, adjustment quality is affected and the residuals increase to more or less an average of 0.5kg in the case of medium birth weight lambs coming from lean or obese ewes, mainly in the spring season. In addition, null values of adjustment bias were observed for the heavy females at birth coming from obese ewes, or for those born in spring.

Table 3.6. Models' goodness of fit using coefficient of determination (R2), residual mean squares (MSE), the root of MSE (RMSE), absolute mean error (MAE) bias and information criterion (AIC) for nonlinear curves describing Ouled Djellal lambs' growth (male and female).

Factor	Modaliti	Model			Ma	le					Fe	male		
Factor	-es	Widdei	\mathbb{R}^2	MSE	RMSE	MAE	Biais	AIC	R ²	MSE	RMSE	MAE	Biais	AIC
		Gomp	0,754	15,63	3,95	2,91	.096	975,49	0,776	10,98	3,31	2,49	.022	792,70
		Log	0,753	15,65	3,96	2,92	.096	975,95	0,775	11,02	3,32	2,49	.022	793,89
Total	Total	Verh	0,752	15,71	3,96	2,94	.101	977,30	0,774	11,06	3,33	2,51	.025	795,08
	L	Mitch	0,753	15,66	3,96	2,90	.052	976,17	0,247	36,86	6,07	2,77	.006	1190,32
		MM	0,753	15,64	3,95	2,90	.093	975,72	0,776	10,98	3,31	2,48	.020	792,70
		Gomp	0,791	10,39	3,22	2,32	.227	262,19	0,827	7,06	2,66	1,95	.055	225,84
		Log	0,790	10,41	3,23	2,33	.227	262,40	0,827	7,07	2,66	1,95	.057	226,00
	Light	Verh	0,789	10,49	3,24	2,37	.235	263,24	0,826	7,11	2,67	1,97	.061	226,63
	Π	Mitch	0,791	10,37	3,22	2,31	.232	261,98	0,825	7,17	2,68	1,99	.020	227,58
		MM	0,791	10,37	3,22	2,31	.232	261,98	0,827	7,09	2,66	1,96	.055	226,32
		Gomp	0,756	15,35	3,92	2,82	.080	288,29	0,796	8,68	2,95	2,04	.030	249,08
ight	ite	Log	0,757	15,34	3,92	2,83	.082	288,23	0,795	8,72	2,95	2,06	.030	249,59
Birth weight	Moderate	Verh	0,756	15,36	3,92	2,86	.088	288,36	0,793	8,78	2,96	2,09	.034	250,37
Birt	We	Mitch	0,755	15,45	3,93	2,79	.078	288,96	0,796	8,66	2,94	2,00	.028	248,82
		MM	0,755	15,45	3,93	2,79	.078	288,96	0,796	8,66	2,94	2,00	.028	248,82
		Gomp	0,813	12,20	3,49	2,54	.030	340,60	0,840	8,79	2,97	2,12	.000	230,67
	Heavy	Log	0,812	12,23	3,50	2,56	.032	340,93	0,839	8,82	2,97	2,14	.000	231,02
		Verh	0,811	12,30	3,51	2,58	.035	341,69	0,838	8,88	2,98	2,17	.000	231,72
	H	Mitch	0,813	12,19	3,49	2,51	.029	340,49	0,840	8,78	2,96	2,10	.000	230,55
		MM	0,813	12,19	3,49	2,51	.029	340,49	0,840	8,78	2,96	2,10	.000	230,55
		Gomp	0,756	13,26	3,64	2,73	.162	438,18	0,774	10,42	3,23	2,41	.090	312,38
		Log	0,755	13,27	3,64	2,73	.162	438,31	0,774	10,44	3,23	2,42	.091	312,63
-	Thin	Verh	0,755	13,31	3,65	2,74	.167	438,81	0,773	10,49	3,24	2,43	.096	313,25
at partutition		Mitch	0,755	13,27	3,64	2,64	.163	438,31	0,774	10,42	3,23	2,40	.088	312,38
partu		MM	0,755	13,27	3,64	2,72	.163	438,31	0,774	10,42	3,23	2,40	.090	312,38
		Gomp	0,758	14,79	3,85	2,83	.045	349,97	0,767	11,56	3,40	2,54	.004	370,59
BCS	ate	Log	0,758	14,81	3,85	2,83	.047	350,14	0,766	11,58	3,40	2,54	.004	370,85
re (Moderate	Verh	0,757	14,86	3,85	2,85	.052	350,57	0,765	11,63	3,41	2,55	.005	371,49
1 SCO	We	Mitch	0,758	14,81	3,85	2,80	.043	350,14	0,766	11,58	3,40	2,53	.003	370,85
litior		MM	0,758	14,81	3,85	2,82	.043	350,14	0,766	11,58	3,40	2,53	.003	370,85
Body condition score (BCS)		Gomp	0,889	9,37	3,06	2,20	.051	121,64	0,774	7,21	2,69	2,09	.000	102,09
ody	0	Log	0,888	9,43	3,07	2,21	.053	121,97	0,853	7,25	2,69	2,11	.000	102,36
В	Obese	Verh	0,886	9,60	3,10	2,24	.061	122,89	0,852	7,33	2,71	2,13	.000	102,89
	0	Mitch	0,889	9,37	3,06	2,61	.051	121,64	0,855	7,15	2,67	2,07	.000	101,68
		MM	0,889	9,37	3,06	2,21	.051	121,64	0,855	7,15	2,67	2,07	.000	101,68

		Gomp	0,841	8,11	2,85	1,91	.008	101,45	0,808	10,90	3,30	2,26	.000	114,93
	50	Log	0,841	8,12	2,85	1,93	.008	101,50	0,808	10,92	3,30	2,27	.000	115,01
	Spring	Verh	0,841	8,15	2,85	1,96	.009	101,67	0,807	10,95	3,31	2,28	.000	115,14
ų	S	Mitch	0,841	8,13	2,85	1,89	.008	101,56	0,808	10,91	3,30	2,24	.001	114,97
season		MM	0,841	8,13	2,85	1,89	.008	101,56	0,808	10,90	3,30	2,24	.000	114,93
Birth s		Gomp	0,743	16,78	4,10	3,06	.118	871,93	0,776	10,59	3,25	2,43	.028	673,21
Bi	E	Log	0,743	16,81	4,10	3,07	.120	872,48	0,775	10,62	3,26	2,44	.029	674,01
	Autumn	Verh	0,742	16,88	4,11	3,08	.127	873,75	0,774	10,68	3,27	2,45	.032	675,60
	A1	Mitch	0,743	16,79	4,10	3,05	.117	872,11	0,776	10,59	3,25	2,42	.027	673,21
		MM	0,743	16,79	4,10	3,05	.117	872,11	0,776	10,59	3,25	2,42	.027	673,21



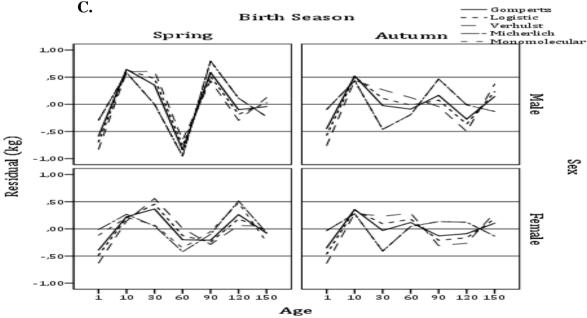


Figure 3.3: Models residuals by lambs' birth weight (A), body condition score of ewes at lambing BCS (B) and birth season (C)

3.5. Comparison of models

Three criteria were used to choose the most robust model. These are the efficiency, the components of the residual and the error recorded in the estimate of the model parameters. Results thus obtained showed that several prediction models, presenting high efficiencies and reduced residual components, but showed relatively higher estimation errors; this is the case with the Mitcherlich and Monomolecular models. The Verhulst model is characterized by lower efficiencies than other models but with the lowest estimation errors. Finally, the Gompertz and Logistic models represent the standard models to fit with the growth of Ouled Djellal lambs, for which the estimation and evaluation parameters were the best (figure 3.4).

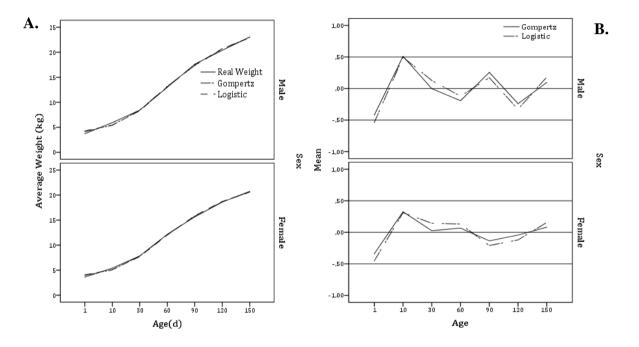


Figure 3.4: Comparison of growth curves (A) and residuals (B) as predicted by Gampertz and Logistic model for Ouled Djellal lambs

Discussion

The results obtained showed that the lambs' birth weight is 3.7 kg in average, with no significant difference observed by sex. Weight slowly progresses to reach 21 kg at the age of 5 months. This birth weight is relatively lower than that recorded in European breeds (4.5 kg on average) (**Makovichy** *et al.*, **2017**). **Kurchtik and Dobes (2006),** reported, for the Wallachai breed in Turkey, similar birth weight average (3.6 kg) to that recorded by Ouled Djellal breed with no differences observed by sex, but the growth is faster, generating a weight at 100 days equivalent to more than 30 kg with a difference of 2kg in favor of males.

In Spain, Lupi *et al.* (2015) also reported that the sex effect is only detected from the 1st month of age.

Changes in weight vary according to the birth season with faster growth observed for spring births. This effect is linked to the sex of lambs; we observe that the differences between males and females are remarkably developed during autumn season, when they can exceed 3 kg in favor of males. This showed that males better manage best the difficult phases, expressing more adaptation to food restriction during the winter period. This same phenomenon is reported by **Kurchtik and Dobes (2006)** in Turkey where the seasonal effect does not affect birth weight but rather subsequent weights. For this author, winter births are more efficient and register differences of 3 kg at the age of 100 days.

The five models proposed have three parameters; asymptomatic value (a) which represents maximum value, maturity rate (b/m) and relative growth (k). Indeed, the value (a) is higher in males for all models. Thus, the Mitcherlich and Monomolecular models register high values with larger estimation errors. The same findings have been reported by several authors (Raji et al., 2015; Blan et al., 2015). Hossein-Zadeh and Golshahin (2016) in Iran, for the Guilan population, observed that the Gompertz and Logistic models presented lower values of (a) and acceptable estimation errors, evaluated at less than 1% of the estimated value. These authors report the superiority of males for the estimated values which also registered relatively high standard error rates. The values thus obtained vary depending on factors related to the birth weight, the nutritional status of mothers and the birth season. Indeed, the value of (a) increases with the increase of birth weight, which means that lambs born with a high birth weight retain their superiority thereafter at the final age of 150 days. Lambs from ewes that were obese at birth showed the highest values of (a), mainly in males, but with lower estimation errors. This showed that an aptitude for rapid lambs growth was coming from well fed mothers, they benefit from a more balanced diet during the milking period, promoting a good start and a more sustained development of the animals.

The variability of (b/m) and k parameters, between sex and the other factors, is relatively low, or even close to zero in some cases. The standard errors of the maturity parameter (b/m) are relatively higher for males, as well as in light lambs and lambs of lean ewes. Those of the parameter (k) are comparable and the differences are almost inexistent. Our results do not agree with the observations of **Raji** *et al.* (2015) in Nigeria, who reported that the parameter

(k) is more important in females than in males. However, **Hossein-Zadeh and Golshain** (2016) confirmed that the errors of (k) are comparable for all models.

The models were tested for their adjustment quality (prediction quality) using a test package namely the residual mean squares prediction error (MSE), the root of MSE (RMSE), expressed as a proportion of the observed mean, the mean of the absolute deviations, the bias and the efficiency (**Theil, 1966**).

A reference model is that having high efficiency with the low values of residual components with the lowest possible estimation error. Indeed, the efficiencies and the calculated residual components were comparable between models for a particular category of animal. The best adjustment quality was better in females than in males. The same results have been reported by **Raji** *et al.* (2015) in Nigeria and **Blan** *et al.* (2017) in India.

Therefore, we find from our results that the best models to retain under reserve of the review of estimation errors are Gompetz and Logistic. Our results are close to those reported by **Daskiran** *et al.* (2010) for the Northern breed in Turkey. However, **Tariq** *et al.* (2013) reported that, for the Bangali breed in Pakistan, efficiencies vary between 0.98 and 0.99 and RMSE between 0.35 and 1.65 on a number of 2377 lambs. The same findings were reported by **Ben Hamouda** (2012) for the Barbarine breed in Tunisia ($r_2 = 0.99$). This shows the importance of the large samples in the calibration of a prediction model.

5. CONCLUSION

The present study is related to the application of dynamic models to the growth curves of Ouled Djellal breed. The weight data were collected through monitoring lambs in a commercial farm, located in the southern region of the Wilaya of Bordj Bou Arreridj. A total of 214 lambs and 1498 observations were analyzed. The results obtained showed that the lambs in the region are born with a weight of 3.7 kg and achieve a gain of 18.2 kg for 150 days; and an average daily gain equivalent to 121g /day. This is far from the standard of the Ouled Djellal breed which is characterized by faster growth. Analysis of weight trends showed similar trends observed in males and females with a relatively higher level of growth of males.

Mathematical modeling of growth curves using five common equations was carried out to describe the overall trends of weight trends in Ouled Djellal lambs. The estimation of the parameters of the models and their efficiencies shows that the R^2 vary according to the model

(0.75 to 0.85) with an MSE of 7 to17. Some models presented anomalies in the estimation of the parameters (error of important estimate) or incompatible parameters with the real values (very high asymptomatic value, high growth rate and very low relative growth). Indeed, these models (Mitcherlich, monomolecular and Verhulst) were excluded from the models retained although they present high efficiencies and almost zero biases.

At the end, on several selection criteria, we retained two models that we consider more relevant for the prediction of the growth curve of Ouled Djellal lambs: the Gompertz and the Logistic models.

Calibrating a growth model can help breeders plan for farm management practices such as feeding and drug administration (since these practices are generally focused on bodyweight) and also for breeders for taking decision regarding the selection of highly productive animals by monitoring their growth curve. More investigations are recommended to determine the characteristics of the growth curve of Ouled Djellal breed until mature age.

REFERENCES

- Akbaş, Y., Taşkın, T., & Demirören, E. (1999). Farklı modellerin Kıvırcık ve Dağlıç erkek kuzularının büyüme eğrilerine uyumunun karşılaştırılması. *Turkish J. Vet. And Anim. Sci*, 23, 537-544.
- Balan, C., Kathiravan, G., Thirunavukkarasu, M., & Jeichitra, V. (2017). Non-linear growth modelling in Mecheri breed of sheep. *J. Entomol. Zool. Stud*, *5*(*5*) : 2005-2008.
- Bilgin, O. C., Emsen, E., & Davis, M. E. (2004). Comparison of non-linear models for describing the growth of scrotal circumference in Awassi male lambs. *Small Ruminant Research*, 52(1-2), 155-160.
- Boussena, S., Bouaziz, O., Zerrougui, S., Derqaoui, L., & Tainturier, D. (2013). Performances de croissance corporelle et testiculaire avant le sevrage chez les agneaux de race Ouled Djellal. *Rev. Méd. Vét*, 164(4), 191-199.
- Brunner, N., & Kühleitner, M. (2020). The growth of domestic goats and sheep: A meta study with Bertalanffy-Pütter models. *Veterinary and Animal Science*, *10*, 100135.

- Daskiran, I., Koncagul, S., and Bingol, M. (2010). Growth characteristics of indigenous Norduz female and male lambs. *Journal of Agricultural Sciences*, 16: 62-69.
- Domínguez-Viveros, J., Canul-Santos, E., Rodríguez-Almeida, F. A., Burrola-Barraza, M. E., Ortega-Gutiérrez, J. Á., & Castillo-Rangel, F. (2019). Defining growth curves with nonlinear models in seven sheep breeds in Mexico. *Rev Mex Cienc Pecu*, 10(3):664-675. doi.org/10.22319/rmcp.v10i3.4804.
- Goshu, A. T. (2008). Simulation study of the commonly used mathematical growth models. *Journal of the Ethiopian Statistical Association*, 17, 44-53.
- Hamouda, M. B. (2012). Contrôle de croissance des ovins allaitants en Tunisie. i. ajustement d'une courbe globale et analyse critique du protocole officiel. *Revue d'élevage et de* médecine vétérinaire des pays tropicaux, 65(1-2), 31-39.
- Ben Hamouda, M., Rekik, M., & Othmane, M. E. H. (2016). Protocole Simplifié de Contrôle de Croissance des Agneaux. Annales de l'Inrat. Vol. 389, No. 3551, pp. 1-3.
- Hoch, T., et Agabriel, J. (2004). A mechanistic dynamic model to estimate beef cattle growth and body composition: 2. Model evaluation. *Agricultural Systems*, *81*(1), 17-35.
- Hossein-Zadeh N G et Golshani M (2016). Comparison of non-linear models to describe growth of Iranian Guilan sheep. *Rev Colomb Cienc Pecu*; 29:199-209
- Kardjadj, M., & Luka, P. D. (2016). Current situation of milk and red meat industry in Algeria. *J Nutr Food Sci*, 6(4).
- Kurchtik J et Dobes I (2006). Effect of some factors on growth of lambs from crossing between the Improved Wallachian and East Friesian. *Czech J. Anim. Sci.*, *51*, (2): 54–60
- Laib N et Yahi F 2008 Contribution à l'étude de la croissance des agneaux de la naissance à 4 mois. Mémoire d'ingénieur agronome. Université de Sétif, Algérie. 61p.
- Lupi T M., Nogales S., León J M., Barba C & Delgado J V (2015). Characterization of commercial and biological growth curves in the Segureña sheep breed. *Animal*, 1-8.

- Makovichy P., Margetín M., Nagy M and Makovický P. (2017). Growth curves in lambs of various genotypes created on the basis of improved Valachian and Tsigai breeds. ACTA UNIVERSITATIS AGRICULTURAE ET SILVICULTURAE MENDELIANAE BRUNENSIS ; 55(13), 111-118.
- Raji A O., Asheikh L G and Mohammed I D. (2015). Comparison of Growth of Male and Female Kids of Nondescript Goats in a Semi Arid Region of Nigeria. Iranian Journal of Applied Animal Science ; 5 (1), 115-120
- Tariq MM, Iqbal F, Eyduran E, Bajwa MA, Huma Z and Waheed A (2013). Comparison of non-linear functions to describe the growth in Mengali sheep breed of Balochistan. Pakistan Journal of Zoology 45, 661–665.
- Theil, H and Rey, G. (1966). A quadratic programming approach to the estimation of transition probabilities. *Management Science*, *12*(9), 714-721.
- Zouyed I, Benmakhlouf A (2005). Engraissement des ovins: Caractéristiques des carcasses et modèle de classification. Thèse de magister. Université de Mentouri Constantine, Algérie. 76p

GENERAL CONCLUSION

Conclusion

Conclusion

In the present study, we attempted to determine the reproductive, growth and dairy performances of a flock of Ouled Djellal ewes, managed in a low-input breeding system using pastures and cereal crop co-products in the semi-arid region of Algeria. The farm followed is quite representative of the sheep farming system existing in most of the Algerian high cereal plains, which occupy 9% of the total area of the country. First, we analyzed the effects of some factors related to the animals and the environment on the variation of the animal and flock performances. Then, we deepened the investigations on the implications of the factors having significant impacts on the performances of ewes, more particularly, the effect of the BC of the mothers, the quality of the colostrum and the season of reproduction on the elaboration of the productivity of the ewe, to determine finally knowledge and tools of help to the decision to improve the management of the breeding and its production performances.

The results of our study have shown that the modalities of accumulation and mobilization of reserves in ewes is an element that determines not only the individual performance of animals, but also that of the flock. Indeed, the level of BC of ewes varies significantly according to the season, age and litter size. Thus, the management of body reserves is better controlled for a breeding set in autumn and in spring lambing, but whatever the season, the ewes improves her capacity to manage their BC with age, but their capacity does not change significantly with the increase of the litter size. Special assistance may therefore be recommended in the fall for young and old ewes and for ewes with multiple births. We have identified that BC intake at key times in the ewe's productive cycle can be key to better control of the flock's feeding and productivity management.

Our results also showed a high correlation between live weight and BCS in Ouled Djellal ewes; better reserve management during a production cycle was noticed in heavy ewes. The live weight and BC of ewes together can inform us about the birth weight of lambs, which is also strongly correlated with BC scores throughout the gestation period; indeed, lamb weight depends significantly on the weight of the mother, but we also noticed the significant interference of season, age and parity of the ewes, sex and litter size of the lambs on the development of the lamb weight.

117

We conclude from our results that BC at breeding is a reliable indicator not only of fertility but also of the mechanism of body reserves mobilization during the rest of the production cycle. Thus, our results showed the significant effect of BC at breeding on fertility (p<0.01), fecundity (p<0.001) of the flock and individual ewe fertility (p<0.05). According to our results, at breeding, an average BC of 2.75 for the flock and 2.5 for the ewe is recommended for acceptable reproductive performances.

We also showed that the mechanisms of body reserve management by ewes vary between animals and express significant individual differences; this variability depends on the interactions between the three vital functions (reproduction, lactation and survival), and shows the usefulness of a better knowledge of the strategies of body reserve management of ewes to ensure a more efficient management of flocks according to the objective of livestock systems.

BC at lambing affects (p<0.000) lamb birth weight until weaning. A score of 2.5 at lambing is considered the threshold score for efficient lambs and acceptable productivity thereafter. The best performing lambs were born in the autumn and were born to multiparous ewes with a single litter.

The models selected for the prediction of the growth curve of Ouled Djellal lambs are the Gompertz and the Logistic models. That can help breeders to plan feeding and vaccination practices, and also presents an important tool for selection

Our study brought original results concerning the colostrum performance of the Ouled Djellal ewe. Our work allowed the evaluation of biochemical, enzymatic immunological and physicochemical properties of colostrum during the first 24 hours postpartum. The colostrum of Ouled Djellal ewes seems to have comparable concentrations to those of other meat sheep breeds, but it is particularly characterized by high fat (11.36%), protein (15.64%) and IgG (187.80 g / 1) contents. The study of the evaluation of the potential influences of some factors on the quality of colostrum showed the significant effect of the age of the mothers; overall the concentrations of components are significantly higher in hoggets, except for lactose and Ca, in the lean mothers, except for triglycerides and Ca and in the ewes with single births.

Colostrum quality showed alteration with time; we identified that hogget and lean ewes produced colostrum of higher protein quality, while mature ewes and heavy ewes produced colostrum with higher energetic content. The main factor affecting variability in colostrum quality appeared to be season. Its effect revealed different individual behaviors in face of limited food availability and difficult rearing conditions, expressing different forms of physiological adaptation of ewes.

Colostrum quality had a significant effect on lamb weight at 10 days (P <0.05) and 30 days (P <0.01) and on ADG at 10 days in Ouled Djellal lambs in spring. Also, colostrum quality had a significant effect on growth pattern from birth to 30 days (P <0.01). This attribute could gain importance as a selection objective. However, colostrum quality had no effect on lamb mortality rate (p> 0.05).

This study has allowed to gain an in-depth understanding of the main factors of variation of animal performance; this allows the determination of not only threshold values of BCS for better reproductive and growth performances, but also the understanding of the mechanisms of mobilization of the ewes' reserves in an extensive agropastoral system. This will also allow us in the future to better organize and manage the load in the pastures for example, or the supplementary feeding, etc.

The study has scientific and economic relevance, and provides more concrete solutions, in the ultimate goal to improve the productivity of sheep farms in our rainfed and dry high plains agropastoral regions, while integrating the growing challenge of climate change. It aims to show that the selection of ewes adapted to changing environments with exceptional management modalities is as important as selection based on production performance.

It is recommended, for a more comprehensive study, that the ability of ewes to manage body reserves should be accompanied by the study of their feeding behavior on pasture for better feed management, higher efficiency gains and consequently improvements in food and economic security on a global scale.

119

References of the literature review

References of the bibliographic review

- Abbas, K., Madani, T., & Djennane, A. H. (2004). Amélioration des performances de reproduction des brebis Ouled Djellal en zones semiarides algériennes avec un implant de mélatonine. *Renc. Rech. Rumin*, 11, 403.
- Abd El-Fattah, A. M., Abd Rabo, F. H., El-Dieb, S. M., & El-Kashef, H. A. (2012). Changes in composition of colostrum of Egyptian buffaloes and Holstein cows. *BMC veterinary research*, 8(1), 19.
- Abdel-Mageed, I. (2011). Body condition score of Egyptian ewes: does it affect reproductive and productive performances. *Egyptian J. Anim. Product*, 47, 139-150.
- Abdou, H., Marichatou, H., Beckers, J. F., Dufrasne, I., & Hornick, J. L. (2012). Physiologie de la production et composition chimique du colostrum des grands mammifères domestiques : généralités. In Annales de Médecine Vétérinaire (Vol. 156, pp. 87-98). Université de Liège.
- Adnane, M., Miroud, K., Hanzen, C., & Kaidi, R. (2018). The PGF2α, a less costly and invasive means than progestogens to manipulate the sexual activity in out-breeding season of the "Ouled Djellal" Algerian ewes. *Livestock Research for Rural Development*, 30(11).
- Ahmad, R., Khan, A., Javed, M. T., & Hussain, I. (2000). The level of immunoglobulins in relation to neonatal lamb mortality in Pak-Karakul sheep. *Veterinarski arhiv*, 70(3), 129-139.
- Ahmadi, M., Boldura, O., Milovanov, C., Dronca, D., Mircu, C., Hutu, I., ... & Tulcan, C. (2016). Colostrum from different animal species-A product for health status enhancement. Bulletin of University of Agricultural Sciences and Veterinary Medicine Cluj-Napoca. Animal Science and Biotechnologies, 73(1), 95-100.
- Aidoud, A. (1997). Fonctionnement des écosystèmes méditerranéens. Académie de Toulouse.
- Aktaş, M., Özkanlar, S., Uçar, Ö., Özkanlar, Y. E., Kaynar, Ö., & Aytekin, İ. (2011). Relationships between Body Condition Score and some metabolic blood parameters in early lactating dairy cows. *Revue Méd. Vét*, 162(12), 586-592.
- Aktas, A. H., Dursun, S., Dogan, S., Kiyma, Z., & Demirci, U. (2015). Effects of ewe live weight and age on reproductive performance, lamb growth, and survival in Central Anatolian Merino sheep. Archiv fuer Tierzucht, 58(2), 451.
- Alary, V., & Boutonnet, J. P. (2006). L'élevage ovin dans l'économie des pays du Maghreb : un secteur en pleine évolution. Science et changements planétaires/Sécheresse, 17(1), 40-46.
- Aliyari, D., Moeini, M. M., Shahir, M. H., & Sirjani, M. A. (2012). Effect of Body Condition Score, live weight and age on reproductive performance of Afshari ewes. *Asian Journal* of Animal and Veterinary Advances, 7(9), 904-909.

- Allen, J. D., Anderson, S. D., Collier, R. J., & Smith, J. F. (2013, March). Managing heat stress and its impact on cow behavior. In 28th Annual Southwest Nutrition and Management Conference (Vol. 68, pp. 150-159).
- Allouche, L., Belkasmi, F., Madani, T., Semara, L., and Mouffok, C. (2011). Effet du comportement maternel de la brebis Ouled Djellal en présence du berger sur la croissance, la mortalité et le comportement néonatal des agneaux. *Rencontres Recherches Ruminant*, 18, 104.
- Al-Sabbagh, T. A., Swanson, L. V., & Thompson, J. M. (1995). The effect of ewe body condition at lambing on colostral immunoglobulin G concentration and lamb performance. *Journal of animal science*, 73(10), 2860-2864.
- Alves, A. C., Alves, N. G., Ascari, I. J., Junqueira, F. B., Coutinho, A. S., Lima, R. R., & Abreu, L. R. (2015). Colostrum composition of Santa Inês sheep and passive transfer of immunity to lambs. *Journal of dairy science*, 98(6), 3706-3716.
- Ameur, A. A., Yilmaz, O., Nezih, A. T. A., CemaL, I., & Gaouar, S. B. S. (2020). Assessment of genetic diversity of Turkish and Algerian native sheep breeds. *Acta agriculturae Slovenica*, 115(1), 5-14.
- Analla, M., Munoz-Serrano, A., & Serradilla, J. M. (1997). Estimation des effets des facteurs fixes sur les poids des agneaux et sur la prolificité des brebis de la race ovine Segurana dans le sud-est espagnol. *Revue Marocaine des Sciences Agronomiques et Vétérinaires*, 17(3), 157-163.
- ANDI. (2016). Agence Nationale de Développement de l 'Investissement. http://www.andi.dz/index.php/fr/secteur-de-l-agri-culture
- Anonyme. (2009). Livestock and Climate change. Author by Calvosa et al. sited from <u>www.ifad.org/irkm/index.htm</u>.
- Arsenopoulos, K., Theodoridis, A., & Papadopoulos, E. (2017). Effect of colostrum quantity and quality on neonatal calf diarrhoea due to Cryptosporidium spp. infection. *Comparative immunology, microbiology and infectious diseases*, 53, 50-55.
- Asarian, L., V. Gloy, and N. Geary. "Homeostasis." (2012): 324-333.
- Atti, N., & Hamouda, M. B. (2004). Relationships among carcass composition and tail measurements in fat-tailed Barbarine sheep. Small Ruminant Research, 53(1-2), 151-155.
- Baa, A., Bara, Y., Laalam, L. B., & Bensbaa, W. (2020). Facteurs influençant la croissance d'agneaux Ouled Djellal" type Hodna" dans la wilaya de Sétif (Algérie). Livestock Research for Rural Development, 32(11). <u>http://www.lrrd.org/lrrd32/11/abdel32182.html</u>
- Banchero, G. E., Clariget, R. P., Bencini, R., Lindsay, D. R., Milton, J. T., & Martin, G. B. (2006). Endocrine and metabolic factors involved in the effect of nutrition on the

production of colostrum in female sheep. *Reproduction nutrition development*, 46(4), 447-460.

- Bauman, D. E., & Currie, W. B. (1980). Partitioning of nutrients during pregnancy and lactation: a review of mechanisms involving homeostasis and homeorhesis. *Journal of dairy science*, 63(9), 1514-1529.
- Beckers, J. F. (2003). Diagnostic de la gestation chez les ovins. Sillon Belge, 27.
- Bekele, T., Otesile, E. B., & Kasali, O. B. (1992). Influence of passively acquired colostral immunity on neonatal lamb mortality in Ethiopian highland sheep. *Small Ruminant Research*, 9(3), 209-215.
- Belabdi, I., Ouhrouch, A., Lafri, M., Gaouar, S. B. S., Ciani, E., Benali, A. R., ... & Taurisson-Mouret, D. (2019). Genetic homogenization of indigenous sheep breeds in Northwest Africa. *Scientific reports*, 9(1), 1-13.
- Belaid, D. (1986). Aspect de l'élevage ovin en Algérie. Centre de recherche en économie appliquée (CREA), 5-23.
- Belanche, A., Yáñez-Ruiz, D. R., Detheridge, A. P., Griffith, G. W., Kingston-Smith, A. H., & Newbold, C. J. (2019). Maternal versus artificial rearing shapes the rumen microbiome having minor long-term physiological implications. *Environmental microbiology*, 21(11), 4360-4377.
- Belkasmi, F. (2012). Effet de la synchronisation et de l'insémination artificielle sur les performances de reproduction et la productivité de l'élevage ovin dans la région semiaride Algérienne. P 138.
- Belkasmi, F., Madani, T., Mouffok, C., & Semara, L. (2019). Enzymatic quality of colostrum in Ouled Djellal ewes, Algeria. *Biological Rhythm Research*, 1-9.
- Ben Kirane, A., Berger, Y., Bradford, G., Boujenane, I., Boukhlik, R., Bourifa, M., Derqaoui, L., El Aich, A., El Idrissi, M., Guessous, F., Hamliri, A., Hammondi, A., Johnson, D., Johnson, W., Kabbali, A., Ahlou-Kassi, A., Ouhelli, H., Rihani, N., Tibary, A. (1990). L'élevage du mouton dans un pays à climat méditerranéen, le système agropastoral du Maroc. Edition Kabbali A. et Berger Y.M, 235 p.
- Bendiab, N., Dekhili, M. (2012). Facteurs influençant la croissance des agneaux dans le Nord Est algérien. *Revue Agriculture*, 04, 03-04.
- Bentley, J. (2018). Colostrum management for the dairy goat kid. Fact sheet. Iowa State University, Ames. Accessed Aug. 9, 2018.
- Benyounes, A., & Lamrani, F. (2013a). Anoestrus saisonnier et activité sexuelle chez la brebis Ouled Djellal. *Livestock Research for Rural Development*, 25(8). http://www.lrrd.org/lrrd25/8/beny25141.htm

- Benyounes, A., & Lamrani, F. (2013b). Effet de La Saison sur La Reprise des Activites Ovarienne et Oestrale Apres le Part chez la Brebis Ouled Djellal. *Revue des Bioressources*, 257(1622), 1-6.
- Benyounes, A., Rezaiguia, M., & Lamrani, F. (2013a). Rendement reproductif des brebis Ouled Djellal et Taâdmit élevées dans la région nord-est d'Algérie. *Livestock Res. Rural Dev*, 25, 99.
- Benyounes, A., Rezaiguia, M., et Lamrani F. (2013b). Effet de la saison d'agnelage sur la mortalité des agneaux chez les races ovines Ouled Djellal et Taâdmit élevées dans le nord-est d'Algérie. *Revue Agriculture* (Algérie), n° 05, pp 5 9.
- Berge, A. C. B., Besser, T. E., Moore, D. A., & Sischo, W. M. (2009). Evaluation of the effects of oral colostrum supplementation during the first fourteen days on the health and performance of preweaned calves. *Journal of Dairy Science*, *92*(1), 286-295.
- Besser, T. E. (1993). Concentrations of passively acquired IgG1 antibodies in the intestinal lumen of the neonatal calf. *Veterinary immunology and immunopathology*, *38*(1-2), 103-112.
- Beyer, M., Jentsch, W., Kuhla, S., Wittenburg, H., Kreienbring, F., Scholze, H., ... & Metges, C. C. (2007). Effects of dietary energy intake during gestation and lactation on milk yield and composition of first, second and fourth parity sows. *Archives of animal nutrition*, 61(6), 452-468.
- Blanc, F., Bocquier, F., Agabriel, J., D'hour, P., & Chilliard, Y. (2006). Adaptive abilities of the females and sustainability of ruminant livestock systems. A review. Animal Research, 55(6), 489-510.
- Blum, J. W., & Hammon, H. (2000). Colostrum effects on the gastrointestinal tract, and on nutritional, endocrine and metabolic parameters in neonatal calves. *Livestock Production Science*, 66(2), 151-159.
- Blum, J. W., Hadorn, U., Sallmann, H. P., & Schuep, W. (1997). Delaying colostrum intake by one day impairs plasma lipid, essential fatty acid, carotene, retinol and α -tocopherol status in neonatal calves. *The Journal of nutrition*, *127*(10), 2024-2029.
- Bocquier, F., & Caja, G. (2001). Production et composition du lait de brebis : effets de l'alimentation. *Productions Animales*, 14(2), 129-140.
- Borg, R. C., Notter, D. R., & Kott, R. W. (2009). Phenotypic and genetic associations between lamb growth traits and adult ewe body weights in western range sheep. *Journal of Animal Science*, 87(11), 3506-3514.
- Boubekeur, A., Benyoucef, M., Lounassi, M., and Slimani, A. (2014). Performances de croissance et de viabilité des agneaux D'man dans la station INRAA d'Adrar (sud-ouest d'Algérie). *Rencontres Recherches Ruminant. 21 : 271*.

- Boubekeur, A., Benyoucef, M.T., Bousbia, A., Slimani, A., Maaraf, A., et Lounassi, M. (2019). Facteurs de variation de la croissance et la viabilité d'agneaux D'Man en oasis algériennes. *Livestock Research for Rural Development*. 31(3).
- Boucif, A., Azzi, N., Tainturier, D., & Niar, A. (2007). Seasonal variations of reproductive parameters in two local breeds of Algerian rams. *INRA and breeding institute (éd.)* : 14th Days, 3.
- Boudebza, A. (2015). Etude de la relation entre les paramètres sanguins et les performances de reproduction chez la brebis. Doctorat en Science, Biochimie, Institue des Sciences Vétérinaires, Université des Frères Mentouri, 216p.
- Boudebza, A., Abdeldjelil, M. C., Arzour, N., Benazzouz, H., & Bensegueni, A. (2016).
 Relation entre note d'état corporel à différents stades physiologiques et performances productives et reproductives chez la brebis Ouled Djellal. In *Options Méditerranéennes.* Series A : Mediterranean Seminars. CIHEAM-IAMZ, zaragoza (Spain)/FAO/INRA/CIRAD/Montpellier SubAgro/ICARDA/AGROPOLIS/CITA/INIA.
- Boukhliq, R. (2002). Méthodes de reproduction chez les ovins. Cours en ligne sur la reproduction ovine.
- Boussbaa, S., and Lachi A. (1992). Essais de synchronisation de l'œstrus à différentes doses de PMSG chez la brebis de race Ouled- Djellal dans la région de MAARIF, Willaya de M'SILA. Thèse d'ingénieur agronome, I.N.A. El-Harrach, Alger, 41p.
- Boussena, S., Bouaziz, O., Zerrougui, S., Derqaoui, L., & Tainturier, D. (2013). Performances de croissance corporelle et testiculaire avant le sevrage chez les agneaux de race Ouled Djellal. *Rev. Méd. Vét*, 164(4), 191-199.
- Brugère-Picoux, J. (2002). Maladies métaboliques des ruminants cours 2002. ENV. Alfort, France.
- Bühler, C., Hammon, H., Rossi, G. L., & Blum, J. W. (1998). Small intestinal morphology in eight-day-old calves fed colostrum for different durations or only milk replacer and treated with long-R3-insulin-like growth factor I and growth hormone. *Journal of animal science*, 76(3), 758-765.
- Busato, A., Faissler, D., Küpfer, U., & Blum, J. W. (2002). Body condition scores in dairy cows: associations with metabolic and endocrine changes in healthy dairy cows. *Journal of Veterinary Medicine Series A*, 49(9), 455-460.
- Cabello, G., & Levieux, D. (1981). Absorption of colostral IgG1 by the newborn lamb: influence of the length of gestation, birthweight and thyroid function. *Research in veterinary science*, *31*(2), 190-194.
- Cabrera, R. A., Lin, X., Campbell, J. M., Moeser, A. J., & Odle, J. (2012). Influence of birth order, birth weight, colostrum and serum immunoglobulin G on neonatal piglet survival. *Journal of animal science and biotechnology*, *3*(1), 1-10.

- Caja, G., Salama, A. A. K., & Such, X. (2006). Omitting the dry-off period negatively affects colostrum and milk yield in dairy goats. *Journal of dairy science*, 89(11), 4220-4228.
- Caldeira, R. M., Belo, A. T., Santos, C. C., Vazques, M. I., & Portugal, A. V. (2007). The effect of body condition score on blood metabolites and hormonal profiles in ewes. *Small Ruminant Research*, 68(3), 233-241.
- Calavas, D., Sulpice, P., Lepetitcolin, E., & Bugnard, F. (1998). Assessing the accuracy of a body condition scoring in ewes under field conditions. *Veterinary Research*, 2(29), 129-138
- Cam, M. A., Olfaz, M., & Soydan, E. (2010). Body Measurements Reflect Body Weights and Carcass Yields in Karayaka Sheep. *Asian J. Anim. Vet. Adv*, *5*, 120-127.
- Campion, F. P., Crosby, T. F., Creighton, P., Fahey, A. G., & Boland, T. M. (2019). An investigation into the factors associated with ewe colostrum production. *Small Ruminant Research*, *178*, 55-62.
- Cellard, F. (2018). État corporel du labrador : impact de facteurs néonataux et adultes (Doctoral dissertation).
- Chaturvedi, O. H., Bhatta, R., Verma, D. L., & Singh, N. P. (2006). Effect of flushing on nutrient utilization and reproductive performance of ewes grazing on community rangeland. *Asian-australasian journal of animal sciences*, 19(4), 521-525.
- Chemmam, M., Moujahed, N., Ouzrout, R., & Kayouli, C. (2009). Variations des performances chez la brebis" Ouled Djellel" sur pâturage dans le Sud-est de l'Algérie : Effets de la saison et de la complémentation. *Livestock Research for Rural Development*, 21(6).
- Chemmam, M., Meftah, N., & Boudechiche, M. L. (2014). Effects of the advance of the mating season on the reproduction and the weaning weight of Ouled Djellal sheep in the North-East of Algeria. *Livestock Research for Rural Development*, 26(8).
- Chigerwe, M., Tyler, J. W., Schultz, L. G., Middleton, J. R., Steevens, B. J., & Spain, J. N. (2008). Effect of colostrum administration by use of oroesophageal intubation on serum IgG concentrations in Holstein bull calves. *American journal of veterinary research*, 69(9), 1158-1163.
- Chikhi, A., & Boujenane, I. (2005). Performances d'engraissement et caractéristiques des carcasses des agneaux Boujaàd et Sardi au Maroc. *Ele Vét*, 58(4), 267-272.
- Chikhi, K., & Bencharif, A. (2016). La consommation de produits carnés en Méditerranée : quelles perspectives pour l'Algérie?. Ben Salem H.(ed.), Boutonnet JP (ed.), López-Francos A.(ed.), Gabiña D.(ed.), The value chains of Mediterranean sheep and goat products. Organisation of the industry, marketing strategies, feeding and production systems, Zaragoza: CIHEAM, 435-440.

- Chilliard, Y., Bocquier, F., & Doreau, M. (1998). Digestive and metabolic adaptations of ruminants to undernutrition, and consequences on reproduction. *Reproduction Nutrition Development*, 38(2), 131-152.
- Chniter, M., Dhaoui, A., Hammadi, M., Khorchani, T., and Nowak, R. (2014). Performances de croissance et risques de mortalité des agneaux D'man élevés en système intensif dans les oasis tunisiennes. *Rencontres Recherches Ruminant*, 21, 367.
- Chniter, M., Salhi, I., Harrabi, H., Khorchani, T., Lainé, A. L., Nowak, R., & Hammadi, M. (2016). Physiological changes in the peri-partum period and colostral IgG transfer in prolific D'man sheep: effects of parity and litter size. *Tropical animal health and production*, 48(2), 387-394.
- Cholet, P. (2017). Influence d'une restriction alimentaire sur des brebis en fin de gestation sur la vigueur de l'agneau à la naissance (Doctoral dissertation).
- Christley, R. M., Morgan, K. L., Parkin, T. D. H., & French, N. P. (2003). Factors related to the risk of neonatal mortality, birth-weight and serum immunoglobulin concentration in lambs in the UK. *Preventive Veterinary Medicine*, *57*(4), 209-226.
- Coffey, M. T., Seerley, R. W., & Mabry, J. W. (1982). The effect of source of supplemental dietary energy on sow milk yield, milk composition and litter performance. *Journal of animal science*, *55*(6), 1388-1394.
- Collier, R. J., Beede, D. K., Thatcher, W. W., Israel, L. A., & Wilcox, C. J. (1982). Influences of environment and its modification on dairy animal health and production. *Journal of Dairy Science*, 65(11), 2213-2227.
- Conneely, M., Berry, D. P., Sayers, R., Murphy, J. P., Lorenz, I., Doherty, M. L., & Kennedy, E. (2013). Factors associated with the concentration of immunoglobulin G in the colostrum of dairy cows. *Animal : an international journal of animal bioscience*, 7(11), 1824-1832.
- Contrepois, M. (1996). Vaccination contre les colibacilles entérotoxinogènes du veau. Renc Rech. *Ruminants*, 3, 131-138.
- Corner-Thomas, R. A., Hickson, R. E., Morris, S. T., Back, P. J., Ridler, A. L., Stafford, K. J., & Kenyon, P. R. (2015). Effects of body condition score and nutrition in lactation on twin-bearing ewe and lamb performance to weaning. *New Zealand Journal of Agricultural Research*, 58(2), 156-169.
- Craig, J. R., Dunshea, F. R., Cottrell, J. J., Wijesiriwardana, U. A., & Pluske, J. R. (2019). Primiparous and multiparous sows have largely similar colostrum and milk composition profiles throughout lactation. *Animals*, 9(2), 35.
- Dardillat, J., Trillat, G., et Larvor, P. (1978). Colostrum immunoglobulin concentration in cows: relationship with their calf mortality and with the colostrum quality of their female offspring. *Ann Rech Vet*, 9(2), 375-84.

- Davis, C. L., & Drackley, J. K. (1998). Liquid feeding programs. *The Development, Nutrition, and Management of the Young Calf. Iowa State University Press, Ames*, 259-282.
- Dawod, A., Helal, M. A., Mahboub, H. D., & Byomi, A. M. (2014). Transition management System, prepartum BCS, and dairy cattle performance. *J. Vet. Sci. Technol*, *3*(3), 1-16.
- Declerck, I., Dewulf, J., Sarrazin, S., & Maes, D. (2016). Long-term effects of colostrum intake in piglet mortality and performance. *Journal of animal science*, 94(4), 1633-1643.
- Dedieux, B., Cournut, E., & Gibon, A. (1989). Notation d'état corporel et systèmes d'élevage ovin Diagnostic et conseil pour l'alimentation des troupeaux en Cévennes. *INRA Productions animales*, 2(2), 79-88.
- Degen, A. A., & Shkolnik, A. (1978). Thermoregulation in fat-tailed Awassi, a desert sheep, and in German Mutton Merino, a mesic sheep. *Physiological Zoology*, *51*(4), 333-339.
- Deghnouche, K., Tlidjane, M., Meziane, T., & Touabti, A. (2011). Influence du stade physiologique sur divers paramètres biochimiques sanguins chez la brebis Ouled Djellal des zones arides du Sud Est algérien. *Revue de Medecine Veterinaire*, *162*(1), 3.
- Dehimi, M. L. (2005). Small ruminant breeds of Algeria. *Characterisation of small ruminant breeds in West Asia and North Africa North Africa*, 2, 55-90.
- Dekhili, M. (2002). Performances reproductives des brebis Ouled Djellal nées simples et doubles. 9ème. *Rencontre Recherche Ruminant*, INRA, 9, 155
- Dekhili, M. (2003). Relation entre le poids de naissance des agneaux (Ouled-Djellall) et le taux de sevrage à 90 jours. *Renc. Rech. Ruminants*, 10, 116.
- Dekhili, M. (2004). Étude de la productivité d'un troupeau de brebis de race Ouled-Djellal. 11 es Rencontres autour des Recherches des Ruminants. *INRA*, *11*, 234.
- Dekhili, M., & Mahane, S. (2004). Facteurs de l'accroissement en poids des agneaux (Ouled Djellal) de la naissance au sevrage. *Renc. Rech. Ruminants*, 11, 235.
- Dekhili, M. (2010). Fertilité des élevages ovins type « hodna » menés en extensif dans la région de Sétif. Agronomie. 0:1-7. <u>http://dspace.univ-setif.dz:8888/jspui/handle/123456789/344</u>
- Devillers, N., Le Dividich, J., Farmer, C., Mounier, A., Lefebvre, M., Prunier, A. (2005). Origine et conséquences de la variabilité de la production de colostrum par la truie et de la consommation de colostrum par les porcelets. Journées de la recherche porcine en France. 37:435.
- Djaout, A., Afri-Bouzebda, F., Chekal, F., El-Bouyahiaoui, R., Rabhi, A., Boubekeur, A., ... & Gaouar, S. B. S. (2017). Etat de la biodiversité des « races » ovines algériennes. *Gen. Biodiv. J*, *1*(1), 1-17.

- Djellal, F., Kadi, S.A., Mouhous, A., & Berchiche, M. (2015). Effet de la saison de naissance et du sexe sur la croissance avant sevrage des agneaux de la race Ouled Djellal (Algérie).
- Donovan, G. A., Dohoo, I. R., Montgomery, D. M., & Bennett, F. L. (1998). Associations between passive immunity and morbidity and mortality in dairy heifers in Florida, USA. *Preventive veterinary medicine*, *34*(1), 31-46.
- Douh, M., Aissaoui, C., Hicher, A., & Abdelmajid, S. (2019). Lambing and mortality rate in Ouled-Djellal sheeps in Tebessa region-Algeria. *Iraqi Journal of Veterinary Sciences*, *32*(2), 267-273.
- Dubreuil, P., Arsenault, J., & Belanger, D. (2005). Biochemical reference ranges for groups of ewes of different ages. *Veterinary Record*, 156(20), 636-638.
- Dudouet, C. (2003). La production du mouton. 2 eme edition. Editions France Agricole, 287.
- Dumont, B., González-García, E., Thomas, M., Fortun-Lamothe, L., Ducrot, C., Dourmad, J. Y., & Tichit, M. (2014). Forty research issues for the redesign of animal production systems in the 21st century. *Animal*, 8(8), 1382-1393.
- Duričić, D., Gelli, R., Turk, R., Folnožić, I., Šuran, J., Gračner, D., & Samardžija, M. (2017). The influence of body condition score on serum metabolite profiles in Boer does before and after parturition. *Veterinarski arhiv*, 87(5), 543-556.
- Dwyer, C. M., & Morgan, C. A. (2006). Maintenance of body temperature in the neonatal lamb: effects of breed, birth weight, and litter size. *Journal of Animal Science*, 84(5), 1093-1101.
- El Fadili, M. (2002). Amélioration de la productivité des races locales par le croisement. *Formation et de liaison du PNTTA. Bulletin mensuel.* (89).
- El Fadili, M. (2004). Facteurs de variation et performances en croisement de la race ovine Boujâad. I. Caractères de reproduction, viabilité et croissance pré sevrage. Awamia, 111, 101-116.
- Fahmy M. H. 1990. Devlopment of DLS breed of sheep: genetic and phenotypic parameters of date of lambing and litter size. Can. *J Animal Science*. 70:771-778.
- FAO. 2015. AQUASTAT Profil de Pays-Algérie. Organisation des Nations Unies pour l'alimentation et l'agriculture. Rome, Italie.
- FAOSTAT (2019). Food and Agriculture Organization of the United Nations. http://www.fao.org/faostat/fr/#data/QA (accessed September 21, 2019).
- Feleke, F. B., Berhe, M., Gebru, G., & Hoag, D. (2016). Determinants of adaptation choices to climate change by sheep and goat farmers in Northern Ethiopia: the case of Southern and Central Tigray, Ethiopia. SpringerPlus, 5(1), 1-15.

- Ferrari, C. V., Sbardella, P. E., Bernardi, M. L., Coutinho, M. L., Vaz Jr, I. S., Wentz, I., & Bortolozzo, F. P. (2014). Effect of birth weight and colostrum intake on mortality and performance of piglets after cross-fostering in sows of different parities. *Preventive veterinary medicine*, 114(3-4), 259-266.
- Fogarty, N. M., Safari, E., Mortimer, S. I., Greeff, J. C., & Hatcher, S. (2009). Heritability of feed intake in grazing Merino ewes and the genetic relationships with production traits. *Animal Production Science*, 49(12), 1080-1085.
- Foley, J. A., & Otterby, D. E. (1978). Availability, storage, treatment, composition, and feeding value of surplus colostrum: a review. *Journal of Dairy Science*, 61(8), 1033-1060.
- Forcada, F., & Abecia, J. A. (2006). The effect of nutrition on the seasonality of reproduction in ewes. *Reproduction Nutrition Development*, *46*(4), 355-365.
- Forrest, P. A., & Bichard, M. (1974). Analysis of production records from a lowland sheep flock 2. Flock statistics and reproductive performance. *Animal Science*, *19*(1), 25-32.
- Fournel, S., Rousseau, A. N., & Laberge, B. (2017). Rethinking environment control strategy of confined animal housing systems through precision livestock farming. *Biosystems Engineering*, 155, 96-123.
- Froment, P. (2007). Note d'état corporel et reproduction chez la vache laitière. *Doctorat* vétérinaire, Ecole National Vétérinaire d'Alfort.
- Frutos, P., Mantecón, Á. R., & Giráldez, F. J. (1997). Relationship of body condition score and live weight with body composition in mature Churra ewes.
- Fraysse, J.L., Guitard, J.P. (1992). Produire de la viande ovine. Éditions France Agricole, Paris. PP : 220.
- Furman-Fratczak, K., Rzasa, A., & Stefaniak, T. (2011). The influence of colostral immunoglobulin concentration in heifer calves' serum on their health and growth. *Journal of dairy science*, *94*(11), 5536-5543.
- Gallo, S., & Davies, D. A. R. (1987). Relationship between litter size and colostrum characteristics in Cambridge and Suffolk X Cambridge ewes. *Archivos de Medicina Veterinaria (Chile)*. 19(2): 47-55.
- Gani, F., & Niar, A. (2019). Seasonal variations of the reproductive activity in local breed's ewes raised in the south-west of Algeria. *BIONATURE*, 116-124.
- Gani, F., & Niar, A. (2020). Reproductive characteristics of local sheep breeds in the saharan region of Béchar in ALGERIA. *Life sciences leaflets*, 127, 38-45.
- Gaouar, S. B. S., Da Silva, A., Ciani, E., Kdidi, S., Aouissat, M., Dhimi, L., ... & Mehtar, N. (2015). Admixture and local breed marginalization threaten Algerian sheep diversity. *PloS one*, 10(4), e0122667.

- Gardner, D. S., Buttery, P. J., Daniel, Z., & Symonds, M. E. (2007). Factors affecting birth weight in sheep: maternal environment. *Reproduction*, 133(1), 297-307.
- Gartioux, J.P. (2003). La transmission de l'immunité colostrale. Etude au sein d'une ferme expérimentale de Saône et Loire (Thèse pour l'obtention du grade de Docteur vétérinaire). Ecole Nationale Vétérinaire de Lyon. 146 p.
- Gaskins, C. T., Snowder, G. D., Westman, M. K., & Evans, M. (2005). Influence of body weight, age, and weight gain on fertility and prolificacy in four breeds of ewe lambs. *Journal of Animal Science*, 83(7), 1680-1689.
- Gauthier, S. F., Pouliot, Y., & Maubois, J. L. (2006). Growth factors from bovine milk and colostrum: composition, extraction and biological activities. *Le Lait*, 86(2), 99-125.
- Gernand, E., König, S., & Kipp, C. (2019). Influence of on-farm measurements for heat stress indicators on dairy cow productivity, female fertility, and health. *Journal of dairy science*, *102*(7), 6660-6671.
- Ghasemi-Panahi, B., Rafat, S. A., Ebrahimi, M., Akbarzadeh, M. H., & Hajializadeh Valiloo, R. (2016). New Technique for Activating Reproductive System during Non-Breeding Season in Ghezel Ewes. *Iranian Journal of Applied Animal Science*, 6(2), 357-361.
- Gibon, A. (1981). Pratiques d'éleveurs et résultats d'élevage dans les Pyrénées Centrales, logique de la conduite des troupeaux et possibilités d'amélioration. *INA PG, Paris Grignon, France*.
- Gilbert, R. P., Gaskins, C. T., Hillers, J. K., Parker, C. F., & McGuire, T. C. (1988). Genetic and environmental factors affecting immunoglobulin G1 concentrations in ewe colostrum and lamb serum. *Journal of Animal Science*, 66(4), 855-863.
- Główka, N., & Woźniewicz, M. (2019). Potential use of Colostrum Bovinum supplementation in athletes–A review. *Acta Scientiarum Polonorum Technologia Alimentaria*, 18(2), 115-123.
- Goran, G. V. (2010). Dynamics of some mineral elements in sheep colostrum. Bulletin of University of Agricultural Sciences and Veterinary Medicine Cluj-Napoca. Veterinary Medicine, 67(2).
- Górová, R., Pavlíková, E., Blaško, J., Meľuchová, B., Kubinec, R., Margetín, M., & Soják, L. (2011). Temporal variations in fatty acid composition of individual ewes during first colostrum day. *Small Ruminant Research*, 95(2-3), 104-112.
- Gulliksen, S. M., Lie, K. I., Sølverød, L., & Østerås, O. (2008). Risk factors associated with colostrum quality in Norwegian dairy cows. *Journal of dairy science*, *91*(2), 704-712.
- Habeeb, A. A., Gad, A. E., & Atta, M. A. (2018). Temperature-humidity indices as indicators to heat stress of climatic conditions with relation to production and reproduction of farm animals. *International Journal of Biotechnology and Recent Advances*, *1*, 35-50.

- Hadbaoui, A., & Senoussi, A. (2016). Organisation de la chaine de valeur de la filière de viande ovine dans la steppe algérienne : Cas de la région de M'Sila. In *Options Méditerranéennes. Series A: Mediterranean Seminars*. No.115 pp.87-93.
- Hadjipanayiotou, M. (1995). Composition of ewe, goat and cow milk and of colostrum of ewes and goats. *Small Ruminant Research*, 18(3), 255-262.
- Halliday, R., Russel, A. J. F., Williams, M. R., & Peart, J. N. (1978). Effects of energy intake during late pregnancy and of genotype on immunoglobulin transfer to calves in suckler herds. *Research in veterinary science*, *24*(1), 26-31.
- Hanson, J. D., Baker, B. B., & Bourdon, R. M. (1993). Comparison of the effects of different climate change scenarios on rangeland livestock production. [North America-Great Plains].
- Harkat, S., Laoun, A., Benali, R., Outayeb, D., Ferrouk, M., Maftah, A., ... & Lafri, M. (2015). Phenotypic characterization of the major sheep breed in Algeria. *Revue Méd. Vét*, 166(5-6), 138-147.
- Hatcher, S., Atkins, K. D., & Safari, E. (2009). Phenotypic aspects of lamb survival in Australian Merino sheep. *Journal of Animal Science*, 87(9), 2781-2790.
- Hayes, B. J., Bowman, P. J., Chamberlain, A. J., Savin, K., Van Tassell, C. P., Sonstegard, T. S., & Goddard, M. E. (2009). A validated genome wide association study to breed cattle adapted to an environment altered by climate change. *PloS one*, 4(8), e6676.
- Hernández-Castellano, L. E., Almeida, A. M., Renaut, J., Argüello, A., & Castro, N. (2016). A proteomics study of colostrum and milk from the two major small ruminant dairy breeds from the Canary Islands: a bovine milk comparison perspective. J. Dairy Res, 83, 366-374.
- Higaki, S., Nagano, M., Katagiri, S., & Takahashi, Y. (2013). Effects of parity and litter size on the energy contents and immunoglobulin G concentrations of Awassi ewe colostrum. *Turkish Journal of Veterinary and Animal Sciences*, *37*(1), 109-112.
- Hoedemaker, M., Prange, D., Zerbe, H., Frank, J., Daxenberger, A., & Meyer, H. H. D. (2004). Peripartal propylene glycol supplementation and metabolism, animal health, fertility, and production in dairy cows. *Journal of dairy science*, 87(7), 2136-2145.
- Inyangala, B. A. O., Rege, J. E. O., & Itulya, S. (1992). Growth traits of the Dorper sheep. I. Factors influencing growth traits.
- Jacques, S. (2012). Succédanés du colostrum et transfert d'immunité passive chez le veau nouveau-né (Doctoral dissertation).
- Jalilian, M. T., & Moeini, M. M. (2013). The effect of body condition score and body weight of Sanjabi ewes on immune system, productive and reproductive performance. *Acta Agriculturae Slovenica*, 102(2), 99.

- Jalilian, M.T., and Moeini, M.M. (2013). The effect of body condition score and body weight of Sanjabi ewes on immune system, productive and reproductive performance. Acta argiculturae Slovenica. 102(2):99-106.
- Janicot, S., Aubertin, C., Bernoux, M., Douias, E., Jean François Guégan, J.F., Mazurek, H., Sultan, B., Reinert, M.(2015). Changement climatique Quels défis pour le Sud ? IRD édition, 277.
- Jean-Charles. (2015). Le contrôle de performances des ovins allaitants. Chambre d'agriculture.
- Johnson M.H., Everitt B.J. (2001). Reproduction. De Boeck : Bruxelles, 298.
- Karakus, F., & Atmaca, M. (2016). The effect of ewe body condition at lambing on growth of lambs and colostral specific gravity. *Archives Animal Breeding*, *59*, 107-112.
- Kardjadj, M., & Luka, P. D. (2016). Current situation of milk and red meat industry in Algeria. *J Nutr Food Sci*, 6(4).
- Karfel, M., Chikhi, A., and Boulanouar, B. (2005). Performances de reproduction et de la race D'man au domaine expérimental de l'INRA d'errachidia au Maroc. *Rencontres Recherches Ruminant*, 12,206.
- Kehoe, S. I., Jayarao, B. M., & Heinrichs, A. J. (2007). A survey of bovine colostrum composition and colostrum management practices on Pennsylvania dairy farms. *Journal of dairy science*, *90*(9), 4108-4116.
- Keskin, M., Güler, Z., Gül, S., & Biçer, O. (2007). Changes in gross chemical compositions of ewe and goat colostrum during ten days postpartum. *Journal of Applied Animal Research*, 32(1), 25-28.
- Kessler, E. C., Bruckmaier, R. M., & Gross, J. J. (2019). Immunoglobulin G content and colostrum composition of different goat and sheep breeds in Switzerland and Germany. *Journal of dairy science*, 102(6), 5542-5549.
- Kessler, E. C., Bruckmaier, R. M., & Gross, J. J. (2020). Comparative estimation of colostrum quality by Brix refractometry in bovine, caprine, and ovine colostrum. *Journal of Dairy Science*. 20, A399–A811.
- Kenyon, P. R., Morel, P. C. H., & Morris, S. T. (2004). The effect of individual liveweight and condition scores of ewes at mating on reproductive and scanning performance. *New Zealand Veterinary Journal*, 52(5), 230-235.
- Khaldi, G. (1973). Estimation de la production laitière de la brebis Barbarine. Mémoire de fin d'Etude de Troisième Cycle, INAT, 69 p.
- Kincaid, R. L., & Cronrath, J. D. (1992). Zinc concentration and distribution in mammary secretions of peripartum cows. *Journal of dairy science*, 75(2), 481-484.

- Klobasa, F., Werhahn, E., & Butler, J. E. (1987). Composition of sow milk during lactation. *Journal of animal science*, 64(5), 1458-1466.
- Klobasa, F., Werhahn, E., & Butler, J. E. (1987). Composition of sow milk during lactation. *Journal of animal science*, 64(5), 1458-1466.
- Kráčmar, S., Kuchtík, J., Baran, M., Váradyová, Z., Kráčmarová, E., Gajdůšek, S., & Jelínek, P. (2005). Dynamics of changes in contents of organic and inorganic substances in sheep colostrum within the first 72 h after parturition. *Small ruminant research*, 56(1-3), 183-188.
- Kruse, V. (1970). Yield of colostrum and immunoglobulin in cattle at the first milking after parturition. *Animal Science*, *12*(4), 619-626.
- Kumar, H., Goyal, A., Kumar, S., Kumar, K., Neeraj., Seth, R. (2017). chemical and immunological quality of sheep colostrum: effect of breed. Human Health and Nutrition. 978-81-932755-7-3.
- Lafri, M., Ferrouk, M., Harkat, S., Routel, A., Medkouk, M., & Dasilva, A. (2014). Caractérisation génétique des races ovines algériennes. Chentouf M., Lopez-Francos A., Bengoumi M., Gabina D.(éds.). Technology creation and transfer in small ruminants: roles of research, development services and farmer associations. Options méditerranéennes (CIHEAM), série A, (108), 293-298.
- Lamrani, F., Benyounes, A., El Bouyahiaoui, R., Toumi Feddaoui, K., & Sebbagh, L. (2008). Effet du mode d'induction et de synchronisation des chaleurs sur le rendement reproductif des brebis Ouled Djellal. *Recherche Agronomique*, 21, 59-71.
- Lamraoui, R., Bouzebda-Afri, F., & Bouzebda, Z. (2016). Biochemical Blood Parameters and Body Weight Change During Postpartum Period of Ouled Djellal Ewes in Algerian Semi-Arid Area. *Global Veterinaria*, 17(6).
- Laoun, A., Harkat, S., Benali, R., Yabrir, B., Hakem, A., Ranebi, D., ... & Lafri, M. (2015). Caractérisation phénotypique de la race ovine Rembi d'Algérie. *Revue d'élevage et de* médecine vétérinaire des pays tropicaux, 68(1), 19-26.
- Lassoued, N., Rekik, M., Mahouachi, M., &Hamouda, M. B. (2004). The effect of nutrition prior to and during mating on ovulation rate, reproductive wastage, and lambing rate in three sheep breeds. *Small Ruminant Research*, *52*(1-2), 117-125.
- Lavoie, J. P., Spensley, M. S., Smith, B. P., & Mihalyi, J. (1989). Colostral volume and immunoglobulin G and M determinations in mares. *American journal of veterinary research*, 50(4), 466-470.
- Le Dividich, J., Herpin, P., Mourot, J., & Colin, A. P. (1994 a). Effect of low-fat colostrum on fat accretion and lipogenic enzyme activities in adipose tissue in the 1-day-old pig. *Comparative Biochemistry and Physiology Part A: Physiology*, *108*(4), 663-671.
- Le Dividich, J., Herpin, P., & Rosario-Ludovino, R. M. (1994b). Utilization of colostral energy by the newborn pig. *Journal of animal science*, 72(8), 2082-2089.

- Le Dividich, J., Rooke, J. A., & Herpin, P. (2005). Nutritional and immunological importance of colostrum for the new-born pig. *The Journal of Agricultural Science*, *143*(6), 469-485.
- Lécrivain, E., and Janeau, G. (1988). Mortalité néonatale d'agneaux nés en plein air sans aide de l'éleveur. *INRA Prod. Anim*, 1(5), 331-338.
- Levieux, D. (1984). Transmission de l'immunité colostrale chez le veau. Le Point *Vétérinaire*, *16* (82), 311-315.
- Levieux, D. (1999). Le colostrum, un lait particulièrement riche en de nombreux composants : peut-on en déceler la présence dans les livraisons de lait de vache?. Le lait. 79(5):465-488.
- Logan, E. F. (1978). Factors influencing the quantity and quality of colostrum in the cow. *Veterinary Science Communications*, 2(1), 39-46.
- Lucien, C., Laurent, D., François, D., Isabelle, D.B., Nadége, T. (2005). Reproduction des animaux d'élevage. 2éme édition. P 407.
- Macé, T., Hazard, D., Carrière, F., Douls, S., Foulquié, D., & González-García, E. (2019a). Relationships between body reserve dynamics and rearing performances in meat ewes. *Journal of animal science*, 97(10), 4076-4084.
- Macé, T., González-García, E., Carriere, F., Douls, S., Foulquié, D., Robert-Granie, C., & Hazard, D. (2019 b). Intra-flock variability in the body reserve dynamics of meat sheep by analyzing BW and body condition score variations over multiple production cycles. *animal*, *13*(9), 1986-1998.
- Madani, T. 1987. Contribution à la connaissance des races ovines algérienne. Cas des races de Ouled Djellal. Etude de la morphologie et des caractères de reproduction et production. Mémoire d'ingénieur. INA El Harrach. Alger.
- Madani, T., Allouche, L., Saffidine, N., Belkasmi, F., & Semara, L. (2013). Maternal and neonatal behaviors of Ouled Djellal sheep breed and their effects on production parameters. *Small Ruminant Research*, 114(1), 46-50.
- Madani, T., Chouia, F., & Abbas, K. (2009). Effect of oestrus synchronisation and body condition on reproduction of anoestrous Ouled Djellal ewes. *Asian Journal of Animal and Veterinary Advances*, 4(1), 34-40.
- Mahan, D. C. (1990). Mineral nutrition of the sow: a review. Journal of animal science, 68(2), 573-582.
- Maillard, R. (2006). Composition et rôle du colostrum chez les bovins. *Point Vét*, 37, 106-109.
- Maillard, R., and B. Guin. (2013). Immunité colostrale chez les bovins, Bull. GTV, 71 : 17-24.

- Makhlouf, A., Titaouine, M., Mohamdi, H., & Yakoub, F. (2020). Effect of different altitude on reproductive performances and mineral assessment in Ouled Djellal ewes during the mating period. *Tropical Animal Health and Production*, *52*(6), 3275-3283.
- Mangin, S.A. (2002). Transfert d'immunité coclostrale chez le veau. Thèse de doctorat vétérinaire. Faculté de médecine de Créteil, Alfort, p. 92.
- Manzoor, A., Untoo, M., Zaffar, B., Afzal, I., Fayaz, A., Dar, Z. A., & Shafiq, S. (2018). Performance profile of dairy animals under compromise with dynamics in body condition score. A Review. J. Anim. Heal. Prod, 6, 80-85.
- Martin-Rosset, W., Vernet, J., Dubroeucq, H., Arnaud, G., Picard, A., & Vermorel, M. (2008). Variation of fatness and energy content of the body with body condition score in sport horses and its prediction. *Nutrition of the exercising horse*, 167-176.
- Mathieu, H. (1985). Facteurs de variation de la composition du lait. In : Luquet L.F.M. (Ed.), Laits et produits laitiers. 1. Les laits de la mamelle à la laiterie. Lavoisier : Paris, 1057-1060.
- Maxa, J., Sharifi, A. R., Pedersen, J., Gauly, M., Simianer, H., & Norberg, E. (2009). Genetic parameters and factors influencing survival to twenty-four hours after birth in Danish meat sheep breeds. *Journal of Animal Science*, 87(6), 1888-1895.
- McGuire, T. C., Regnier, J., Kellom, T., & Gates, N. L. (1983). Failure in passive transfer of immunoglobulin G1 to lambs: measurement of immunoglobulin G1 in ewe colostrums. *American journal of veterinary research*, 44(6), 1064.
- McGuirk, S. M., & Collins, M. (2004). Managing the production, storage, and delivery of colostrum. *Veterinary Clinics: Food Animal Practice*, 20(3), 593-603.
- Mebirouk-Boudechiche, L., Boudechiche, L., Ferhat, R., & Tahar, A. (2014). Relation entre disponibilités en Herbe, ingestion et activités alimentaires de béliers au pâturage. *Archivos de zootecnia*, 63(242), 277-287.
- Mellor, D. J., & Cockburn, F. (1986). A comparison of energy metabolism in the new-born infant, piglet and lamb. *Quarterly Journal of Experimental Physiology: Translation and Integration*, 71(3), 361-379.
- Mellor, D.J. (1987). Nutritional effects on the fetus and mammary gland during pregnancy. *Proceedings of the Nutrition Society*, 46(2), 249-257.
- Meredef, A., & Madani, T. (2015). Dynamique des réserves corporelles de la brebis Ouled Djellal en zone semi-aride. *Livestock Research for Rural Development*. *Volume 27 (4)*. <u>http://www.lrrd.org/lrrd27/4/mere27069.html</u>
- Merghem, M., Diebe, N. B., Belaib, I., & Soltani, N. (2018). Etude des facteurs de la croissance des agneaux (Ouled-Djellal) dans la région de Sétif. <u>https://scholar.google.com/scholar?oi=bibs&cluster=10241538808312405494&btnI=1</u> <u>&hl=fr</u>.

- Migdal, W. (1991). Chemical composition of colostrum and milk in sows fed animal fat supplemented diets. *World Rev Anim Prod*, *4*, 11-15.
- Mirand, P. P., Mosoni, L., Levieux, D., Attaix, D., Bayle, G., & Bonnet, Y. (1990). Effect of colostrum feeding on protein metabolism in the small intestine of newborn lambs. *Neonatology*, 57(1), 30-36.
- Mohan Kumar, S. M., Balasubramanian, P., Dharmaraj, M., & Mohan Kumar, P. S. (2012). Neuroendocrine regulation of adaptive mechanisms in livestock. In *Environmental* stress and amelioration in livestock production (pp. 263-298). Springer, Berlin, Heidelberg.
- Morel, P. C. H., Schollum, L. M., Buwalda, T. R., & Pearson, G. (1995). Digestibility of bovine immunoglobulin in the piglet. *Manipulating pig production V (Ed. DP Hennesey, PD Cranwell)*. Australasian Pig Science Association, Werribee, Australia, p.181.
- Morin, D. E., Constable, P. D., Maunsell, F. P., & McCoy, G. C. (2001). Factors associated with colostral specific gravity in dairy cows. *Journal of Dairy Science*, 84(4), 937-943.
- Morin, D. E., Nelson, S. V., Reid, E. D., Nagy, D. W., Dahl, G. E., & Constable, P. D. (2010). Effect of colostral volume, interval between calving and first milking, and photoperiod on colostral IgG concentrations in dairy cows. *Journal of the American Veterinary Medical Association*, 237(4), 420-428.
- Morrill, K. M., Conrad, E., Lago, A., Campbell, J., Quigley, J., & Tyler, H. (2012). Nationwide evaluation of quality and composition of colostrum on dairy farms in the United States. *Journal of dairy science*, *95*(7), 3997-4005.
- Morris, S. T., McCutcheon, S. N., & Revell, D. K. (2000). Birth weight responses to shearing ewes in early to mid gestation. *Animal Science*, *70*(2), 363-369.
- Morton, J. M., Tranter, W. P., Mayer, D. G., & Jonsson, N. N. (2007). Effects of environmental heat on conception rates in lactating dairy cows: critical periods of exposure. *Journal of Dairy Science*, *90*(5), 2271-2278.
- Mouffok, C., Madani, T., Smara, L., Baitiche, M., Allouche, L., & Belkasmi, F. (2011). Relationship between body condition score, body weight, some nutritional metabolites changes in blood and reproduction in Algerian Montbeliad cows. *Veterinary World*, 4(10).
- Moula, N. (2018). Caractérisation de la race ovine algérienne Tazegzawth. *Tropicultura*, *36*(1), 43-53.
- Muggli, N. E., Hohenboken, W. D., Cundiff, L. V., & Kelley, K. W. (1984). Inheritance of maternal immunoglobulin G1 concentration by the bovine neonate. *Journal of animal science*, *59*(1), 39-48.

- Nardone, A., Lacetera, N., Bernabucci, U., & Ronchi, B. (1997). Composition of colostrum from dairy heifers exposed to high air temperatures during late pregnancy and the early postpartum period. *Journal of dairy Science*, *80*(5), 838-844.
- Ndoutamia, G., & Ganda, K. (2005). Détermination des paramètres hématologiques et biochimiques des petits ruminants du Tchad. *Revue de médecine vétérinaire*, 156(4), 202-206.
- Newcomb, M. D., Harmon, D. L., Nelssen, J. L., Thulin, A. J., & Allee, G. L. (1991). Effect of energy source fed to sows during late gestation on neonatal blood metabolite homeostasis, energy stores and composition. *Journal of animal science*, 69(1), 230-236.
- Niar, A., Zidane, K., Kabir, A., Benallou, B., Al-Dahache, S. Y., & Ouzrout, R. (2001). Algerian sheep are nonseasonal breeders:" Clinical, cytological and histological studies". *Sciences & Technologies. A, sciences exactes*, 81-84.
- Noblet, J., & Etienne, M. (1986). Effect of energy level in lactating sows on yield and composition of milk and nutrient balance of piglets. *Journal of Animal Science*, 63(6), 1888-1896.
- Notter, D. R. (2002). Opportunities to reduce seasonality of breeding in sheep by selection. *Sheep Goat Res J*, 17(3), 21-32.
- Nowak, R., Poindron, P. (2006). From birth to colostrum: early steps leading to lamb survival. *Reproduction Nutrition Development*, 46(4), 431-446.
- Nuntapaitoon, M., Juthamanee, P., Theil, P. K., & Tummaruk, P. (2020). Impact of sow parity on yield and composition of colostrum and milk in Danish Landrace× Yorkshire crossbred sows. *Preventive Veterinary Medicine*, 181, 105085.
- Nürnberg, K., Wegner, J., &Ender, K. (1998). Factors influencing fat composition in muscle and adipose tissue of farm animals. *Livestock Production Science*, *56*(2), 145-156.
- Odde, K. C. (1988). Survival of the neonatal calf. Veterinary Clinics of North America: Food Animal Practice, 4(3), 501-508.
- Oikonomou, G., Arsenos, G., Valergakis, G. E., Tsiaras, A., Zygoyiannis, D., & Banos, G. (2008). Genetic relationship of body energy and blood metabolites with reproduction in Holstein cows. *Journal of Dairy Science*, 91(11), 4323-4332.
- Ólafsdóttir, H. Ó.2012. *Energy and protein nutrition of ewes in late pregnancy* (Doctoral dissertation). MS thesis. Agricultural University of Iceland. 111 P
- Oldham, C. M., Thompson, A. N., Ferguson, M. B., Gordon, D. J., Kearney, G. A., & Paganoni, B. L. (2011). The birthweight and survival of Merino lambs can be predicted from the profile of liveweight change of their mothers during pregnancy. *Animal Production Science*, *51*(9), 776-783.

- Ollion, E., Ingrand, S., Delaby, L., Trommenschlager, J. M., Colette-Leurent, S., & Blanc, F. (2016). Assessing the diversity of trade-offs between life functions in early lactation dairy cows. *Livestock Science*, 183, 98-107
- ONS. (2014). Enquête emploi auprès des ménages (2013). Collections Statistiques, 185, Série S : Statistiques Sociales. Alger : Office National des Statistiques.
- Oujagir, L., Menassol, J., Cognie, J., Fabre-Nys, C., Freret, S., Piezel, A., & Scaramuzzi, R. (2011). Effets de l'état corporel et de la complémentation alimentaire sur la réponse des brebis Ile-de-France à l'effet du bélier en contre saison The effect of body condition and food supplement on the response of Ile-de-France ewes to the ram effect out of breeding season.
- Padodara, R. J., & Jacob, N. (2013). Climate change: Effect on growth of animals. Basic Research Journal of Agricultural Science and Review, 2(4), 85-90.
- Pakkanen, R., & Aalto, J. (1997). Growth factors and antimicrobial factors of bovine colostrum. *International Dairy Journal*, 7(5), 285-297.
- Pattinson, S. E., & Thomas, E. W. (2004). The effect of sire breed on colostrum production of crossbred ewes. *Livestock Production Science*, *86*(1-3), 47-53.
- Perino, L. J., Wittum, T. E., & Ross, G. S. (1995). Effects of various risk factors on plasma protein and serum immunoglobulin concentrations of calves at postpartum hours 10 and 24. American journal of veterinary research, 56(9), 1144-1148.
- Pesántez-Pacheco, J. L., Heras-Molina, A., Torres-Rovira, L., Sanz-Fernández, M. V., García-Contreras, C., Vázquez-Gómez, M., & Martínez-Ros, P. (2019). Influence of maternal factors (Weight, Body Condition, Parity, and Pregnancy Rank) on plasma metabolites of dairy ewes and their lambs. *Animals*, 9(4), 122.
- Pires Júnior, J. B., Buonora, C. D. A., Afonso, J. A. B., Dantas, F. R., Pereira, A. L. L., Vieira, A. C. S., & de Mendonça, C. L. (2013). Passive transfer of immunity in newborn calves delivery by cesarean section. *Revista Brasileira de Medicina Veterinária*, 35(2), 111-116.
- Playford, R. J., Macdonald, C. E., & Johnson, W. S. (2000). Colostrum and milk-derived peptide growth factors for the treatment of gastrointestinal disorders. *The American Journal of Clinical Nutrition*, 72(1), 5-14.
- Ptáček, M., Ducháček, J., Stádník, L., & Fantová, M. (2017). Effects of age and nutritional status at mating on the reproductive and productive traits in Suffolk sheep kept under permanent outdoor management system. *Czech Journal of Animal Science*, 62(5), 211-218.
- Quesnel, H., Farmer, C., & Devillers, N. (2012). Colostrum intake: Influence on piglet performance and factors of variation. *Livestock Science*, *146*(2-3), 105-114.
- Quigley Iii, J. D., Kost, C. J., & Wolfe, T. M. (2002). Absorption of protein and IgG in calves fed a colostrum supplement or replacer. *Journal of dairy science*, 85(5), 1243-1248.

- Raboisson, D., Trillat, P., & Cahuzac, C. (2016). Failure of passive immune transfer in calves: a meta-analysis on the consequences and assessment of the economic impact. *PloS one*, *11*(3), e0150452.
- Rainard, P., & Riollet, C. (2006). Innate immunity of the bovine mammary gland. *Veterinary research*, *37*(3), 369-400.
- Rauw, W. M., Thain, D. S., Teglas, M. B., Wuliji, T., Sandstrom, M. A., & Gomez-Raya, L. (2010). Adaptability of pregnant Merino ewes to the cold desert climate in Nevada. *Journal of Animal Science*, 88(3), 860-870.
- Reber, A. J., Donovan, D. C., Gabbard, J., Galland, K., Aceves-Avila, M., Holbert, K. A., ... & Hurley, D. J. (2008). Transfer of maternal colostral leukocytes promotes development of the neonatal immune system: I. Effects on monocyte lineage cells. *Veterinary immunology and immunopathology*, 123(3-4), 186-196.
- Rege, J.E., Toe, F., Mukasa-Mugerwa, E., Tembely, S., Anindo, D., Baker, R.L., Lahlou-Kassi. (2000). Reproductive characteristics of Ethiopian highland sheepII. Genetic parameters of semen characteristics and their relationship with testicular measurments in ram lambs. Small ranin. *Res Volume*, 37, 173-187.
- Ricordeau, G., Desvignes, A., Tchamitchian, L., Rastogi, R., et Lefevre, C. (1976). Amélioration de la productivité des brebis Berrichonnes du Cher (BC) par croisement. I. Productivité numérique des brebis BC, Cotentin, Border Leicester, Romanov et de 3 types de F1. Ann. *Génétique Sélection Anim*, 8, 367-389.
- Romero, T., Beltrán, M. C., Rodríguez, M., De Olives, A. M., & Molina, M. P. (2013). Goat colostrum quality: Litter size and lactation number effects. *Journal of dairy science*, 96(12), 7526-7531.
- Ronchi, B., & Nardone, A. (2003). Contribution of organic farming to increase sustainability of Mediterranean small ruminants livestock systems. *Livestock Production Science*, 80(1-2), 17-31.
- Rooke, J. A., & Bland, I. M. (2002). The acquisition of passive immunity in the new-born piglet. *Livestock Production Science*, 78(1), 13-23.
- Rose, G., Kause, A., Mulder, H. A., van der Werf, J. H. J., Thompson, A. N., Ferguson, M. B., & van Arendonk, J. M. (2013). Merino ewes can be bred for body weight change to be more tolerant to uncertain feed supply. *Journal of Animal Science*, 91(6), 2555-2565.
- Ruiz, P., Seseña, S., Rieiro, I., & Palop, M. L. (2015). Effect of postpartum time and season on the physicochemical characteristics of Murciano-Granadina goat colostrum. *International Journal of Dairy Technology*, 68(1), 88-96.
- Russel, A. J. F., Doney, J. M., & Gunn, R. G. (1969). Subjective assessment of body fat in live sheep. *The Journal of Agricultural Science*, 72(3), 451-454.
- Pryce, J. E., Coffey, M. P., & Simm, G. (2001). The relationship between body condition score and reproductive performance. *Journal of Dairy Science*, 84(6), 1508-1515.

- Sadoud, M. (2017). Analyse des contraintes pesant sur la compétitivité de la filière viande bovine en Algérie. *Viandes & Produits Carnés*, 1.
- Safsaf, B., & Tlidjane, M. (2010). Effet du type de synchronisation des chaleurs sur les paramètres de la reproduction des brebis Ouled Djellal dans la steppe algérienne. *Dans Renc. Rech. Ruminants*, 17.
- Saleem, A. H., Hussain, T., Tahir, M. Z., Ali, A., Khan, W. A., Dawood, M., ... & Rehman, Z. (2015). Role of leptin in growth, reproduction and milk production in farm animals: are view. Adv. Anim. Vet. Sci, 3(5), 302-307.
- Saul, G., Kearney, G., & Borg, D. (2011). Pasture systems to improve productivity of sheep in south-western Victoria 2. Animal production from ewes and lambs. *Animal Production Science*, 51(11), 982-989.
- Sawyer, M., Willadsen, C. H., Osburn, B. I., & McGuire, T. C. (1977). Passive transfer of colostral immunoglobulins from ewe to lamb and its influence on neonatal lamb mortality. *Journal of the American Veterinary Medical Association*, 171(12), 1255-1259.
- Scaramuzzi, R. J., Campbell, B. K., Downing, J. A., Kendall, N. R., Khalid, M., Muñoz-Gutiérrez, M., & Somchit, A. (2006). A review of the effects of supplementary nutrition in the ewe on the concentrations of reproductive and metabolic hormones and the mechanisms that regulate folliculogenesis and ovulation rate. *Reproduction Nutrition Development*, 46(4), 339-354.
- Schmidely, P., Bas, P., Morand-Fehr P., Hervieu, J., Rouzeau, A. (1995). Comparaison de 3 méthodes d'estimation de la composition corporelle des chèvres laitières sèches ou en lactation. In : Purroy A. (ed.). Body condition of sheep and goats: Methodological aspects and applications . Zaragoza : CIHEAM, p. 141-150.
- Seerley, R. W., Maxwell, J. S., & McCampbell, H. C. (1978). A comparison of energy sources for sows and subsequent effect on piglets. *Journal of Animal Science*, 47(5), 1114-1120.
- Sejian, V. (2011). Global climate change: role of livestock. Asian J. Agric. Sci, 3, 19-25.
- Sejian, V., Bhatta, R., Gaughan, J., Malik, P. K., Naqvi, S. M. K., & Lal, R. (2017). Adapting sheep production to climate change. In *Sheep Production Adapting to Climate Change* (pp. 1-29). Springer, Singapore.
- Seo, S. A., Seo, H. R., & Heo, Y. T. (2018). Effective Components of Bovine Colostrum and Its Applications. *Journal of Embryo Transfer*, 33(3), 159-168.
- Serieys, F. (1993). Le colostrum de vache. Smith Kline Beecham, Ploufragan, France. 88p.
- Shahriar, M. S., Smith, D., Rahman, A., Freeman, M., Hills, J., Rawnsley, R., ... & Bishop-Hurley, G. (2016). Detecting heat events in dairy cows using accelerometers and unsupervised learning. *Computers and Electronics in Agriculture*, 128, 20-26.

- Shubber, A. H., Doxey, D. L., Black, W. J. M., & Fitz Simons, J. (1979). Immunoglobulin levels in ewe colostrum and in lamb serum. *Research in Veterinary Science*, 27(3), 283-285.
- Silanikove, N. (1992). Effects of water scarcity and hot environment on appetite and digestion in ruminants: a review. *Livestock Production Science*, *30*(3), 175-194.
- Silanikove, N. (2000). Effects of heat stress on the welfare of extensively managed domestic ruminants. *Livestock production science*, 67(1-2), 1-18.
- Silim, A., Rekik, M.R., Roy, R.S, Salmon, H., Pastoret, P.P. (1990). Immunité chez le fœtus et le nouveau-né. In : Pastoret P.-P., Govaerts A., Bazin H. (Eds), Immunologie animale. Flammarion : Paris. 197-204.
- Skipor, J., MŁynarczuk, J., Szczepkowska, A., Lagaraine, C., Grochowalski, A., Guillaume, D., & Thiéry, J. C. (2012). Photoperiod modulates access of 2, 2', 4, 4', 5, 5'hexachlorobiphenyl (PCB153) to the brain and its effect on gonadotropin and thyroid hormones in adult ewes. *Ecotoxicology and environmental safety*, 78, 336-343.
- Smaali, S., and Boukazoula, F. (2019). The effect of body condition and weight of Ouled Djellal ewes on the growth of the lambs in an accelerated lambing farm. *Livestock Research for Rural Development. Volume 31*,
- Smith, T. H., &McNamara, J. P. (1990). Regulation of bovine adipose tissue metabolism during lactation. 6. Cellularity and hormone-sensitive lipase activity as affected by genetic merit and energy in take. *Journal of dairy science*, 73(3), 772-783.
- Solymosi, N., Torma, C., Kern, A., Maróti-Agóts, Á., Barcza, Z., Könyves, L., & Reiczigel, J. (2010). Changing climate in Hungary and trends in the annual number of heat stress days. *International journal of biometeorology*, 54(4), 423-431.
- Staley, T. E., & Bush, L. J. (1985). Receptor mechanisms of the neonatal intestine and their relationship to immunoglobulin absorption and disease. *Journal of dairy science*, 68(1), 184-205.
- Stephan, W., Dichtelmüller, H., & Lissner, R. (1990). Antibodies from colostrum in oral immunotherapy. *Journal of Clinical Chemistry and Clinical Biochemistry*, 28(1), 19-23.
- Stadnik, L., Atasever, S., & Ducháček, J. (2018). Effects of body condition score and daily milk yield on reproduction traits of Czech Fleckvieh cows. *Animal Reproduction* (AR), 14(Supplement 1), 1264-1269.
- Suriyasathaporn, W., Nielen, M., Dieleman, S. J., Brand, A., Noordhuizen-Stassen, E. N., & Schukken, Y. H. (1998). A Cox proportional-hazards model with time-dependent covariates to evaluate the relationship between body-condition score and the risks of first insemination and pregnancy in a high-producing dairy herd. *Preventive veterinary medicine*, 37(1-4), 159-172.
- Swanson, T. J., Hammer, C. J., Luther, J. S., Carlson, D. B., Taylor, J. B., Redmer, D. A., . & Vonnahme, K. A. (2008). Effects of gestational plane of nutrition and selenium

supplementation on mammary development and colostrum quality in pregnant ewe lambs. *Journal of Animal Science*, 86(9), 2415-2423.

- Szyndler-Nędza, M., Mucha, A., & Tyra, M. (2020). The effect of colostrum lactose content on growth performance of piglets from Polish Large White and Polish Landrace sows. *Livestock Science*, 103997.
- Tabatabaei, S., Nikbakht, G., Vatankhah, M., Sharifi, H., & Alidadi, N. (2013). Variation in colostral immunoglobulin G concentration in fat tailed sheep and evaluation of methods for estimation of colostral immunoglobulin content. *Acta Veterinaria Brno*, 82(3), 271-275.
- Taherti, M., & Kaidi, R. (2016). Variations de l'état corporel d'ovins et systèmes d'élevage dans la région de Chlef, Algérie. *Revue d'élevage et de médecine vétérinaire des pays* tropicaux, 69(3), 105-109.
- Theriez, C., Desvignes, A., & Thimonier, S. (1971). Amélioration de la prolificité chez les ovins. *Bull. Tech. Inf. Minn*, 157, 1-7.
- Theriez, M. (1991). Conséquences de l'augmentation de la prolificité sur l'élevage des agneaux et sur la production de viande. INRA Productions Animales, Paris: *INRA*, *4* (2), 161-168.
- Thomas, V. M., McInerney, M. J., & Kott, R. W. (1988). Influence of body condition and lasalocid during late gestation on blood metabolites, lamb birth weight and colostrum composition and production in Finn-cross ewes. *Journal of animal science*, 66(3), 783-791.
- Torres-Rovira, L., Pesantez-Pacheco, J. L., Hernandez, F., Elvira-Partida, L., Perez-Solana, M. L., Gonzalez-Martin, J. V., ... & Astiz, S. (2017). Identification of factors affecting colostrum quality of dairy Lacaune ewes assessed with the Brix refractometer. *Journal* of Dairy Research, 84(4), 440-443.
- Tsigos, C., Kyrou, I., Kassi, E., & Chrousos, G. P. (2016). Stress, endocrine physiology and pathophysiology. In *Endotext [Internet]*. MD Text. com, Inc.
- Tubiello, F., Salvatore, M., Rossi, S., & Ferrara, A. (2012). Analysis of global emissions, carbon intensity and efficiency of food production. *Energy Environment and Innovation*, *4*, 87-93.
- Tucker, H. A. (1981). Physiological control of mammary growth, lactogenesis, and lactation. *Journal of Dairy Science*, 64(6), 1403-1421.
- Turini, L., Conte, G., Bonelli, F., Sgorbini, M., Madrigali, A., & Mele, M. (2020). The relationship between colostrum quality, passive transfer of immunity and birth and weaning weight in neonatal calves. *Livestock Science*, 104033.
- Tyler, J. W., Cullor, J. S., Thurmond, M. C., Douglas, V. L., & Parker, K. M. (1990). Immunologic factors related to survival and performance in neonatal swine. *American journal of veterinary research*, *51*(9), 1400-1406.

- Uruakpa, F. O., Ismond, M. A. H., & Akobundu, E. N. T. (2002). Colostrum and its benefits: a review. *Nutrition research*, 22(6), 755-767.
- Vasconcelos, J. L. M., Silcox, R. W., Lacerda, J. A., Pursley, J. R., & Wiltbank, M. C. (1997). Pregnancy rate, pregnancy loss, and response to head stress after AI at 2 different times from ovulation in dairy cows. *Biology of Reproduction*, 230-230.
- Vatankhah, M., Talebi, M. A., & Zamani, F. (2012). Relationship between ewe body condition score (BCS) at mating and reproductive and productive traits in Lori-Bakhtiari sheep. *Small Ruminant Research*, 106(2-3), 105-109.
- Veissier, I., Sarignac, C., & Capdeville, J. (1999). Les méthodes d'appréciation du bien-être des animaux d'élevage. *Productions animales*, *12*(2), 113-121.
- Vihan, V. S., & Rai, P. (1983). Metabiotic profiles at different physiological stages in sheep and goat. *Indian Journal of Veterinary Medicine*.
- Villette, Y., & Levieux, D. (1981). Effect of ewe age on colostral immunoglobulin transfer to the lamb (author's transl). . *Annals of veterinary research*, *12*(3), 227-231.
- Vonnahme, K. A., & Lemley, C. O. (2011). Programming the offspring through altered uteroplacental hemodynamics: how maternal environment impacts uterine and umbilical blood flow in cattle, sheep and pigs. *Reproduction, Fertility and Development*, 24(1), 97-104.
- Weaver, D. M., Tyler, J. W., VanMetre, D. C., Hostetler, D. E., & Barrington, G. M. (2000). Passive transfer of colostral immunoglobulins in calves. *Journal of veterinary internal medicine*, 14(6), 569-577.
- Webb, E.C., Van Nieerk, W.A., Lee, K., and Maris, W.J. (2010). Reproductive performance of semintensive lykept. Dohne. Merino ewes fed with different protein supplements. *South African Journal of Animal Science*, 40 (5), 451-454.
- West, J. W. (2003). Effects of heat-stress on production in dairy cattle. *Journal of dairy science*, 86(6), 2131-2144.
- Widiyono, I., Sarmin, S., & Yanuartono, Y. (2020). Influence of body condition score on the metabolic and reproductive status of adult female Kacang goats. *Journal of Applied Animal Research*, 48(1), 201-206.
- Wolfenson, D., Thatcher, W. W., Badinga, L., Savi0, J. D., Meidan, R., Lew, B. J., ... & Berman, A. (1995). Effect of heat stress on follicular development during the estrous cycle in lactating dairy cattle. *Biology of Reproduction*, 52(5), 1106-1113.
- Xavier M and Anthony J. 2014. Comportement, conduite et bien-être animal. Edition Quae, CTA, Presse agronomique de Gembloux (France), pp52-60.
- Xu, R. J., Sangild, P. T., Zhang, Y. Q., & Zhang, S. H. (2002). Bioactive compounds in porcine colostrum and milk and their effects on intestinal development in neonatal pigs. *Biology of growing animals*, 1, 169-192.

- Yabrir, B., Laoun, A., Chenouf, N. S., & Mati, A. (2015). Caractéristiques des élevages ovins de la steppe centrale de l'Algérie en relation avec l'aridité du milieu : cas de la wilaya de Djelfa. *Livestock Research for Rural Development*, 27, 10.
- Zanker, I. A., Hammon, H. M., & Blum, J. W. (2001). Activities of γ-Glutamyltransferase, Alkaline Phosphatase and Aspartate-Aminotransferase in Colostrum, Milk and Blood Plasma of Calves Fed First Colostrum at 0–2, 6–7, 12–13 and 24–25 h after Birth. *Journal of Veterinary Medicine Series A*, 48(3), 179-185.
- Zarei, S., Ghorbani, G. R., Khorvash, M., Martin, O. B., Mahdavi, A. H., & Riasi, A. (2017). The impact of season, parity, and volume of colostrum on holstein dairy cows colostrum composition. *Agricultural Sciences*, 8, 572-581.
- Zarkawi, M., & Al-Daker, M. B. (2018). Productive and reproductive parameters in high and low growing Syrian Awassilambs. *Acta Scientiarum. Animal Sciences*, 40.
- Zhang, R., Zhao, Z., Zhao, Y., Kacskovics, I., Eijk, M. V. D., Groot, N. D., ... & Hammarström, L. (2009). Association of FcRn heavy chain encoding gene (FCGRT) polymorphisms with IgG content in bovine colostrum. *Animal biotechnology*, 20(4), 242-246.
- Zhao, X., Lacasse, P. (2008). Mammary tissue damage during bovine mastitis: causes and control. *Journal of animal science*, 86, 57-65.
- Zidane, A., Niar, A., & Ababou, A. (2015). Effect of some factors on lamb's growth performances of the Algerian Ouled Djellal breed. *Livestock Res Rural Develop*, 27(7).
- Zoubeidi, M., Boutonnet, J. P., & Chehat, F. (2016). Volatilité des marges des acteurs de la filière ovine en Algérie. Une étude des transactions dans la wilaya de Tiaret. In *Options Méditerranéennes. Series A: Mediterranean Seminars*.
- Zoukekang, E.D. (2007). Etat corporel de la brebis : relations avec les performances de reproduction et applications pratiques dans un système préalpinpastoral. Mémoire. Master Sciences et Technologies. (Montpellier). P 140.
- Zwierzchowski, G., Miciński, J., Wójcik, R., & Nowakowski, J. (2020). Colostrumsupplemented transition milk positively affects serum biochemical parameters, humoral immunity indicators and the growth performance of calves. *Livestock Science*, 234, 103976.





ISSN: 0929-1016 (Print) 1744-4179 (Online) Journal homepage: https://www.tandfonline.com/loi/nbrr20

Enzymatic quality of colostrum in Ouled Djellal ewes, Algeria

F. Belkasmi, T. Madani, C. Mouffok & L. Semara

To cite this article: F. Belkasmi, T. Madani, C. Mouffok & L. Semara (2019): Enzymatic quality of colostrum in Ouled Djellal ewes, Algeria, Biological Rhythm Research, DOI: 10.1080/09291016.2019.1621061

To link to this article: <u>https://doi.org/10.1080/09291016.2019.1621061</u>



Published online: 03 Jun 2019.



🖉 Submit your article to this journal 🗹



View Crossmark data 🗹

ARTICLE



Check for updates

Enzymatic quality of colostrum in Ouled Djellal ewes, Algeria

F. Belkasmi^a, T. Madani^b, C. Mouffok^b and L. Semara^b

^aDepartment of Agriculture Sciences, University of Mohamed El Bachir El Ibrahimi, Bordj Bou Arreridj, Algeria; ^bDepartment of Agriculture and Livestock Sciences, University Setif 1, Sétif, Algeria

ABSTRACT

Level of colostrums' enzymatic activity is a reliable indicator of ingestion and passive immunity and, thus, the viability of newborns. Our study evaluated the colostrums immunoglobulin-G (IgG) and enzymatic levels during the first 24 h after lambing in ewes and determined the effect of fixed factors on enzymatic quality. Colostrums were milked from 134 Ouled Djellal ewes aged from 1 to 8 years in a commercial farm of Algerian semiarid region. Samples were taken at 3, 6, 9, 12 and 24 h after lambing and alkaline phosphatase (ALP), y-glutamyl transferase (GGT) and lactate dehydrogenase (LDH) levels were determined in colostrums using the spectrophometric analysis (Spin react). The IgG quality of each sample was measured using a digital brix refractometer (PAL colostrum-58%). Results showed significant differences related to milking period, lambing season and animal. Period of milking had significant effect on ALP (p < 0.01) and GGT (p < 0.05) activities, respectively. The highest enzymatic activity in ewe colostrums was observed in spring, in both lean and fat ewes. Enzymatic activity decreased with age until 5 years old and increased thereafter. GGT and LDH activities can thus be used alongside IgG in the determination of colostrums immunological quality, but ALP cannot.

ARTICLE HISTORY

Received 13 May 2019

KEYWORDS

Colostrum; ewe; enzymatic activities; immunoglobulin-G

1. Introduction

Quality of colostrums is crucial for the profitability of livestock farms as it affects the viability of newborns. In this context, most researchers focus on immunological quality using immunoglobulin assays (e.g. Conneely et al. 2013; Ahmadi et al. 2016; Torres-Rovira et al. 2017; Zarei et al. 2017) since it is the main marker of passive immunity. Others choose enzymatic quality (Drikic et al. 2018), which can also be used as a sensitive, easy and inexpensive test for evaluating colostrums quality (Lombardi et al. 2001), mainly γ -glutamyl transferase (GGT), which contributes to colostrums ingestion (Braun et al. 1984) and has been identified as the first marker of colostrums quality in ewes (Zarrilli et al. 2003a) and in cows (Parich et al., 1997; Topal et al. 2018). On the other hand, according to (Zarrili et al., 2003a; Maden et al. 2004, alkaline phosphatase (ALP) and lactate dehydrogenase (LDH) cannot detect passive immunity, as it cannot predict the transfer status of passive immunity, even though ALP is an essential enzyme in clinical chemistry regarding its activity in various tissues and biological fluids

2 🔄 F. BELKASMI ET AL.

(Bjelakovic et al. 2009). Relationships between GGT and ALP with immunoglobulin-G (IgG) have already been extensively studied but so far LDH has never been observed as an indicator of passive immunity.

The objectives of this study were to investigate enzymes activity level in colostrums of Ouled Djellal ewe, evaluate the degree of association between enzymes and IgG, and assess the effect of several factors on the variability of enzymes activities.

2. Material and methods

2.1. Animal material

The experiment was conducted on a commercial farm in the semi-arid region of Algeria located at longitude 5.117°, latitude of 36.033° and at an altitude of 918 m above sea level. It involved 134 ewes aged from 1 to 8 years. Body condition score (BCS) was measured on the scale of Russel et al. (1969) during two lambing seasons (Table 1).

2.2. Experimental design

Colostrum was milked from 134 ewes at 3, 6, 9, 12 and 24 h after lambing. The flock receive similar feeding regimen grazing on cereals in addition to a supplement in sheepfold made of straw, hay and crushed barley (Steaming).

2.3. Biochemical analysis

Following (Zarrili et al., 2003a) protocol, the colostrums was centrifuged twice to extract serum. The colostrums was first centrifuged at 4000 \times g for 15 min at 4°C in a refrigerated centrifuge to remove fat and sediment, and the supernatant was then centrifuged at 20,000 \times g for 30 min. The final serum samples were stored at – 20°C pending analysis.

ALP, GGT and LDH were measured at 37°C using the commercial reagents Spinreact kit. The IgG quality of each colostrums sample was measured using a digital brix refractometer (PAL colostrums – 58%).

2.4. Statistical analysis

The SPSS (Statistical Package for Social Sciences) version 23 was used for statistical analysis. All data are expressed as mean \pm standard error (SE). As the results of the Kolmogorov–Smirnov test for normality showed that the enzymatic activities did not

Table 1. Distribution	i oi experimentai ne	JCK3 according to	likeu lactors.
	Modality	Number	Percentage (%)
Age range	Yearling	10	12.2
	Young ewe	33	40.2
	Adult ewe	39	47.6
BCS	≤ 2	46	38.7
	>2-3.25<	41	34.5
	≥3.5	32	26.9
Lambing season	Spring	33	24.6
	Autumn	101	75.4

Table 1. Distribution of experimental flocks according to fixed factors.

follow a normal distribution, the non-parametric test of *Kruskal-Wallis* was performed to evaluate the variability of enzymatic activities among all fixed factors. The correlation between enzyme activities and IgG was determined by the correlation coefficient measured by the Spearman non-parametric correlation test.

3. Results

3.1. Enzymatic activities

Means and standard deviations of ALP, GGT and LDH activities in ewe's colostrums are shown in Figure 1. Comparing the three enzymes activities mean rates with each other, it can be observed that the most important activity was noticed in GGT (7821.15 IU/I) and the lowest values were observed in both ALP (655.97) and LDH (589.28) activities.

3.2. Factors affecting enzymatic activities

Many factors can affect the enzymatic activities in ewes' colostrums. Time of milking was the most determinant factor according to (Ahmadi et al. 2016) who noticed a decrease in enzymatic quality with time. Period of milking had significant effect on ALP (p < 0.01) and GGT (p < 0.05) activities, respectively. Indeed, different profiles of enzymatic activities of ALP, GGT and LDH related to the time of milking were observed (Figure 2). The profiles of enzymatic activities, according to milking period, were performed by season. Differences between enzymatic profiles were observed in time and amplitude of peaks.

Maximum level of ALP was observed in spring. It is noticed 3 h later and twice as important as its level in autumn and then decreased steadily with time. In spring, a significant regular decrease was observed in GGT activity from the first milking, although

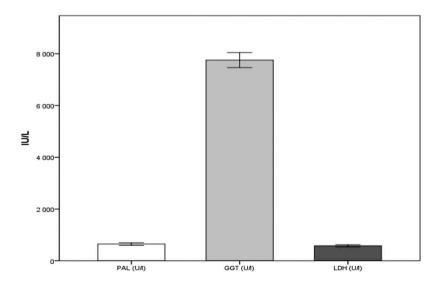


Figure 1. Enzyme activities of Alkaline Phosphatase (ALP), γ -Glutamyl Transferase (GGT) and Lactate Dehydrogenase (LDH) expressed as IU in ewes colostrums in the 24 h after lambing; results are presented as mean \pm SE.

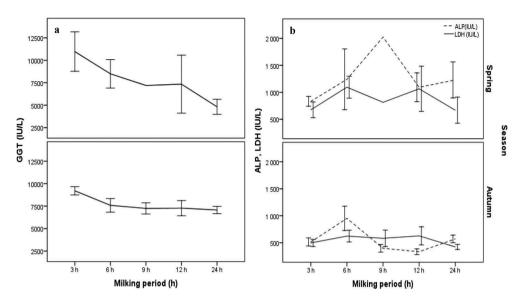


Figure 2. Evolution of enzymatic activities of γ -Glutamyl Transferase (GGT, A) and both Lactate Dehydrogenase (LDH, B) and Alkaline Phosphatase (ALP, B) in the colostrum of 134 ewes in different milking periods and per season (spring and autumn periods); results are presented as mean \pm SE.

we observed a high variability between ewes. While in autumn, we noticed more stability of GGT (close to 7500 IU) and LDH (close to 500 IU) during all the milking period when compared to spring activity. (Aydogdu and Guzelbektes., 2018) reported that decrease will be related to the increase of serum GGT activity observed in newborn serum.

Effects of Age, BCS, season and interactions on enzymatic activities were studied (Table 2).

Age, season, BCS, age-BCS and season-BCS interactions had significant effects on enzymatic activities. Our results revealed a significant (p < 0.05) decreasing tendency of ALP with age and when ewes gain weight. LDH and GGT showed contrasting trend; their highest levels were observed in yearlings and adults, and for lean ewes (p < 0.05). Highest levels of LDH (p < 0.05) and GGT were observed in spring.

3.3. Correlation between enzymes activities and IgG

Correlation test showed that IgG was significantly (p < 0.01) correlated with GGT and LDH; IgG was also correlated to GGT for lean ewes (0.58) and LDH for lean (0.42) and fat ewes (0.37); IgG was correlated to GGT in spring season and LDH for during the two seasons; milking period was significantly correlated only to LDH (Table 3).

4. Discussion

Our study reported, for the first time, significant correlation between LDH and passive immunity, and provided reference values of ALP, GGT and LDH activities in Ouled Djellal ewes' colostrum; our results also revealed factors affecting enzymatic variability.

		ALP (U/I) Mean(ES)	GGT (U/I) Mean(ES)	LDH (U/I) Mean(ES)
Season				
Spring		1020.42 (142.62)	8092.50 (835.45)	776.08 (97.24)
Autumn		522.38 (44.27)	7682.19 (271.12)	520.38 (43.88)
р		***	ns	*
Age				
Yearling		814.39 (167.12)	8110.19 (985.78)	725.37 (124.14)
Young ewe		690.03 (124.48)	7441.63 (676.90)	482.29 (49.38)
Adult ewe		697.66 (87.56)	8187.46 (503.15)	682.51 (85.39)
P		*	ns	ns
BCS				677.56 (76.33)
≤ 2		864.97 (114.91)	8330.98 (597.06)	
[2-3.25]		558.42 (76.71)	6597.36 (441.69)	479.06 (79.43)
≥ 3.5		428.17 (45.00)	8304.13 (438.55)	573.38 (81.33) *
Р		*	*	*
Age * BCS				
Yearling	≤ 2	1314.06 (667.03)	7584.58 (2455.18)	993.22 (661.53)
	[2–3.25]	810.98 (513.39)	7192.36 (5964.11)	649.23 (331.94)
_	≥3.5	297.00	8732.22	290.70
P	. 2		ns	ns
Young	≤ 2 2.251	1051.56 (1061.82)	8795.75 (5341.42)	580.28 (352.48)
ewe	3.25]	530.57 (359.20)	5792.65 (2574.54)	382.75 (194.92)
Р	≥ 3.5	454.58 (349.48)	7608.33 (2749.94)	401.17 (266.61)
P Adult	< 2	ns	ns	ns
	≤ 2 2 251	870.27 (670.12)	8131.67 (4445.68)	877.91 (658.37)
ewe	3.25]	618.40 (691.63)	6474.28 (2576.11)	407.67 (393.20)
Р	–≥3.5	396.92 (142.73) *	10.104.95 (1362.59) **	851.11 (753.78) **
r Season * BCS		-		
Spring	< 2	1174.53 (219.54)	8385.87 (1210.28)	949.36 (152.45)
spring	≤ 2 3.25]–	1009.14 (209.08)	6872.01 (2528.25)	609.50 (125.04)
	≥3.5	1009.14 (209.08)	0872.01 (2328.23)	009.30 (123.04)
Р	≥3.3	ns	_ ns	_ ns
Autumn	≤ 2	658.59 (110.17)	8292.36 (580.88)	486.29 (49.51)
Autumn	≤ 2 3.25]	495.82 (77.76)	6559.21 (390.03)	460.95 (88.81)
	-≥ 3.5	495.82 (77.70) 428.17 (45.00)	8304.13 (438.55)	573.38 (81.33)
	-≥ J.J	420.17 (43.00)	(10,10,10)	373.30 (01.33)

Table 2. Variation of enzymatic activities (Alkaline Phosphatase (ALP), γ-Glutamyl Transferase (GGT) and Lactate Dehydrogenase (LDH)) in Ouled Djellal ewes' colostrums.

ns: not significant * Significant at 5%. ** Significant at 1%.

The proportions founded confirm (Zarrili et al., 2003a) findings. Similar results were also found in cows (Lombardi et al. 2001; Krsmanović et al. 2016; Aydogdu and Guzelbektes., 2018) and goats (Zarrili et al., 2003b). The enzymatic activities obtained in Ouled Djellal ewes were moderate when compared to findings of (Zarrili et al., 2003a) in ewes from Puglia region, Italy, and (Maden et al. 2004) in Akkaraman sheep in Turkey; the difference may be related to breed characteristics, diet and feeding plan (Ahamdi et al., 2016), or environmental conditions (Yang et al. 2014) .

Few researches had studied the trend of colostrum quality in time. (Oyeniyi and Hunter 1978) observed a significant constant decrease at p < 0.01 of dry matter, ash, total protein between the first, the second (12 h postpartum) and the third (24 h postpartum) milking. (Morin et al. 2010) had also reported a decrease in colostral IgG concentration of 3.7% per hour post-calving. These results could be extrapolated to the enzymatic quality since a strong relationship has been reported in the literature between protein, albumin, IgG and enzymes (Parish et al. 1997; Lombardi et al. 2001; Zarrili et al., 2003a; Alves et al. 2015).

6 👄 F. BELKASMI ET AL.

Factor	Level	n	PAL (U/I)	GGT (U/I)	LDH (U/I)
Age	Yearling	10	-0.176	0.479	0.139
-	Young ewe	33	0.247	0.171	0.213
	Adult ewe	39	0.030	0.146	0.267
BCS	≤2	46	0.339*	0.581**	0.425**
	[2-3.5]	41	0.036	0.127	0.103
	≥3.5	32	0.202	-0.285	0.371*
Season	Spring	33	0.190	0.630**	0.394*
	Autumn	101	0.164	0.039	0.235*
Milking period	3 h	29	-0.082	0.326	-0.022
•	6 h	15	-0.463	-0.049	0.022
	9 h	14	0.209	0.020	0.216
	12 h	22	0.406	0.279	0.548**
	24 h	29	0.438*	0.233	0.480**
All data		134	0.153	0.227**	0.262**

Table 3. Correlation matrix	between colostrums en:	zymes and total	immunoglobulin-G (IgG).

Correlation signification: * Significant at 5%. ** Significant at 1%.

The correlation coefficient was measured by the non-parametric correlation of Spearman.

An inverse relationship was reported by (Conneely et al. 2013) between milking period and cows' colostrum weight, who explained that by a dilution effect. There are a few research examining the evolution of enzymatic quality of ewes' colostrums, which can be an area that needs further investigations.

The highest enzymatic activity was observed in spring; (Yang et al. 2014) found that the enzymatic activity increases with temperatures, and may also be related to diet characteristics.

Age does not affect the activity of the GGT and LDH as reported by (Alves et al. 2015). However, we observed a significant superiority (p < 0.05) of enzymatic activity in yearling for ALP. GGT and LDH showed lower enzyme activity in young ewes compared to yearlings and older ewes. Skripkin et al. (2018) confirm our results indicating that, with age, ALP serum concentrations decreased differently when compared to GGT and LDH trends. However, contrasting results were observed in cows by Aydogdu and Guzelbektes (2018) reporting that colostrums GGT activity in primiparous was higher than in multiparous.

BCS significantly affects enzymatic activities (p < 0.05) with similar trends to those related to age. Our results confirm Al-Sabbagh (2009) findings, reporting that ewes with moderate BCS (scored 2.5–3.5) produced more colostrums than both fat (>3.5) and lean ewes (<2.5) and explain low concentration of enzymatic activity by dilution; whereas, (Chapel et al. 2017) found that enzymatic activities increased in postpartum period and that the highest activities were observed in cows with BCS > 3.75 than cows with BCS from 3.25 to 3.75.

The interaction of age and BCS significantly impacted enzymes activities in similar way as individually. The interaction influenced ALP activity (p < 0.05) in yearlings and adults ewes and affected (p < 0.01) GGT and LDH only in adults. ALP decreased proportionally with age and BCS; this result was consistent with Yang et al. (2014) findings only for ALP activity; in cattle, they observed an increase in ALP activity with age. For GGT and LDH, the highest enzymatic activities (8330.98 and 8304.13 for GGT; 677.56 and 573.38 for LDH) were observed, respectively, in lean and fat ewes. Age–BCS interaction was studied in ewes by Alves et al. (2015) stating that age/parity had affected significantly colostrum production with BCS scored <2.75 and had no affect with BCS scored \geq 2.75.

Roche et al. (2009) noticed similar findings for cow and related it to the interferences of growth and other physiological needs in yearlings; in contrast our findings, this may be due to limited by the number of yearlings.

Season–BCS interaction had an effect (p < 0.05) on GGT and LDH activities only in autumn; the highest activity was reported for lean and fat sheep. In spring, no effect of season–BCS interaction had been detected. We can conclude that BCS effect is more noticed in limited feed conditions as in autumn season.

Enzymatic activities of LDH and GGT were correlated with IgG levels in the Ouled Djellal ewes' colostrums at p < 0.01, while no correlation with ALP was observed.

GGT activity is an early indicator of failure of passive transfer; this result are consistent with those of (Braun et al. 1984; Lombardi et al. 2001; Zarrili et al., 2003a; Maden et al. 2004; Bender and Bostedt 2009; Pekcan et al. 2013; Topal et al. 2018; Aydogdu and Guzelbektes 2018).

With regard to LDH, (Lombardi et al. 2001; Samarütel et al., 2016) did not detect any correlation between IgG and the activity of LDH in cows' colostrums; similar results were observed in ewes by (Zarrili et al 2003a). However, LDH and IgG correlation can be explained by (Chagunda et al.'s 2006) results, who considered that LDH activity is an indicator of the cows' udder health, and (Lehmann et al. 2013) who postulated that LDH activity was a suitable marker for the presence of IgG in milk. More recent publications (Hernandez-Castellano et al. 2017) founded positive correlation between LDH and IgG in milk of cows with mastitis.

Correlation between IgG and GGT was observed in spring in lean ewes, whereas correlation between IgG and LDH was observed in lean and fat ewes, in the two seasons and after 12 h of milking. In literature, correlation between GGT, LDH and IgG is not yet clear; for GGT activity, it was hypothesized that it is related to protein synthesis (Lombardi et al. 2001). This could explain its high activity in the udder, where large amounts of proteins are synthesized. Our results indicate that LDH and GGT can constitute suitable parameters to evaluate passive transfer state of immunity and could also be informative of passive transfer state in ewes, but further investigations are needed to confirm our findings.

5. Conclusion

Our findings reveal significant correlation between LDH and IgG, but needs more investigations to confirm its potential use as an indicator of passive immunity of lambs.

Our study also gives estimation of enzymatic quality (ALP, GGT and LDH) and variables affecting Ouled Djellal ewes' colostrums enzymes levels. We demonstrate that animal, season of lambing and time of milking had a significant effect on colostrums enzymatic-level variability; the highest enzymatic activities were observed in spring, in lean and fat ewes, and in yearling and adult ewes. Those results can help improve management and genetic selection to decrease lambs' neonatal mortalities. Most studies of enzymatic activities in ewes' colostrums have been carried out in humid areas, which probably can make our results a reference in semi arid regions.

Disclosure statement

No potential conflict of interest was reported by the authors.

8 🕞 F. BELKASMI ET AL.

References

- Ahmadi M, Boldura O, Milovanov C, Dronca D, Mircu C, Hutu I, Popescu S, Pădeanu I, Tulcan C. 2016. Colostrum from different animal species-A product for health status enhancement. Bull UASVM Anim Sci Biotechnol. 73(1):1–7.
- Al-Sabbagh T. 2009. Colostral immunoglobulin as affected by nutritional status in border Licester Merino ewes deliver at Kuwait. Global Vet. 3:281–285.
- Alves C, Alves NG, Ascari IJ, Junqueira FB, Coutinho AS, Lima RR, Pérez JRO, De Paula SO, Furusho-Garcia IF, Abreu LR. 2015. Colostrum composition of Santa Inês sheep and passive transfer of immunity to lambs. J Dairy Sci. 98:1–11.
- Aydogdu U, Guzelbektes H. 2018. Effect of colostrum composition on passive calf immunity in primiparous and multiparous dairy cows. Vet Med. 63(01):1–11.
- Bender P, Bostedt H. 2009. Determination of IgG and IgM levels in sera of newborn calves until the 10th day of life by ELISA and description of their correlation to total plasma protein concentration and GGT activity. Dtsch Tierarztl Wochenschr. 2:44–52.
- Bjelakovic L, Kocic G, Cvetkovic T, Stojanovic D, Najman S, Pop-Trajkovic Z, Jonovic M, Bjelakovic B. 2009. Alkaline phosphatase activity in human milk during the first month of lactation. Acta Fac Med. 26(01):43–47.
- Braun JP, Tainturier D, Bézille P, Raviart I, Rico AG. 1984. Transfer of Gamma-Glutamyltransferase from mother colostrum to newborn goat and foal. Enzymes. 31:193–196.
- Chagunda MGG, Larsen T, Bjerring M, Ingvartsen KL. 2006. I-Lactate dehydrogenase and N-acetyl- β -d-glucosaminidase activities in bovine milk as indicators of non-specific mastitis. J Dairy Res. 73:431–440.
- Chapel JM, Muiño R, Pereira V, Castillo C, Hernández J, Benedito JL. 2017. Relationship of BCS prepartum with reproductive performance and lipomobilization in holstein dairy cows. Pak Vet J. 37(2):215–219.
- Conneely M, Berry DP, Sayers R, Murphy JP, Lorenz I, Doherty ML, Kennedy E. 2013. Factors associated with the concentration of immunoglobulin G in the colostrum of dairy cows. Animal. 7(11):1824–1832.
- Drikic M, Windeyer C, Olsen S, Fu Y, Doepel L, De Buck J. 2018. Determining the IgG concentrations in bovine colostrum and calf sera with a novel enzymatic assay. J Anim Sci Biotechnol. 9:69.
- Hernandez-Castellano LE, Wall SK, Stephan R, Stephan R, Corti S, Bruckmaier RM. 2017. Milk somatic cell count, lactate dehydrogenase activity, and immunoglobulin G concentration associated with mastitis caused by different pathogens: A field study. Sat | Asmv. 5:283–290.
- Krsmanović M, Đoković R, Cincović M, Ostojić-Andrić D, Bojkovski J. 2016. Determination of the activity of specific enzymes of blood in the peripartum period and during the full lactations. Biotechnol Anim Husb. 32(1):9–14.
- Lehmann M, Wellnitz O, Bruckmaier RM. 2013. Concomitant lipopolysaccharide-induced transfer of blood-derived components including immunoglobulins into milk. J Dairy Sci. 96:889–896.
- Lombardi P, Avallone L, Pagnini U, Angelo D, Bogin E. 2001. Evaluation of buffalo colostrum quality by estimation of enzyme activity levels. J Food Prot. 64(8):1265–1267.
- Maden M, Birdane FM, Altunok V, Dere S. 2004. Serum and colostrum/milk alkaline phosphatase activities in the determination of passive transfer status in healthy lambs. Rev Med Vet. 155 (11):565–569.
- Morin DE, Nelson SV, Reid ED, Nagy DW, Dahl GE, Constable PD. 2010. Effect of colostral volume, interval between calving and first milking, and photoperiod on colostral IgG concentration in dairy cows. JAVMA-J Am Vet Med A. 237:420–428.
- Oyeniyi OO, Hunter AG. 1978. Colostral constituents including immunoglobulins in the first three milkings postpartum. J Dairy Sci. 61:44–48.
- Parish SM, Tyler JW, Besser TE, Gay CC, Krytenberg D. 1997. Prediction of serum IgGI concentration in Holstein calves using serum gamma glutamyltransferase activity. J Vet Intern Med. 11 (6):344–347.
- Pekcan M, Fidanci UR, Yuceer B, Ozbeyaz C. 2013. Estimation of passive immunity in newborn calves with routine clinical chemistry measurements. Vet Fak Derg. 60:85–88.

- Roche JR, Friggens NC, Kay JK, Fisher MW, Stafford KJ, Berry DP. 2009. Invited review: body condition score and its association with dairy cow productivity, health, and welfare. J Dairy Sci. 92:5769–5801.
- Russel AJF, Doney JM, Gunn RG. 1969. Subjective assessment of body fat in live sheep. J Agric Sci, Camb. 72:451–454.
- Samarütel J, Baumrucker CR, Grossosef JJ, Dechow CD. 2016. Quarter variation and correlations of colostrum albumin, immunoglobulin G1 and G2 in dairy cows. J Dairy Res. 83(2):209–218.
- Skripkin V, Kuzminova A, Tsymbal I, Kvochko A. 2018. The enzyme activity in serum of sheep in postnatal ontogenesis in the conditions of iodine deficiency. Int Bull Vet Med. 4:124–128.
- Topal O, Batmaz H, Mecitoğlu Z, Uzabaci E. 2018. Comparison of IgG and semiquantitative tests for evaluation of passive transfer immunity in calves. Turk J Vet Anim Sci. 42:302–309.
- Torres-Rovira L, Pesantez-Pacheco JL, Hernandez F, Elvira-Partida L, Perez-Solana M, Gonzalez-Martin G-BA, Astiz S. 2017. Identification of factors affecting colostrum quality of dairy Lacaune ewes assessed with the Brix refractometer. J Dairy Res. 84(4):440–443.
- Yang M, Yue X, Xu X, Yongxia W, Junrui W, Ri-Na W. 2014. Comparison of milk enzyme activity in different lactation periods. International Conference on Agricultural and Biosystem Engineering. IERI Procedia. 8:46–51.
- Zarei S, Ghorbani GR, Khorvash M, Martin O, Mahdavi AH, Riasi A. 2017. The impact of season, parity, and volume of colostrum on holstein dairy cows colostrum composition. Agr Sci. 8:572–581.
- Zarrilli E, Micera N, Lacarpia P, Lombardi P, Pero ME, Pelagalli A, d'Angelo D, Mattia M, Avallone L. 2003b. Evaluation of goat colostrum quality by determining of enzyme activity levels. Livest Sci. 83(2–3):317–332.
- Zarrilli E, Micera N, Lacarpia P, Lombardi P, Pero ME, Pelagalli A, D'Angelo D, Mattia M, Avallone L. 2003a. Evaluation of ewe colostrum quality by estimation of enzyme activity levels. Med Vet. 154(8–9):521–523.

ملخص:

يعتبر التكيف مع الظروف الغذائية الصعبة في المناطق شبه الجافة من الجزائر ذو أهمية خاصة لتحسين أداء القطعان وإنتاجية المزارع الحيوانية. الأهداف من دراستنا هي : أولاً فهم و تقييم التباين في أداء سلالة أغنام أولاد جلال ، ثم تحديد الأنماط العامة و نماذج للتباين في حالة جسم النعاج لفهم العلاقات بين الآليات الفسيولوجية لإدارة احتياطيات الجسم وأداء الحيوان. أجريت دراستنا في مزرعة "يحيى بن عيشوش" وضمت 696 نعجة و 737 حمل من سلالة أولاد جلال.أتاحت لنا نتائجنا تقدير أداء إنتاج الحيوانات وأظهرت أن حالة الجسم تؤثر بشكل كبير على الخصوبة و القابلية لللقاح النعاج ونمو الحملان مع تحديد قيم العتبة (2.75 عند التناسل و 2.5 عند الولادة) لتحسين القدرات. أظهرت نتائجنا أيضًا وجود صلة بين الوزن الحي النعاج و احتياطيات الجسم ، تجعل من الممكن التنبؤ بوزن الحملان عند الولادة التحسين القدرات. أظهرت نتائجنا أيضًا وجود صلة بين الوزن الحي النعاج و احتياطيات الجسم ، تجعل من الممكن التنبؤ بوزن الحملان عند الولادة. النماذج Sompertz و القابلية لللقاح النعاج و احتياطيات الجسم ، تجعل من الممكن التنبؤ بوزن الحملان عند الولادة المماذ الخرات. أظهرت نتائجنا أيضًا وجود صلة بين الوزن الحي النعاج و احتياطيات الجسم ، تجعل من الممكن التنبؤ بوزن الحملان عند الولادة . النماذ جلال الذي أظهرت نتائبنا أيضًا وجود صلة بين الوزن الحي النعاج و احتياطيات الجسم ، تجعل من الممكن التنبؤ بوزن الحملان عند الولادة . النماذ Sompertz و الذي أظهرت خطاب قطاع النمو لأغنام أولاد جلال يمكن تحسين بقاء الحملان من خلال استهلاك اللبأ سلالة أغنام أولاد جلال الذي أظهر خصائص جيدة. تتطلب تقوية قطاع الأغنام في الجزائر حلولاً نتكيف مع أنظمة الإنتاج لدينا والتي تتمثل في اختيار المرونة التي طور تها الحيوانات لمساعدتنا على إدارة سلوك التغذية بشكل أفضل من ناحية، وبالتالي تعزيز هذا القطاع من خلال الحيوان الأكثر كفاءة و التي تقدم أفضل أداء.

الكلمات المفتاحية: التكيف، أو لاد جلال، النعاج، الحملان، الأداء، التكاثر، النمو، اللبأ، احتياطات الجسم.

Résumé :

L'adaptation des ovins aux conditions d'alimentation difficiles dans les régions semi-arides de l'Algérie revêt un intérêt particulier pour l'amélioration des performances des troupeaux et de la productivité des exploitations d'élevage. L'objectif de notre étude est de comprendre et d'évaluer la variabilité des performances de production des ovins de race Oued Djellal, et déterminer les schémas généraux et les modèles de variation de l'état corporel des brebis. Notre étude a été réalisée dans une ferme commerciale 'Yehia Ben Aichouche' en zone semi aride et a porté sur 696 brebis et 737 agneaux de race Ouled Djellal. Nos résultats ont permis d'estimer les performances de production des animaux avec la détermination de valeurs seuils (2.75 au moment de la lutte et 2.5 au moment de la mise bas) pour de meilleures performances. Nos résultats ont montré une liaison entre le poids vif des mères et leurs états corporels, et qui permet de prédire le poids à la naissance des agneaux. Les modèles Gompertz et Logistique représentent mieux les courbes de croissance des agneaux Ouled Djellal. La viabilité des agneaux peuvent être améliorée par la consommation du colostrum qui a montré de bonnes qualités chez la race Ouled Djellal. Le renforcement de la filière ovine en Algérie nécessite des solutions adaptés à nos systèmes de production et qui consiste à sélectionner les brebis résilientes pour nous aider à mieux gérer la conduite alimentaire et renforcer le secteur par les animaux les plus efficients qui donnent de meilleurs performances.

Mots clés: Adaptation, Ouled Djellal, brebis, agneaux, performances, reproduction, croissance, colostrum, état corporel.

Abstract:

Adapting to the difficult feed conditions in semi-arid regions of Algeria has particular interest for improving animal performances and livestock breeding productivity. The objectives of our study are to understand and assess the variability production performances of Ouled Djellal sheep, then set up the general patterns and models of variation of ewes' body condition. Our study was carried out in a commercial farm 'Yehia Ben Aichouche' in the semi-arid region, and involved 696 ewes and 737 lambs of Ouled Djellal sheep breeds. Our results allowed us to estimate the animals' production performances with the determination of limit values (2.75 at breeding and 2.5 at lambing) for enhanced performances. Achieved results also allowed us to find an association between ewes' live weight and theirs body condition score, and makes possible to predict lambs' birth weight. Our results showed that Gompertz and Logistics models represented the best the growth curves of Ouled Djellal sheep breed. The strengthening of the sheep sector in Algeria requires adapted solutions to our production systems which consist in selecting the resilient ewes to better manage the feeding behavior and subsequently strengthen the sector by the most efficient animals that give the best performances.

Key words: Adaptation, Ouled Djellal, ewes, lambs, performance, reproduction, growth, colostrum, body condition.